UNITED STATES SECURITIES AND EXCHANGE COMMISSION

Washington, D.C. 20549

Form 10-K

-	Mark	One	(د

ANNUAL REPORT PURSUANT TO SECTION 13 OR 15(d) OF THE SECURITIES EXCHANGE ACT OF 1934 FOR THE FISCAL YEAR ENDED December 31, 2015

OR

□ TRANSITION REPORT PURSUANT TO SECTION 13 OR 15(d) OF THE SECURITIES EXCHANGE ACT OF 1934

FOR THE TRANSITION PERIOD FROM TO

Commission file number: 001-35733

Silvercrest Asset Management Group Inc.

(Exact name of registrant as specified in its charter)

Delaware (State or other jurisdiction of incorporation) 45-5146560 (I.R.S. Employer Identification No.)

1330 Avenue of the Americas, 38th Floor New York, New York 10019 (Address of principal executive offices and zip code) (212) 649-0600

(Registrant's telephone number, including area code)

Not Applicable

(Formed name, former address and former fiscal year, if changed since last report)

Securities registered pursuant to Section 12(b) of the Act:

Class A common stock, \$0.01 par value per share

(Title of each class)

The Nasdaq Global Market

(Name of each exchange in which registered)

Securities registered pursuant to Section 12(g) of the Act: None

Indicate by check mark if the reg	sistrant is a well-known seasoned issuer, as defined in Rule 405 of the Securities	Act. Yes □ No ⊠	
Indicate by check mark if the reg	sistrant is not required to file reports pursuant to Section 13 or 15(d) of the Act.	Yes □ No ⊠	
2	the registrant: (1) has filed all reports required to be filed by Section 13 or 15(d) a shorter period that the registrant was required to file such reports), and (2) has because the registrant was required to file such reports.	8	
2	the registrant has submitted electronically and posted on its corporate Web site, it Rule 405 of Regulation S-T (\S 232.405 of this chapter) during the preceding 12 such files). Yes \boxtimes No \square	1	rant
	sure of delinquent filers pursuant to Item 405 of Regulation S-K (\S 229.405 of that's knowledge, in definitive proxy or information statements incorporated by ref		е
2	the registrant is a large accelerated filer, an accelerated filer, a non-accelerated fi filer," "accelerated filer" and "smaller reporting company" in Rule 12b-2 of the l	, , ,	
Large accelerated filer		Accelerated filer	X
Non-accelerated filer	☐ (Do not check if a smaller reporting company)	Smaller reporting company	
Indicate by check mark whether	the registrant is a shell company (as defined in Rule 12b-2 of the Exchange Act).	Yes □ No ⊠	
CC C	the registrant's common equity held by non-affiliates of the registrant (assuming f	1 1 1	ctors

The aggregate market value of the registrant's common equity held by non-affiliates of the registrant (assuming for purposes of this computation only that the director and executive officers may be affiliates) at June 30, 2015, which was the last business day of the registrant's most recently completed second fiscal quarter was approximately \$95.2 million based on the closing price of \$14.06 for one share of common stock, as reported on The Nasdaq Global Market on June 30, 2015.

The number of outstanding shares of the registrant's Class A common stock, par value \$0.01 per share, and Class B common stock, par value \$0.01 per share, as of March 8, 2016 were 7,989,749 and 4,520,413, respectively.

DOCUMENTS INCORPORATED BY REFERENCE

Portions of the registrant's definitive Proxy Statement for its 2016 Annual Meeting of Stockholders are incorporated by reference into Part III of this Annual Report on Form 10-K where indicated. Such Definitive Proxy Statement will be filed with the Securities and Exchange Commission within 120 days after the end of the registrant's fiscal year ended December 31, 2015.

Part I		
Item 1.	Business	2
Item 1A.	Risk Factors	16
Item 1B.	Unresolved Staff Comments	35
Item 2.	Properties	35
Item 3.	Legal Proceedings	35
Part II		
Item 5.	Market for Registrant's Common Equity, Related Stockholder Matters and Issuer Purchases of Equity Securities	36
Item 6.	Selected Financial Data	39
Item 7.	Management's Discussion and Analysis of Financial Condition and Results of Operations	40
Item 7A.	Quantitative and Qualitative Disclosures About Market Risk	63
Item 8.	<u>Financial Statements and Supplementary Data</u>	63
Item 9A.	Controls and Procedures	63
Part III		
Item 10.	Directors, Executive Officers and Corporate Governance	63
Item 11.	Executive Compensation	63
Item 12.	Security Ownership of Certain Beneficial Owners and Management and Related Stockholder Matters	64
Item 13.	Certain Relationships and Related Transactions, and Director Independence	64
Item 14.	Principal Accounting Fees and Services	64
Part IV		
Item 15.	Exhibits, Financial Statement Schedules	65

Except where the context requires otherwise and as otherwise set forth herein, in this report, references to the "Company", "we", "us" or "our" refer to Silvercrest Asset Management Group Inc. ("Silvercrest") and its consolidated subsidiaries, including Silvercrest L.P. ("Silvercrest L.P." or "SLP"). SLP's limited partners are referred to in this report as "principals". On June 26, 2013, Silvercrest completed its corporate reorganization, and on July 2, 2013, Silvercrest closed its initial public offering. Prior to that date, Silvercrest was a private company. The reorganization and initial public offering are described in the notes to our Consolidated Financial Statements included in Part IV of this Form 10-K.

Forward-Looking Statements

This report contains, and from time to time our management may make, forward-looking statements within the meaning of the safe harbor provisions of the U.S. Private Securities Litigation Reform Act of 1995. In some cases, you can identify these statements by forward-looking words such as "may", "might", "will", "should", "expects", "intends", "plans", "anticipates", "estimates", "predicts", "potential" or "continue", the negative of these terms and other comparable terminology. These forward-looking statements, which are subject to risks, uncertainties and assumptions, may include projections of our future financial performance, future expenses, anticipated growth strategies, descriptions of new business initiatives and anticipated trends in our business or financial results. These statements are only predictions based on our current expectations and projections about future events. Important factors that could cause actual results, level of activity, performance or achievements to differ materially from those indicated by such forward-looking statements include but are not limited to: incurrence of net losses, fluctuations in quarterly and annual results, adverse economic or market conditions, our expectations with respect to future levels of assets under management, inflows and outflows of assets under management, our ability to retain clients from whom we derive a substantial portion of our assets under management, our ability to maintain our fee structure, our particular choices with regard to investment strategies employed, our ability to hire and retain qualified investment professionals, the cost of complying with current and future regulation, coupled with the cost of defending ourselves from related investigations or litigation, failure of our operational safeguards against breaches in data security, privacy, conflicts of interest or employee misconduct, our expected tax rate, and our expectations with respect to deferred tax assets, adverse economic or market conditions, adverse effects of management focusing on implementation of a growth strategy, failure to develop and maintain the Silvercrest brand and other factors disclosed under "Risk Factors" in this annual report on Form 10-K. We undertake no obligation to publicly update or review any forward-looking statement, whether as a result of new information, future developments or otherwise, except as required by law.

PART I.

Item 1. Business.

Our Guiding Principles

We operate our business in accordance with the following guiding principles:

- We will create, build and maintain an environment that encourages innovation and original thought and apply this fresh thinking to the needs of our clients and firm.
- · We will attract, motivate and retain unusually talented and ambitious professionals who share a passion for the investment business and an antipathy for corporate bureaucracy and office politics.
- · We will conduct ourselves in all our dealings as highly ethical, responsible and competent professionals who always place our clients' financial interests ahead of our own.
- · We will encourage and nurture an entrepreneurial, collegial and action-oriented business culture in which "fun" is inevitable and decisions are generally consensual.

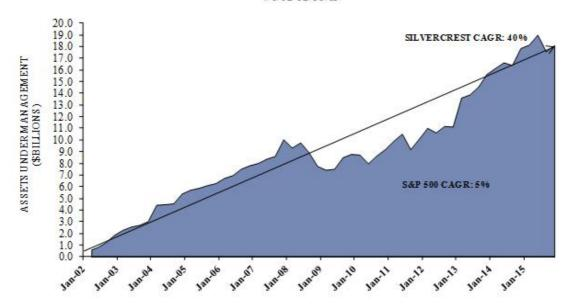
Our Company

We are a full-service wealth management firm focused on providing financial advisory and related family office services to ultrahigh net worth individuals and institutional investors. In addition to a wide range of investment capabilities, we offer a full suite of complementary and customized family office services for families seeking comprehensive oversight of their financial affairs. As of December 31, 2015, our assets under management were \$18.1 billion.

We were founded 13 years ago on the premise that if we staffed and organized our business to deliver a combination of excellent investment performance together with high-touch client service, we would differentiate our business from a crowded field of firms nominally in the wealth management business. We seek to attract and serve a base of individuals and families with \$10 million or more of investable assets, and we believe we are well-positioned to offer comprehensive investment and family office service solutions to families with over \$25 million of investable assets. As of December 31, 2015, we had 616 client relationships with an average size of \$29 million that represented approximately 98% of our assets under management. Our top 50 relationships averaged \$265 million in size and represented approximately 1.5% of our assets under management. As a boutique, we are large enough to provide an array of comprehensive capabilities, yet agile enough to coordinate and deliver highly personalized client service.

Our annual client retention rate has averaged 98% since 2006 and, as shown below, the compound annual growth rate, or CAGR, in our assets under management since inception is 40%. Our growth rate in any 12-month period ending on the last day of a fiscal quarter since inception ranged from (23)% to 1,142%, with a mean of 48%. We believe our record of growth is a direct result of our demonstrated record of delivering excellent performance together with highly personalized service to our clients.

ASSETS UNDER MANAGEMENT GROWTH 4/1/02-12/31/15



Our organic growth has been complemented by selective hiring and by six successfully completed strategic acquisitions that have expanded not only assets under management, but also our professional ranks, geographic footprint and service capabilities. We believe additional acquisitions will allow us to extend our geographic presence nationally. As we grow, we will maintain our value proposition to continue to deliver to our clients excellent investment performance together with excellent client service, the essence of what differentiates us from our competitors.

Our clients engage us to advise them on traditional investment strategies focused on equities, fixed income and cash as well as non-traditional investment strategies including hedge funds, private equity funds, real estate and commodities. Our clients receive a full menu of proprietary investment capabilities together with a focused array of complementary non-proprietary capabilities offered by unaffiliated firms selected by us. In addition to our investment capabilities, we also provide our clients with family office services and related administrative services, which include financial planning, tax planning and preparation, partnership accounting and fund administration, and consolidated wealth reporting. Our fees for our investment advisory services, non-proprietary services and family office and related administrative services are structured to align our financial incentives with those of our clients to ensure they receive unconflicted advice. The vast majority of our fees are derived from discretionary assets under management, and are based on the value of the assets we manage for our clients. These fees increase if our clients' assets grow in value; on the other hand, these fees decrease if our clients' assets decline in value. Unlike our management fees, our fees for family office services and related administrative services are generally not based on or correlated to market values. For these services, we generally charge our clients a negotiated fee based on the scope of work. These services create strong client relationships and contribute meaningfully to our record of client retention.

As of December 31, 2015, approximately 82% of our discretionary assets under management were held for individual clients and 18% for institutional clients. Based on the results we have achieved in a number of our equity strategies, we continue to attract a significant amount of institutional investor interest. Our equity capabilities are on the approved lists of several prominent institutional consultants and, as a result, we believe significant institutional growth is likely to continue in future years.

History, Organization and Philosophy

When forming our company, our founders had the objective of creating a large full-service boutique operation focused on managing portfolios and delivering financial advice to wealthy individuals and select institutions. We commenced operations in April of 2002. Our first partners and employees came almost entirely from Donaldson, Lufkin & Jenrette ("DLJ") Asset Management Group, which had been acquired by Credit Suisse Asset Management in late 2000. In 2002, we carefully recruited and hired the same equity, fixed income and client service teams with whom our clients had worked at DLJ Asset Management Group. As of December 31, 2015, approximately a quarter of our 113 employees are veterans of DLJ. Many of our principals, therefore, have worked together for 20 years and, in some cases, even longer.

Our headquarters are located in New York City with additional offices in Boston, Massachusetts, Los Angeles, California, Virginia and New Jersey. From inception, we have embraced an organizational structure in which the primary functions of client service, investments, technology and operations, and business administration are organized and staffed with professionals who specialize in each of those functions. This structure permits each professional to focus on his or her area of expertise without the distraction of other business responsibilities. At many other firms, the senior professionals are expected to serve multiple roles simultaneously, which we believe dilutes the value to clients and makes scaling the business effectively unachievable. We firmly believe that our business structure represents a better approach and will permit us to greatly expand our business on our existing platform.

In meeting our primary objective to deliver strong investment results, we seek to add value through our asset allocation advice, as well as through our proprietary equity and fixed income strategies and outsourced investment capabilities. We recruited and hired a team of seasoned securities analysts who have an institutional caliber approach to security selection and a long record of success in implementing their strategies. We encourage them to focus 100% of their professional time on the task of securities selection. Our in-house equity analysts are focused on U.S. large cap, small cap, Smid cap, multi cap, equity income and focused value equity strategies. On the fixed income side, our analysts are focused on high-grade municipals, high-yield municipals and high-grade taxables.

In order to deliver excellent client service, our portfolio managers are charged with the responsibility of working individually with each client to help define investment objectives, risk tolerance, cash flow requirements and other financial needs. Client-facing portfolio managers, their support staffs and the family office services group, account for 50% of our total employees, a reflection of our high commitment to excellent client service. We are staffed to ensure that each client receives senior level personal attention.

We have a staff of six professionals who work with our portfolio managers to deliver family office services to interested clients. The fees for family office services are negotiated with the client and generally are not asset-based. For this reason, the revenues generated by our family office services are non-correlated to market movements and provide us with a diversified source of earnings. We believe these family office services have been an attractive component of our overall value proposition and engender a stronger relationship with the client, leading to greater client retention and the institutionalization of client relationships.

Our Growth Strategy

We built our company to take market share from financial services firms whose wealth management models we believe are flawed. Our growth strategy has been and will continue to be to grow our business organically, to complement our organic growth with strategic hires and acquisitions and to expand our presence in the institutional market. In support of each of these initiatives we plan to continue to invest in establishing our brand through continued selective advertising and public relations.

Organic Growth

We have a proven ability to identify, attract and retain ultra-high net worth clients who seek a firm designed to deliver excellent investment performance and excellent client service. Our organizational model of separate and distinct business functions has proven scalable and our company's assets under management have grown to \$18.1 billion as of December 31, 2015 without a commensurate increase in headcount. Importantly, we have achieved our growth while maintaining our profitability during one of the most challenging periods in the history of the U.S. financial markets. Going forward, we will continue to execute our business plan for attracting ultra-high net worth clients.

The business of attracting ultra-high net worth clients is the business of obtaining referrals and gaining trust. At our company, these responsibilities reside principally with our portfolio managers. Our senior portfolio managers have on average nearly 30 years of industry experience and they have developed a wealth of contacts and professional referral sources as a result of that experience. In spearheading the effort to deliver excellent performance and service to their clients, our portfolio managers have developed very close relationships with their clients and in many cases these relationships are much older than our company itself. Much of our new business results from referrals from existing clients. In this regard, it is critical that our portfolio managers work closely with each of their clients to establish the trust that is at the heart of the relationship.

Where appropriate, our portfolio managers are also encouraged to introduce our clients to our family office services capabilities and we have capacity for growth in client utilization of these services. Eight of our ten largest clients use our family office services and some of these clients have closed their own family offices to consolidate those activities with us. This is a profitable business for us and it serves to tighten our ties to those clients who avail themselves of the services we offer. It is also extremely useful to us in new business competitions where we use these services as a differentiator from our competitors. We continue to see the opportunity for greater penetration with our current clients in future years.

Complementing the efforts of our senior portfolio managers to cultivate client referrals, our business development team is charged with identifying newly formed wealth (resulting from merger, acquisition or corporate finance) and then creating customized solicitations. Our objective is two-fold: we will expand awareness of our company and its capabilities by distributing our marketing materials to this new audience and we will attract a certain amount of new business. The basis of this effort is careful research designed to ascertain if the prospect has any relationship with us-or any of our clients or friends-and then our solicitation is tailored to those circumstances.

In all of our business development efforts we devote a great deal of time and effort to developing highly customized and detailed proposals for our prospects. In order to do so, we spend as much time as is required to thoroughly understand the prospect's circumstances and goals as well as the sources of its dissatisfaction with its existing adviser. Where appropriate our proposals include the integration of our entire suite of family office services. We believe our customized new business presentations distinguish us from both our much larger competitors, which have substantial resources, but whose size, we believe, may impede them from easily tailoring solutions to suit clients' needs, as well as from our smaller competitors whom, we believe, do not have our depth of resources or capabilities.

Acquired Growth

From our inception, our organic growth has been complemented by selective hiring and strategic acquisitions, which have served to enlarge our client base, expand our professional ranks, increase our geographic presence and broaden our service capabilities. We therefore expect to continue to recruit and hire senior portfolio managers with significant client relationships as well as successful investment professionals with capabilities currently not available internally to us. We have used acquisitions to extend our presence into new geographies (Boston, Virginia and New Jersey) and to gain new investment expertise. The six strategic acquisitions we have successfully completed have allowed us to benefit from economies of scale and scope.

In making acquisitions, we look for firms with compatible professionals of the highest integrity who believe in our high service-high performance model for the business. It is important that their clientele be principally clients of high net worth and it is helpful if they have a similar value-based investment methodology. These firms are attracted to our company by the strength of our brand, the breadth of our services and the integrity of our people. Often these firms are extremely limited in the investment products and services they can offer their clients and it is not uncommon that they have succession or other management issues to resolve. In addition, the high and growing cost of compliance with federal and state laws governing their business is often an added inducement. We believe we will become the partner of choice for many such firms.

Continuing our short-term growth strategy, we intend to establish offices in major wealth centers on the West Coast, in the Southwest and in the Midwest in order to be closer to both our clients and to prospective clients.

Our past acquisitions have sharpened our ability to integrate acquired businesses, and we believe that once we identify an acquisition target we will be able to complete the acquisition and integrate the acquired business expeditiously.

Institutional Growth

After seven years of effort focused on cultivating relationships with institutional investment consultants, we continue to regularly make new business presentations to institutional investors, including public and corporate pension funds, endowments, foundations, and their consultants.

We are on the "approved" lists of certain prominent institutional investment consultants, which means that these consultants would be prepared to recommend our firm to clients in search of a particular investment strategy for its clients. This has significantly enhanced our ability to win mandates these consultants seek for their institutional clients and as a result we have won institutional mandates in our equity strategies. We expect this trend to continue once it is publicly known that these and other institutions have engaged us to manage significant portfolios for them. The importance of institutional growth to our company is noteworthy: institutional assets will likely expand not only our assets under management but also our profit margins; and the painstaking due diligence conducted by these institutions before selecting us will ratify and confirm the decisions to hire us made by our individual clients.

Brand Management

We have invested heavily to build, maintain and extend our brand. We have done so in the belief that creating awareness of our company and its differentiated characteristics would support all aspects of our business but most notably our growth.

With limited resources, we have created a focused national advertising campaign, which has drawn praise from clients, prospects and competitors alike. We have carefully chosen media outlets that reach our target audience efficiently and we estimate that the new business that we get directly as a result of our advertising now finances its cost.

Complementing our advertising strategy and again with limited resources, we have also invested in an effort to get media coverage of our company in some of the nation's most prestigious national publications as well as in industry journals and newsletters. This effort has resulted in press coverage by the *Wall Street Journal*, *Barron's*, *Bloomberg*, the *Financial Times* and *The New York Times* as well as various trade publications distributed within our industry. This public relations effort has proven very helpful in establishing our company as a leader in our industry.

Our Business Model

We were founded in 2002 to provide independent investment advisory and related family office services to ultra-high net worth individuals and endowments, foundations and other institutional investors. To this end, we are structured to provide our clients with institutional-quality investment management with the superior level of service expected by wealthy individuals.

To provide this high level of service, we rely on portfolio management teams and our family office services team to provide objective, conflict-free investment management selection and a fully integrated, customized family-centric approach to wealth management. We believe the combination of comprehensive family office service, excellent investment capabilities and a high level of personal service allows us to take advantage of economies of scale to service the needs of our ultra-high net worth clients.

We have dedicated investment management teams tasked with successfully implementing their respective investment strategies. To increase the probability of success in meeting this objective, our analysts are not responsible for client interaction, management of our business, marketing or compliance oversight. This enables us to effectively serve ultra-high net worth clients as well as institutions that typically perform in-depth due diligence before selecting a manager.

Delivering Investment Performance

The Investment Policy & Strategy Committee, or IPSC, which is comprised of our chief strategist and several of our senior portfolio managers, is charged with the responsibility of adding value through asset allocation and manager selection. This is done through the use of our proprietary investment management by our internal analysts, and by those whom we believe are best-of-breed external managers.

The IPSC develops model asset allocations assuming differing levels of risk, liquidity and income tolerance as well as conducting outside manager due diligence. Our proprietary model portfolio structures are not merely a backward-looking, mechanical exercise based on the past performance of different asset classes. Instead, our IPSC overlays our judgment on the likely future performance of different asset classes in arriving at optimal portfolio structures. None of our dedicated investment analysts serves on this committee, which safeguards the independence of the IPSC's recommendations.

Our portfolio managers are responsible for creating a customized investment program for each client based upon the IPSC's work. An interactive dialogue ensures that each portfolio plan is based upon each client's defined written objectives. Each client's portfolio strategy takes into account that client's risk tolerance, income and liquidity requirements as well as the effect of diversifying out of low-basis and/or sentimental holdings.

Historically, the IPSC has added value to our clients' portfolios through asset allocation weightings and manager selection.

From inception, we have employed a system of peer group reviews to ensure that client portfolios have been constructed in a manner consistent with our best collective thinking. In annual peer group reviews, the asset allocation within each client portfolio is compared with such portfolio's defined objectives and portfolios that are not fully aligned with the investment objective are then singled out for further review and discussion. Our objective is for all clients to receive our best thinking and for portfolio managers to manage portfolios consistently with our policy. As a combination of these various factors, the client relationship is with us and not merely with an individual at our company.

We believe that it is impossible for a single manager to perform all forms of investing equally well. Thus, our core proprietary investment capabilities are focused on a narrow range of highly disciplined U.S. equity and fixed income management strategies. Our investment teams have exhibited strong performance records. With respect to these strategies, roughly 55% of our total assets under management are managed in our proprietary investment strategies.

Our outsourced investment capabilities include alternative investments as well as traditional investment approaches in the categories of domestic large, mid and small cap growth equity, international equities and high-yield bonds.

Proprietary Equity Strategies

Our equity strategies rely on a team-based investment approach and a rigorous investment process. This approach has resulted in returns that exceed relevant market benchmarks. We believe this team approach has provided and will continue to provide consistency to our investment process and results over the long-term. Our investment analysts are generalists who employ a "bottom-up" value oriented equity selecting methodology. Our analysts collectively monitor a universe of approximately 100 stocks that are deemed to be attractively valued relative to their business outlook and management's history of adding value.

Once stocks have been approved for investment from this body of research, they become part of one or more model equity portfolios. These are generally large cap, small cap, Smid cap, multi-cap, equity income and focused value. Each stock position is continually monitored against its investment thesis to ensure investment discipline, and we employ a strict discipline to trim or sell securities in the following circumstances:

- · when a stock is excessively valued in our models or the best case scenario is reflected in the stock price;
- due to a stock's outperformance, which can adversely affect a portfolio's diversification;
- due to underperformance, when a stock trails relevant benchmarks by more than 10%; or
- · when the investment thesis changes, due to a loss of confidence in management, a change in business prospects or the deterioration in earnings quality.

PROPRIETARY EQUITY ASSET BREAKDOWN as of 12/31/2015

Focused Value
5%

Large Cap
22%

Multi Cap
17%

Smid Cap
1%

Small Cap
35%

Each of our equity strategies has outperformed its benchmark since inception as illustrated by the following chart:

PROPRIETARY EQUITY PERFORMANCE	ANNUALIZED PERFORMANCE					
AS OF 12/31/15	INCEPTION	1-YEAR	3-YEAR	5-YEAR	7-YEAR	INCEPTION
Large Cap Value Composite	4/1/02	1.6	14.4	11.2	14.3	7.8
Russell 1000 Value Index		-3.8	13.1	11.3	13.0	6.6
Small Cap Value Composite	4/1/02	-2.0	12.9	11.1	15.0	10.5
Russell 2000 Value Index		-7.5	9.1	7.7	11.7	7.2
Smid Cap Value Composite	10/1/05	-0.1	12.6	11.0	15.0	8.9
Russell 2500 Value Index		-5.5	10.5	9.2	13.8	6.4
Multi Cap Value Composite	7/1/02	0.3	14.5	11.9	15.5	9.0
Russell 3000 Value Index		-4.1	12.8	11.0	12.9	7.4
Equity Income Composite	12/1/03	-1.1	14.2	12.3	14.2	11.1
Russell 3000 Value Index		-4.1	12.8	11.0	12.9	7.5
Focused Value Composite	9/1/04	2.7	15.6	11.2	16.4	10.2
Russell 3000 Value Index		-4.1	12.8	11.0	12.9	7.1

ANNUALIZED DEDECORMANICE

- Returns are based upon a time weighted rate of return of various fully discretionary equity portfolios with similar investment objectives, strategies and policies and other relevant criteria managed by Silvercrest Asset Management Group LLC ("SAMG LLC"), a subsidiary of Silvercrest. Performance results are gross of fees and net of commission charges. An investor's actual return will be reduced by the advisory fees and any other expenses it may incur in the management of the investment advisory account. SAMG LLC's standard advisory fees are described in Part 2 of its Form ADV. Actual fees and expenses will vary depending on a variety of factors, including the size of a particular account. Returns greater than one year are shown as annualized compounded returns and include gains and accrued income and reinvestment of distributions. Past performance is no guarantee of future results. This piece contains no recommendations to buy or sell securities or a solicitation of an offer to buy or sell securities or investment services or adopt any investment position. This piece is not intended to constitute investment advice and is based upon conditions in place during the period noted. Market and economic views are subject to change without notice and may be untimely when presented here. Readers are advised not to infer or assume that any securities, sectors or markets described were or will be profitable. SAMG LLC is an independent investment advisory and financial services firm created to meet the investment and administrative needs of individuals with substantial assets and select institutional investors. SAMG LLC claims compliance with the Global Investment Performance Standards (GIPS®).
- 2 The market indices used to compare to the performance of our strategies are as follows:

DRODDIETA DV EOLITV DEDEODMANCE

The Russell 1000 Index is a capitalization-weighted, unmanaged index that measures the 1000 smallest companies in the Russell 3000. The Russell 1000 Value Index is a capitalization-weighted, unmanaged index that includes those Russell 1000 Index companies with lower price-to-book ratios and lower expected growth values.

The Russell 2000 Index is a capitalization-weighted, unmanaged index that measures the 2000 smallest companies in the Russell 3000. The Russell 2000 Value Index is a capitalization-weighted, unmanaged index that includes those Russell 2000 Index companies with lower price-to-book ratios and lower expected growth values.

The Russell 2500 Index is a capitalization-weighted, unmanaged index that measures the 2500 smallest companies in the Russell 3000. The Russell 2500 Value Index is a capitalization-weighted, unmanaged index that includes those Russell 2000 Index companies with lower price-to-book ratios and lower expected growth values.

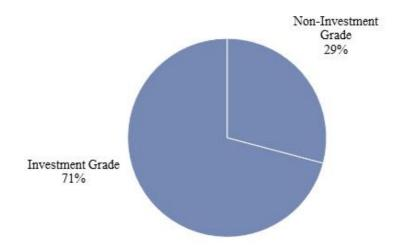
The Russell 3000 Value Index is a capitalization-weighted, unmanaged index that measures those Russell 3000 Index companies with lower price-to-book ratios and lower forecasted growth.

Proprietary Fixed Income Strategies

In the management of fixed income investments, clients typically give us the mandate to produce stable returns to dampen the volatility of their portfolios as a counter-weight to equities as part of their complete asset allocation. For those investors who can take advantage of the tax exemption of municipal bonds, we have developed two high-yield municipal bond products designed to add value to the returns possible from high-grade bonds in a low interest rate environment. Below is the breakdown of assets under management by strategy as of December 31, 2015:

PROPRIETARY FIXED INCOME ASSET BREAKDOWN

as of 12/31/2015



Our fixed income strategy employs a bottom-up fundamental value approach designed to minimize the risk of loss. Almost all of our bond portfolios are highly customized and focused on income and liquidity generation as opposed to capital appreciation.

Outsourced Manager Selection

Recognizing the value of diversification to our clients, we offer a variety of outsourced investment capabilities designed to complement our proprietary capabilities. These outsourced capabilities include managers who have long records of success in managing growth equities, international equities, taxable high-yield bonds, hedge funds and other strategies not offered on a proprietary basis by us. In selecting these managers, we utilize an investment manager database for initial screening and then a dedicated staff conducts on-site due diligence. Potential managers are reviewed and selected by our IPSC. Our selection criteria include the following:

- · Highly Consistent Returns. We emphasize consistency of performance over strong performance marked by high volatility.
- Tax Sensitivity. We seek managers with a low turnover style of management designed to achieve attractive after-tax rates of return.
- · Solid Operations, Technology. We require each manager to produce evidence that it has strong technology and operations capabilities as well as vigorous compliance adherence.
- · Alignment of Interest. We require evidence that the strategy's key people have significant equity in their company and are motivated to stay in place.
- · Willingness to Negotiate Fees. We require our managers to accept a significant discount in their management fees because we expect to manage all aspects of the client relationship. Their only responsibility is to manage the capital entrusted to them. No manager has refused to offer the discounts we seek.

For large clients with significant hedge fund exposure, we offer a hedge fund advisory service that creates customized hedge fund portfolios. Each of our funds of funds appears below:

- · Silvercrest Hedged Equity Fund is designed to complement and diversify long-only equity portfolios through investments with managers who employ long and short strategies;
- · Silvercrest Emerging Markets Fund provides international and non-dollar exposure and diversification focused on long, short, credit and other managers who invest in emerging markets;
- · Silvercrest Commodity Strategies Fund seeks to give investors comprehensive commodity exposure;
- · Silvercrest International Fund provides investors with broad coverage of international markets, spanning developed, emerging and frontier markets;
- · Silvercrest Special Situations Fund is designed to outperform traditional benchmarks with less volatility; and
- · Silvercrest Jefferson Fund is designed to outperform its benchmarks on a risk-adjusted basis for investors who seek to minimize risk and preserve capital.

We have two types of fee arrangements with outsourced managers. Clients either pay a discounted fee, negotiated by us, directly to the manager who retains the entire fee or directly to the manager who distributes a portion of the fee to us. Clients are informed of the applicable arrangement and sign a written acknowledgement.

Delivering Client Service

We take a holistic approach to client service, whereby a senior portfolio manager spearheads the coordination of the IPSC recommendations, family office services work and the investment management team in order to deliver the full range of our capabilities to the client.

Eight out of our ten largest high net worth clients use one or more components of our family office services. We believe that this is an attractive growth area for our company and we have initiated plans to increase the provision of these services to both broaden relationships with existing clients and to attract potential clients. Our family office services are profitable and are not used as a loss-leader for attracting clients. Our family office capabilities include the following:

- · Financial Planning;
- · Tax Planning and Preparation;
- · Partnership Accounting and Fund Administration;
- · Consolidated Wealth Reporting;
- Estate or Trust Agency; and
- · Art Consultancy and Management.

For institutional client relationships, contact with our clients is handled by a dedicated institutional client service team headed by a Managing Director who also maintains our relationships with institutional investment consultants. This structure permits our investment professionals to maintain their focus on achieving superior investment results without the distraction of client demands.

Competition

The wealth management industry is highly competitive and is comprised of many players. We compete directly with some of the largest financial service companies, as well as some of the smallest. We primarily compete on the basis of several factors, including our level of service, the quality of our advice, independence, stability, performance results, breadth of our capabilities and fees. In general, these competitors fall into one of the following categories:

- *Diversified Financial Institutions* have divisions aimed at providing wealth management solutions to the high net worth segment that are usually staffed by brokers.
- Asset Management Firms offer proprietary institutional and retail asset management services catering to the high net worth segment largely with off-the-shelf products.

- · Trust Companies combine fiduciary and investment services as well as ancillary financial services.
- MFO/RIAs focus exclusively on the high net worth segment and are frequently dominated by one or two families.

As a registered investment adviser that is not affiliated with other financial firms, we are free from the conflicts associated with brokerage or investment banking firms. In advising our clients on portfolio strategies, we are motivated to meet our clients' investment objectives—not to generate commissions or placement fees—and to focus solely on providing excellent service and investment performance.

We have the size and resources to compete with larger organizations, and unlike many smaller firms, to provide our clients with fully customized, full-service wealth management and integrated family office solutions.

While many competitors outsource investment management, we have chosen to compete with excellent proprietary investment capabilities coupled with a focused array of complementary non-proprietary capabilities offered by unaffiliated firms. This combination enables us to compete for and win the business of wealthy investors. We believe this is a key to our past and future success.

Employees

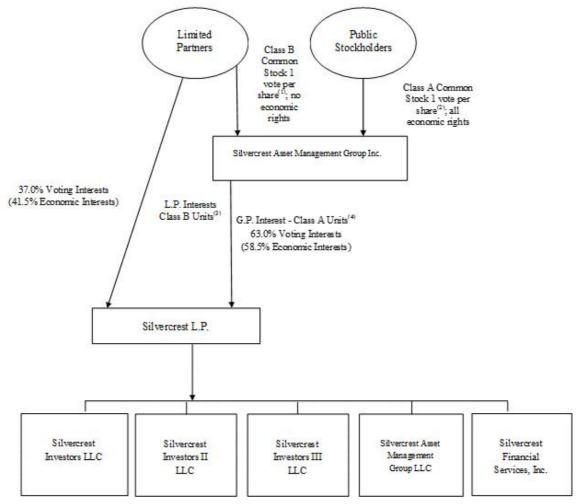
As of December 31, 2015, we had 109 full-time employees and four part-time employees. None of our employees are subject to a collective bargaining agreement. We believe that relations with our employees are good.

Our Structure and Reorganization

Holding Company Structure

Our only business is acting as the general partner of Silvercrest L.P. and, as such, we will continue to operate and control all of its business and affairs and consolidate its financial results into our financial statements. The ownership interests of holders of limited partnership interests of Silvercrest L.P. are accounted for as a non-controlling interest in our consolidated financial statements.

Net profits, net losses and distributions of Silvercrest L.P. are allocated and made to each of its partners on a pro rata basis in accordance with the number of partnership units of Silvercrest L.P. held by each of them. In addition, Silvercrest L.P. has issued deferred equity units and restricted stock units exercisable for Class B units that entitle the holders thereof to receive distributions from Silvercrest L.P. to the same extent as if the underlying Class B units were outstanding.



- (1) Each share of Class B common stock is entitled to one vote per share. Class B stockholders have the right to receive the par value of the Class B common stock upon our liquidation, dissolution or winding-up.
- (2) Each share of Class A common stock is entitled to one vote per share. Class A common stockholders have 100% of the rights of all classes of our capital stock to receive distributions, and substantially all assets, after payment in full to creditors and holders of preferred stock, if any.
- (3) Each Class B unit held by a principal is exchangeable for one share of Class A common stock. The principals collectively hold 4,695,014 Class B units as of December 31, 2015, which represents the right to receive approximately 41.5% of the distributions made by Silvercrest L.P. The principals also collectively hold 4,911 deferred equity units and 966,510 restricted stock units each of which is exercisable for one Class B unit, which collectively represent the right to receive approximately 7.1% of the distributions made by Silvercrest L.P. The 4,911 deferred equity units and 966,510 restricted stock units which have been issued to our principals entitle the holders thereof to participate in distributions from Silvercrest L.P. as if the underlying Class B units are outstanding and thus are taken into account to determine the economic interest of each holder of units in Silvercrest L.P. However, because the Class B units underlying the deferred equity units and restricted stock units have not been issued and are not deemed outstanding, the holders of deferred equity units and restricted stock units have no voting rights with respect to the underlying Class B units. We will not issue shares of Class B common stock in respect of deferred equity units and restricted stock units of Silvercrest L.P. until such time that the underlying Class B units are issued.
- (4) We hold 7,989,749 Class A units, which represents the right to receive approximately 58.5% of the distributions made by Silvercrest L.P. The 4,911 deferred equity units and 966,510 restricted stock units which have been issued to our principals entitle the holders thereof to participate in distributions from Silvercrest L.P. as if the underlying Class B units are outstanding and thus are taken into account to determine the economic interest of each holder of units in Silvercrest L.P. However, because the Class B units underlying the deferred equity units and restricted stock units have not been issued and are not deemed outstanding, the holders of deferred equity units and restricted stock units have no voting rights with respect to those Class B units. We will not issue shares of Class B common stock in respect of deferred equity units and restricted stock units of Silvercrest L.P. until such time that the underlying Class B units are issued.

Regulatory Environment

Our business is subject to extensive regulation in the United States at the federal level and, to a lesser extent, the state level. Under these laws and regulations, agencies that regulate investment advisers have broad administrative powers, including the power to limit, restrict or prohibit an investment adviser from carrying on its business in the event that it fails to comply with such laws and regulations. Possible sanctions that may be imposed include the suspension of individual employees, limitations on engaging in certain lines of business for specified periods of time, revocation of investment adviser and other registrations, censures and fines.

The legislative and regulatory environment in which we operate has undergone significant changes in recent years. New laws or regulations, or changes in the enforcement of existing laws or regulations, applicable to us, our activities and our clients may adversely affect our business. Our ability to function in this environment will depend on our ability to monitor and promptly react to legislative and regulatory changes. There have been a number of highly publicized regulatory inquiries that have focused on the investment management industry. These inquiries have resulted in increased scrutiny of the industry and new rules and regulations for investment advisers. This regulatory scrutiny may limit our ability to engage in certain activities that might be beneficial to our stockholders.

In addition, as a result of market events, acts of serious fraud in the investment management industry and perceived lapses in regulatory oversight, U.S. and non-U.S. governmental and regulatory authorities may increase regulatory oversight of our businesses. We may be adversely affected as a result of new or revised legislation or regulations imposed by the Securities and Exchange Commission, or the SEC, the U.S. Commodity Futures Trading Commission, or the CFTC, other U.S. or non-U.S. regulatory authorities or self-regulatory organizations that supervise the financial markets. We also may be adversely affected by changes in the interpretation or enforcement of existing laws and rules by these governmental authorities and self-regulatory organizations, as well as by U.S. and non-U.S. courts. It is impossible to determine the extent of the impact of any new laws, regulations or initiatives that may be proposed on us or the markets in which we trade, or whether any of the proposals will become law. Compliance with any new laws or regulations could add to our compliance burden and costs and affect the manner in which we conduct our business.

SEC Regulation

SAMG LLC is registered with the SEC as an investment adviser under the Investment Advisors Act of 1940, as amended, or the Advisers Act. The Advisers Act, together with the SEC's regulations and interpretations thereunder, imposes substantive and material restrictions and requirements on the operations of investment advisers. The SEC is authorized to institute proceedings and impose sanctions for violations of the Advisers Act, ranging from fines and censures to termination of an adviser's registration.

The Advisers Act imposes substantive regulation on virtually all aspects of our business and relationships with our clients. As a registered investment adviser, we are subject to many requirements that cover, among other things, disclosure of information about our business to clients; maintenance of written policies and procedures; maintenance of extensive books and records; restrictions on the types of fees we may charge, including performance fees; solicitation arrangements; engaging in transactions with clients; maintaining an effective compliance program; custody of client assets; client privacy; advertising; pay-to-play; cybersecurity and proxy voting. The SEC has authority to inspect any registered investment adviser from time to time to determine whether the adviser is conducting its activities (i) in accordance with applicable laws, (ii) consistent with disclosures made to clients and (iii) with adequate systems and procedures to ensure compliance.

As an investment adviser, we have a fiduciary duty to our clients. The SEC has interpreted this duty to impose standards, requirements and limitations on, among other things: trading for proprietary, personal and client accounts; allocations of investment opportunities among clients; use of soft dollars; execution of transactions; and recommendations to clients. We manage 67% of our accounts on a discretionary basis, with authority to buy and sell securities for each portfolio, select broker-dealers to execute trades and negotiate brokerage commission rates. In connection with these transactions, we receive soft dollar credits from broker-dealers that have the effect of reducing certain of our expenses. Section 28(e) of the Securities Exchange Act of 1934, or the Exchange Act, provides a "safe harbor" to an investment adviser against claims that it breached its fiduciary duty under state or federal law (including The Employee Retirement Income Security Act of 1974, as amended, or ERISA) solely because the adviser caused its clients' accounts to pay more than the lowest available commission for executing a securities trade in return for brokerage and research services. To rely on the safe harbor offered by Section 28(e), (i) we must make a good-faith determination that the amount of commissions is reasonable in relation to the value of the brokerage and research services being received and (ii) the brokerage and research services must provide lawful and appropriate assistance to us in carrying out our investment decision-making responsibilities. In permissible circumstances, we may receive technology-based research, market quotation and/or market survey services which are paid for in whole or in part by soft dollar brokerage arrangements. If our ability to use soft dollars were reduced or eliminated as a result of the implementation of statutory amendments or new regulations, our operating expenses would increase.

Under the Advisers Act, our investment management agreements may not be assigned without the client's consent. The term "assignment" is broadly defined and includes direct assignments as well as assignments that may be deemed to occur upon the transfer, directly or indirectly, of a controlling interest in an investment adviser.

The failure of SAMG LLC to comply with the requirements of the Advisers Act, and the regulations and interpretations thereunder, could have a material adverse effect on us.

CFTC Regulation

Due to rule amendments by the CFTC in recent years, SAMG LLC is registered with the CFTC and the National Futures Association, or the NFA, as a commodity pool operator and/or commodity trading advisor. Registration subjects us and our affiliates to substantive and material restrictions and requirements, including, among other things, reporting, recordkeeping, disclosure, self-examination and training requirements. Registration also subjects us to periodic on-site audits, and the CFTC is authorized to institute proceedings and impose sanctions for violations of the Commodity Exchange Act and/or CFTC rules.

Dodd-Frank

The Dodd-Frank Wall Street Reform and Consumer Protection Act, or the Dodd-Frank Act, was signed into law on July 21, 2010. While we do not at this time believe that the Dodd-Frank Act will cause us to reconsider our basic strategy, it does appear that certain provisions will, and other provisions may, increase regulatory burdens related to compliance costs. The scope of many provisions of the Dodd-Frank Act has been, or will be, determined by implementing regulations, some of which will require lengthy proposal and promulgation periods.

Pursuant to the mandate of the Dodd-Frank Act, the SEC and the CFTC have adopted certain reporting requirements that require us to report certain information about a number of our private funds, commodity pools and commodity trading advisers, including regulations promulgated under the authority given to the SEC and CFTC under Sections 404 and 406 of the Dodd-Frank Act requiring a Form-PF and/or a CTA-PQR and CTA-PR to be filed by us. These filings have required and will continue to require investments in people and systems to assure timely and accurate reporting. Further, we will need to monitor compliance with new SEC and CFTC rules concerning swaps and other derivatives including, among other things, designated trading venues, mandated central clearing arrangements and other conduct requirements.

The Dodd-Frank Act will affect a broad range of market participants with whom we interact or may interact. Regulatory changes that will affect other market participants are likely to change the way in which we conduct business with our counterparties. Although many aspects of the Dodd-Frank Act have been implemented, there remains significant uncertainty regarding implementation of other aspects of the Dodd-Frank Act, and its impact on the investment management industry and us cannot be predicted at this time, but will continue to be a risk for our business.

ERISA-Related Regulation

To the extent that SAMG LLC or any other of our affiliates is a "fiduciary" under ERISA with respect to benefit plan clients, it is subject to ERISA and to regulations promulgated thereunder. Among other things, ERISA and applicable provisions of the Internal Revenue Code of 1986, as amended, referred to as the Internal Revenue Code, impose certain duties on persons who are fiduciaries under ERISA, prohibit certain transactions involving benefit plan clients and provide monetary penalties and taxes for violations of these prohibitions. Our failure to comply with these requirements could have a material adverse effect on our business.

Other Jurisdictions

The Alternative Investment Fund Managers Directive ("AIFMD") entered into effect in the European Union ("EU") on July 22, 2013. The AIFMD imposes significant regulatory requirements on alternative investment fund managers ("AIFMs"), operating within the EU, as well as prescribing certain conditions with regard to regulatory standards, cooperation and transparency that will need to be satisfied for non-EU AIFMs to market alternative investment funds ("AIFs") into EU Member States. To date, we have not registered any funds in EU Member States pursuant to AIFMD, but may do so in the future. Should SAMG LLC or any other our other affiliates market AIFs in the EU, it and such funds will be subject to significant conditions on their respective operations.

In addition, we and/or our affiliates may become subject to additional regulatory demands in the future to the extent we expand our investment advisory business in existing and new jurisdictions. There are also a number of pending or recently enacted legislative and regulatory initiatives in the United States and in other jurisdictions that could significantly impact our business.

Compliance

Our legal and compliance functions are integrated into a team of professionals. This group is responsible for all legal and regulatory compliance matters, as well as monitoring adherence to client investment guidelines. Senior management is involved at various levels in all of these functions.

Available Information

We maintain a website at http://ir.silvercrestgroup.com/. We provide access to our annual reports on Form 10-K, quarterly reports on Form 10-Q, current reports on Form 8-K and all amendments to those reports free of charge through this website as soon as reasonably practicable after such material is electronically filed with the SEC. Paper copies of annual and periodic reports filed with the SEC may be obtained free of charge upon written request by contacting our headquarters at the address located on the front cover of this report or under Investor Relations on our website. In addition, our Corporate Governance Guidelines, Code of Business Conduct and Ethics, By-Laws, Audit Committee Charter, Compensation Committee Charter and Nominating and Governance Committee Charter are available on our website (under Corporate Governance) and are available in print without charge to any stockholder requesting them. You may obtain and copy any document we furnish or file with the SEC at the SEC's public reference room at 100 F Street, NE, Room 1580, Washington, D.C. 20549. You may obtain information on the operation of the SEC's public reference facilities by calling the SEC at 1-800-SEC-0330. The SEC maintains a website that contains reports, information statements, and other information regarding issuers like us who file electronically with the SEC. The SEC's website is located at www.sec.gov.

Item 1A. Risk Factors.

Risks Related to our Investment Performance and the Financial Markets

Volatile market conditions could adversely affect our business in many ways, including by reducing the value of our assets under management and causing clients to withdraw funds, either of which could materially reduce our revenues and adversely affect our financial condition.

The fees we earn under our investment management agreements with clients are based on the value of our assets under management. The prices of the securities held in the portfolios we manage and, therefore, our assets under management, may decline due to any number of factors beyond our control, including, among others, a declining stock or bond market, general economic downturn, political uncertainty or acts of terrorism. In connection with the severe market dislocations of 2008 and early 2009, the value of our assets under management declined substantially due primarily to the significant decline in stock prices worldwide. In future periods of difficult market conditions we may experience accelerated client redemptions or withdrawals if clients move assets to investments they perceive as offering greater opportunity or lower risk, which could further reduce our assets under management in addition to market depreciation. The economic outlook remains uncertain and we continue to operate in a challenging business environment. If market conditions, or actions taken by clients in response to market conditions, cause a decline in our assets under management, it would result in lower investment management fees and other revenue. If our revenues decline without a commensurate reduction in our expenses, our net income will be reduced and our business will be negatively affected.

If market conditions improve greatly, driving the prices of the securities in our clients' accounts higher, it may lead to withdrawals or redemptions. In many cases, we advise only a portion of our clients' complete financial portfolio. This is because many clients prefer to diversify their portfolio among more than one asset manager or investment type. As to those clients, if the portion of their portfolio held by us increases significantly, it may become too large a percentage of their overall portfolio, and they may withdraw assets from our management and invest it elsewhere, thereby rebalancing their overall portfolio and returning their allocation to us to its prior level.

If our investment strategies perform poorly, clients could withdraw their assets and we could suffer a decline in our assets under management and/or become the subject of litigation, either of which would reduce our earnings.

The performance of our investment strategies is critical in retaining existing client assets as well as attracting new client assets. If our investment strategies perform poorly for any reason on an absolute basis or relative to other investment advisers, or the rankings of mutual funds we sub-advise decline, our earnings could decline because:

- our existing clients may withdraw funds from our investment strategies or terminate their relationships with us, or investors in the mutual funds we sub-advise may redeem their investments, which would cause a decline in the revenues that we generate from investment management and other fees; or
- third-party financial intermediaries, advisers or consultants may rate our investment products poorly, which may lead our
 existing clients to withdraw funds from our investment strategies or reduce asset inflows from these third parties or their
 clients.

Our investment strategies can perform poorly for a number of reasons, including general market conditions, investment decisions that we make and the performance of the companies in which we invest on behalf of our clients. In addition, while we seek to deliver long-term value to our clients, volatility may lead to under-performance in the near term, which could adversely affect our results of operations.

While clients do not generally have legal recourse against us solely on the basis of poor investment results, if our investment strategies perform poorly, we are more likely to become subject to litigation brought by dissatisfied clients. In addition, to the extent clients are successful in claiming that their losses resulted from fraud, gross negligence, willful misconduct, breach of contract or other similar misconduct, these clients may have remedies against us and/or our investment professionals under the federal securities laws and/or state law.

The historical returns of our existing investment strategies may not be indicative of their future results or of the future results of investment strategies we may develop in the future.

We have presented the historical returns of our existing investment strategies outlined under "Business" in this report. The historical returns of our strategies should not be considered indicative of the future results of these strategies or of the results of any other strategies that we may develop in the future. The investment performance we achieve for our clients varies over time and the variance can be wide. The historical performance presented herein is as of December 31, 2015 and for the period then ended. The performance we achieve as of a subsequent date and for a subsequent period may be higher or lower and the difference may be material. Our strategies' returns have benefited during some periods from investment opportunities and positive economic and market conditions. In other periods, such as in 2008, the first quarter of 2009, the second quarter of 2010 and the third quarter of 2015, general economic and market conditions have negatively affected investment opportunities and our strategies' returns. These negative conditions may occur again, and in the future, we may not be able to identify and invest in profitable investment opportunities within our current or future strategies.

We derive a substantial portion of our revenues from a limited number of our strategies.

As of December 31, 2015, \$11.6 billion of our assets under management were concentrated in discretionary managed accounts, and the revenue from these discretionary managed accounts represents approximately 89% of our investment management fees for the twelve months ended December 31, 2015. In addition, \$0.5 billion of our assets under management were invested in private partnerships, as of December 31, 2015, the revenue from these private partnerships representing approximately 11% of our investment management fees for the twelve months ended December 31, 2015. As a result, a substantial portion of our operating results depends upon the performance of a limited number of investment strategies used to manage those discretionary managed accounts and private partnerships, and our ability to retain client assets. If a significant portion of the investors in our larger strategies decided to withdraw their investments or terminate their investment management agreements for any reason, including poor investment performance or adverse market conditions, our revenues from those strategies would decline, which would have a material adverse effect on our results of operations and financial condition.

A significant portion of our assets under management are or may be derived from a small number of clients, the loss of which could significantly reduce our management fees and have a material adverse effect on our results of operations.

Certain of our strategies are or may derive a significant portion of their total assets under management from assets of a single client or a small number of clients. If any such clients withdraw all or a portion of their assets under management, our business would be significantly affected, which would negatively impact our management fees and could have a material adverse effect on our results of operations and financial condition.

We may not be able to maintain our current fee structure as a result of poor investment performance, competitive pressures or as a result of changes in our business mix, which could have a material adverse effect on our profit margins and results of operations.

We may not be able to maintain our current fee structure for any number of reasons, including as a result of poor investment performance, competitive pressures or changes in our business mix. In recent years, there has been a general trend toward lower fees in the investment management industry, and some of our investment strategies, because they tend to invest in larger-capitalization companies and were designed to have larger capacity and to appeal to larger clients, have lower fee schedules. In order to maintain our fee structure in a competitive environment, we must be able to continue to provide clients with investment returns and service that our clients believe justify our fees. We may not succeed in providing the investment returns and service that will allow us to maintain our current fee structure. If our investment strategies perform poorly, we may be forced to lower our fees in order to retain current, and attract additional, assets to manage. Furthermore, if a larger part of our assets under management are invested in our larger capacity, lower fee strategies, our revenue could be adversely affected.

We derive substantially all of our revenues from contracts and relationships that may be terminated upon no notice.

We derive our revenues principally from our assets under management, which may be reduced by our clients, or investors in the mutual funds we sub-advise, at any time. A client may reduce his assets under management with us by re-allocating all or any portion of the assets that we manage away from us at any time with little or no notice. In addition, investors in the mutual funds we advise can redeem their investments in those funds at any time without prior notice. A client may also reduce his assets under management with us through the termination of his investment advisory agreement with us. Our investment advisory agreements are terminable by our clients upon short notice or no notice. These investment management agreements and client relationships may be terminated or not renewed for any number of reasons. The decrease in revenues that could result from a reduction in assets under management or the termination of a material client relationship or group of client relationships could have a material adverse effect on our business.

The long-only, equity investment focus of the majority of our strategies exposes us to greater risk than certain of our competitors whose investment strategies may also include non-equity securities or hedged positions.

Our largest equity investment strategies hold long positions in publicly traded equity securities of companies across a wide range of market capitalizations, geographies and industries. Accordingly, under market conditions in which there is a general decline in the value of equity securities, each of our equity strategies is likely to perform poorly on an absolute basis. Aside from our privately managed funds and funds of funds, we do not have strategies that invest in privately held companies or take short positions in equity securities, which could offset some of the poor performance of our long-only, equity strategies under such market conditions. Even if our investment performance remains strong during such market conditions relative to other long-only, equity strategies, investors may choose to withdraw assets from our management or allocate a larger portion of their assets to non-long-only or non-equity strategies. In addition, the prices of equity securities may fluctuate more widely than the prices of other types of securities, making the level of our assets under management and related revenues more volatile.

The performance of our investment strategies or the growth of our assets under management may be constrained by the unavailability of appropriate investment opportunities.

The ability of our investment teams to deliver strong investment performance depends in large part on their ability to identify appropriate investment opportunities in which to invest client assets. If the investment team for any of our strategies is unable to identify sufficiently appropriate investment opportunities for existing and new client assets on a timely basis, the investment performance of the strategy could be adversely affected. In addition, if we determine that there are insufficient investment opportunities available for a strategy, we may choose to limit the growth of the strategy by limiting the rate at which we accept additional client assets for management under the strategy, closing the strategy to all or substantially all new investors or otherwise taking action to limit the flow of assets into the strategy. If we misjudge the point at which it would be optimal to limit access to or close a strategy, the investment performance of the strategy could be negatively impacted. The risk that sufficiently appropriate investment opportunities may be unavailable is influenced by a number of factors, including general market conditions, but is particularly acute with respect to our Small Cap and Smid Cap strategies that focus on small-cap investments, and is likely to increase as our assets under management increase, particularly if these increases occur very rapidly. If we are unable to identify appropriate investment opportunities in which to invest client assets, our growth and results of operations may be negatively affected.

Our investment strategies may not obtain attractive returns in the short-term or during certain market periods.

Our products are best suited for investors with long-term investment horizons. In order for our classic value investment approach to yield attractive returns, we must typically hold securities for an average of over three years. Therefore, our investment strategies may not perform well during short periods of time. In addition, our strategies may not perform well during points in the economic cycle when value-oriented stocks are relatively less attractive. For instance, during the late stages of an economic cycle or during periods where the markets are focused on one investment thesis or sector, investors may purchase relatively expensive stocks in order to obtain access to above average growth, as was the case in the late 1990s. In 2013 and 2014, the markets deemed many businesses producing commodities and basic materials to be sound investments, regardless of their prices, based on the thesis that the rapid growth of such large economies as China and India meant that there would be constant shortfalls in the supply of the goods produced by these companies. We would not invest in these companies if their stocks were not inexpensively priced, thus foregoing potentially attractive returns during the periods when these companies' stock prices are continuing to advance. During 2015, growth in China slowed down amid several macro-economic concerns.

Our investment approach may underperform other investment approaches, which may result in significant withdrawals of client assets, client departures or otherwise result in a reduction in our assets under management.

Even when securities prices are rising generally, portfolio performance may be affected by our investment approach. We employ a long-term investment approach in all of our investment strategies. This investment approach has outperformed the market in some economic and market environments and underperformed it in others. In particular, a prolonged period in which the growth style of investing outperforms the value style may cause our investment strategy to go out of favor with some clients, consultants or third-party intermediaries. Poor performance relative to peers, coupled with changes in personnel, unfavorable market environments or other difficulties may result in significant withdrawals of client or investor assets, client or investor departures or otherwise result in a reduction in our assets under management.

Our investment process requires us to conduct extensive fundamental research on any company before investing in it, which may result in missed investment opportunities and reduce the performance of our investment strategies.

We take a considerable amount of time to complete the in-depth research projects that our investment process requires before adding any security to our portfolio. Our process requires that we take this time in order to understand the company and the business well enough to make an informed decision whether we are willing to own a significant position in a company whose current earnings are below its historic norms and that does not yet have earnings visibility. However, the time we take to make this judgment may cause us to miss the opportunity to invest in a company that has a sharp and rapid earnings recovery. Any such missed investment opportunities could adversely impact the performance of our investment strategies.

Our Core International Equity Strategy invests principally in the securities of non-U.S. companies, which involve foreign currency exchange, tax, political, social and economic uncertainties and risks.

As of December 31, 2015, our Core International Equity Strategy, which invests in companies domiciled outside of the United States, accounted for approximately 0.3% of our assets under management. In addition, some of our other strategies also invest on a more limited basis in securities of non-U.S. companies. Fluctuations in foreign currency exchange rates could negatively affect the returns of our clients who are invested in these strategies. In addition, an increase in the value of the U.S. dollar relative to non-U.S. currencies is likely to result in a decrease in the U.S. dollar value of our assets under management, which, in turn, could result in lower revenue since we report our financial results in U.S. dollars.

Investments in non-U.S. issuers may also be affected by tax positions taken in countries or regions in which we are invested, as well as political, social and economic uncertainty, particularly as a result of the recent decline in economic conditions. Declining tax revenues may cause governments to assert their ability to tax the local gains and/or income of foreign investors (including our clients), which could adversely affect clients' interests in investing outside the United States. Many financial markets are not as developed, or as efficient, as the U.S. financial markets, and, as a result, those markets may have limited liquidity and higher price volatility. Liquidity also may be adversely affected by political or economic events within a particular country, and our ability to dispose of an investment also may be adversely affected if we increase the size of our investments in smaller non-U.S. issuers. Non-U.S. legal and regulatory environments, including financial accounting standards and practices, also may be different, and there may be less publicly available information about such companies. These risks could adversely affect the performance of our Core International Equity Strategy and may be particularly acute in the emerging or less developed markets in which we invest.

Risks Related to our Key Professionals

The loss of key investment professionals or members of our senior management team could have a material adverse effect on our business.

We depend on the skills and expertise of our investment professionals and our success depends on our ability to retain the key members of our senior management and investment teams, who possess substantial experience in investing and have been primarily responsible for the historically strong investment performance we have achieved. In particular, we depend on our portfolio managers. As of December 31, 2015, \$6.0 billion, representing 33% of our assets under management, were managed using one of our proprietary equity strategies. Our five largest strategies as of December 31, 2015 were Large Cap, Small Cap, Multi Cap, Equity Income and Focused Value which represented 7%, 11%, 5%, 7% and 2% of assets under management, respectively. Each of these five strategies has been managed by its current portfolio manager since its inception at Silvercrest.

Because of the long tenure and stable track record of our portfolio managers, our clients may attribute the investment performance we have achieved to these individuals. While we have generally experienced very few departures among our portfolio managers, there can be no assurance that this stability will continue in the future. The departure of one of a strategy's portfolio managers could cause clients to withdraw funds from the strategy, which would reduce our assets under management, our investment management and other fees and, if we were not able to reduce our expenses sufficiently, our net income, and these reductions could be material to our business. The departure of one of a strategy's portfolio managers also could cause clients or investors to refrain from allocating additional funds to the strategy or delay such allocation of additional funds until a sufficient track record under a new portfolio manager or managers has been established. This would have a negative effect on the future growth of our assets under management and, therefore, our results of operations.

We depend on the contributions of our senior management team led by Richard R. Hough, our Chairman and Chief Executive Officer, as well as other members of our senior management team. In addition, our senior marketing and client service personnel have direct contact with our clients and their consultants and advisors and other key individuals within each of our distribution channels. The loss of any of these key professionals could limit our ability to successfully execute our business strategy, prevent us from sustaining the historically strong investment performance and adversely affect our ability to retain or attract client assets.

If any member of our senior management or a key investment professional were to join a competitor or form a competing company, some of our current clients or other prominent members of the investing community could choose to invest with that competitor rather than us

Certain of our investment or management professionals have resigned and joined a competitor, and others may resign at any time, join our competitors or form competing companies. Although the unvested shares of Class A common stock and Class B units held by our principals are subject to forfeiture, and the vested shares of Class A common stock and Class B units held by our principals are subject to repurchase, if the principal voluntarily resigns or retires and competes with us while employed or during the 12-month period following termination of employment, these forfeiture and repurchase provisions may not be enforceable or may not be enforceable to their full extent. We do not carry "key man" insurance on any of our key investment professionals that would provide us with proceeds in the event of the death or disability of any of the key members of our investment or management teams.

The professional reputations, expertise in investing and client relationships of our senior management and key investment professionals are important elements to executing our business strategy and attracting and retaining clients. Accordingly, the retention of our senior management and key investment professionals is a key element to our future success. There is no guarantee that they will not resign, join our competitors or form a competing company. The terms of the second amended and restated limited partnership agreement of Silvercrest L.P. restrict each of the principals of Silvercrest L.P. from soliciting our clients or other employees during the term of their employment with us and for 18 months thereafter. In addition to the legal rights and remedies available to us to enforce these restrictive covenants, the penalty for a breach of these restrictive covenants or, if a principal voluntarily resigns or retires from our company, for competing with us during the 12-month period following termination of employment, will be the forfeiture of all of the unvested shares of Class A common stock and Class B units of the offending party and his or her permitted transferees and, at the option of Silvercrest L.P., the required sale to Silvercrest L.P. of all of the vested Class B units of the offending party and his or her permitted transferees at a purchase price equal to the lesser of (i) the aggregate capital account balance of the offending party and his or her permitted transferees in Silvercrest L.P. and (ii) the purchase price paid by the offending party to first acquire the Class B units, and, at our option, the required sale to us of all of the Class A common stock collectively held by the offending party and his or her permitted transferees at a purchase price equal to the purchase price paid by the offending party to first acquire the Class B units for which such shares of Class A common stock had been exchanged. Although we also would likely seek specific performance of these restrictive covenants, there can be no assurance that we would be successful in obtaining this relief. Further, after this post-employment restrictive period, we will not be able to prohibit a departed professional from soliciting our clients or employees. If any of our principals were to join a competitor or form a competing company, some of our current clients or other prominent members of the investing community could choose to invest with that competitor rather than us or otherwise withdraw assets from our company which could have a negative impact on our results of operations.

Competition for qualified investment, management and marketing and client service professionals is intense and we may fail to successfully attract and retain qualified personnel in the future.

Our ability to attract and retain qualified personnel will depend heavily on the amount and structure of compensation and opportunities for equity ownership we offer. Historically we have offered key employees equity ownership through interests in Silvercrest L.P. Those key employees who are currently limited partners of Silvercrest L.P. hold these interests in the form of Class B units. We expect our compensation structure to include a combination of cash and equity-based incentives as appropriate. Although we intend for overall compensation levels to remain commensurate with amounts paid to our key employees in the past, we may not be successful in designing and implementing an attractive compensation model. Any cost-reduction initiative or adjustments or reductions to compensation could negatively impact our ability to retain key personnel. In addition, changes to our management structure, corporate culture and corporate governance arrangements, including the changes associated with, and resulting from, our reorganization and becoming a public company, could negatively impact our ability to retain key personnel. If we are unable to retain key personnel, our results of operations may be negatively affected.

Risks Related to the Regulatory Environment in Which We Operate

We are subject to extensive regulation that imposes numerous obligations on our business.

We are subject to extensive regulation in the United States, primarily at the federal level, including regulation by the SEC under the Advisers Act, by the CFTC, and by the National Futures Association, or the NFA, under the Commodity Exchange Act, by the U.S. Department of Labor under ERISA, and Nasdaq. The Advisers Act and the Commodity Exchange Act impose numerous obligations on us including advertising, recordkeeping and operating requirements, disclosure obligations and prohibitions on fraudulent activities. In addition, we regularly rely on exemptions from various requirements of the Securities Act of 1933, as amended, or the Securities Act, the Exchange Act, the Investment Company Act of 1940, as amended, or the Investment Company Act, and the Employee Retirement Income Security Act of 1974, or ERISA. These exemptions are sometimes highly complex and may in certain circumstances depend on compliance by third parties whom we do not control. If for any reason these exemptions were to be revoked or challenged or otherwise become unavailable to us, we could be subject to regulatory action or third-party claims, and our business could be materially and adversely affected.

In the future, we may further expand our business outside of the United States in such a way or to such an extent that we may be required to register with additional foreign regulatory agencies or otherwise comply with additional non-U.S. laws and regulations that do not currently apply to us and with respect to which we do not have compliance experience. Our lack of experience in complying with any such non-U.S. laws and regulations may increase our risk of becoming party to litigation and subject to regulatory actions.

Our business is highly regulated in the United States, and has seen a significant increase of regulatory oversight in recent years. Some of the regulations adopted in recent years, as well as proposed regulations that may be adopted are focused directly on the investment management industry, while others broadly impact our industry.

While we do not at this time believe that the Dodd-Frank Act will cause us to reconsider our basic strategy, it does appear that certain provisions will, and other provisions may, increase regulatory burdens related to compliance costs. The scope of many provisions of the Dodd-Frank Act have been, or will be, determined by implementing regulations, some of which will require lengthy proposal and promulgation periods.

Pursuant to the mandate of the Dodd-Frank Act, the SEC and the CFTC have adopted certain reporting requirements that require us to report certain information about a number of our private funds, commodity pools and commodity trading advisers, including regulations promulgated under the authority given to the SEC and CFTC under Sections 404 and 406 of the Dodd-Frank Act requiring a Form-PF and/or a CTA-PQR and CTA-PR to be filed by us. These filings have required and will continue to require investments in people and systems to assure timely and accurate reporting. Further, we will need to monitor compliance with new SEC and CFTC rules concerning swaps and other derivatives including, among other things, designated trading venues, mandated central clearing arrangements, and other conduct requirements.

Pursuant to the mandate of the Dodd-Frank Act, the SEC have also adopted amendments to Rule 506 of Regulation D under the Securities Act ("Rule 506") that disqualify issuers, such as our funds, from relying on the exemption from registration provided by Rule 506 in connection with a securities offering structured as a private placement if any "covered persons" are deemed to be "bad actors." Specifically, an issuer generally will be precluded from conducting offerings that rely on the registration exemption provided by Rule 506 if a "covered person" has been subject to a relevant criminal conviction, regulatory or court order or other disqualifying event that occurred on or after September 23, 2013. For these purposes, the "covered persons" of an issuer include directors, certain officers, various entities affiliated with the issuer, solicitors and promoters of the issuer and 20% beneficial owners of the issuer's voting securities. If any covered person is subject to a disqualifying event, one or more of our private funds could lose the ability to raise capital in a Rule 506 offering. If one or more of our funds were to lose the ability to rely on the Rule 506 exemption, it could adversely affect our business, financial condition or results of operations.

The Dodd-Frank Act will affect a broad range of market participants with whom we interact or may interact. Regulatory changes that will affect other market participants are likely to change the way in which we conduct business with our counterparties. Although many aspects of the Dodd-Frank Act have been implemented, there remains significant uncertainty regarding implementation of other aspects of the Dodd-Frank Act, and its impact on the investment management industry and us cannot be predicted at this time but will continue to be a risk for our business.

Accordingly, we face the risk of significant intervention by regulatory authorities, including extended investigation and surveillance activity, adoption of costly or restrictive new regulations and judicial or administrative proceedings that may result in substantial penalties. Among other things, we could be fined or be prohibited from engaging in some of our business activities. The requirements imposed by our regulators, other than the Exchange Act and the Nasdaq rules, are generally designed to ensure the integrity of the financial markets and to protect clients and other third parties who deal with us, and are generally not designed to protect our stockholders. Consequently, these regulations often serve to limit our activities, including through net capital, customer protection and market conduct requirements. Moreover, recent extreme volatility events in the U.S. equities markets have led to heightened scrutiny of sophisticated trading technology and execution methods.

The regulatory environment in which we operate is subject to continuous change, and regulatory developments designed to increase oversight may adversely affect our business.

The legislative and regulatory environment in which we operate has undergone significant changes in the recent past, including additional filings with the SEC and the CFTC required by investment advisors, which have resulted in increased costs to the Company. We believe that significant regulatory changes in our industry are likely to continue, which is likely to subject industry participants to additional, more costly and generally more detailed regulation. New laws or regulations, or changes in the enforcement of existing laws or regulations, applicable to us and our clients may adversely affect our business. Our ability to function in this environment will depend on our ability to monitor and promptly react to legislative and regulatory changes. There have been a number of highly publicized regulatory inquiries that have focused on the investment management industry. These inquiries already have resulted in increased scrutiny of the industry and new rules and regulations for investment advisers. This regulatory scrutiny may limit our ability to engage in certain activities that might be beneficial to our stockholders.

In addition, acts of serious fraud in the investment management industry and perceived lapses in regulatory oversight, U.S. and non-U.S. governmental and regulatory authorities may increase regulatory oversight of our businesses. We may be adversely affected as a result of new or revised legislation or regulations imposed by the SEC, the CFTC, other U.S. or non-U.S. governmental regulatory authorities or self-regulatory organizations that supervise the financial markets. We also may be adversely affected by changes in the interpretation or enforcement of existing laws and rules by these governmental authorities and self-regulatory organizations, as well as by U.S. and non-U.S. courts. It is impossible to determine the extent of the impact of any new laws, regulations or initiatives that may be proposed on us or the markets in which we trade, or whether any of the proposals will become law. Compliance with any new laws or regulations could add to our compliance burden and costs and affect the manner in which we conduct business.

We could be subject to regulatory investigations, which could harm our reputation and cause our funds to lose existing investors or us to lose existing accounts or fail to attract new investors or accounts.

The failure by us to comply with applicable laws or regulations could result in fines, suspensions of individual employees or other sanctions. Even if an investigation or proceeding did not result in a fine or sanction or the fine or sanction imposed against us or our employees by a regulator were small in monetary amount, the adverse publicity relating to an investigation, proceeding or imposition of these fines or sanctions could harm our reputation and cause our funds to lose existing investors or us to lose existing accounts or fail to attract new investors or accounts.

Failure to comply with "pay to play" regulations implemented by the SEC and certain states, and changes to the "pay to play" regulatory regimes, could adversely affect our business.

The SEC and several states have initiated investigations alleging that certain private equity firms and hedge funds or agents acting on their behalf have paid money to current or former government officials or their associates in exchange for improperly soliciting contracts with state pension funds. The SEC has also recently initiated a similar investigation into contracts awarded by sovereign wealth funds. The SEC approved Rule 206(4)-5 under the Advisers Act regarding "pay to play" practices by investment advisers involving campaign contributions and other payments to government officials able to exert influence on potential government entity clients. Among other restrictions, the rule prohibits investment advisers from providing advisory services for compensation to a government entity for two years, subject to very limited exceptions, after the investment adviser, its senior executives or its personnel involved in soliciting investments from government entities have made contributions to certain candidates and officials in a position to influence the hiring of an investment adviser by such government entity. Advisers are required to implement compliance policies designed, among other matters, to track contributions by certain of the adviser's employees and engagements of third parties that solicit government entities (and political action committees controlled by such persons) and to keep certain records in order to enable the SEC to determine compliance with the rule. Additionally, California enacted legislation that requires placement agents (including in certain cases employees of investment managers) who solicit funds from California state retirement systems, such as the California Public Employees' Retirement System and the California State Teachers' Retirement System, to register as lobbyists, thereby becoming subject to increased reporting requirements and prohibited from receiving contingent compensation for soliciting investments from California state retirement systems. There also has been similar rulemaking in New York and other states. Such additional regulations may require the attention of senior management and may result in fines if any of our funds are deemed to have violated any regulations, thereby imposing additional expenses on us. Any failure on our part to comply with these rules could cause us to lose compensation for our advisory services or expose us to significant penalties and reputational damage.

Risks Related to Our Growth

Our efforts to establish new investment teams and strategies may be unsuccessful and could negatively impact our results of operations and our reputation.

As part of our growth strategy, we may seek to take advantage of opportunities to add new investment teams that invest in a way that is consistent with our philosophy of offering high value-added investment strategies. To the extent we are unable to recruit and retain investment teams that will complement our existing business model, we may not be successful in further diversifying our investment strategies and client assets, any of which could have a material adverse effect on our business and future prospects. In addition, the costs associated with establishing a new team and investment strategy initially will exceed the revenues they generate. If any such new strategies perform poorly and fail to attract sufficient assets to manage, our results of operations will be negatively impacted. A new strategy's poor performance also may negatively impact our reputation and the reputation of our other investment strategies within the investment community.

We may enter into new lines of business, make strategic investments or acquisitions or enter into joint ventures, each of which may result in additional risks and uncertainties for our business.

The second amended and restated limited partnership agreement of Silvercrest L.P. permits us to enter into new lines of business, make future strategic investments or acquisitions and enter into joint ventures. As we have in the past, and subject to market conditions, we may grow our business through increasing assets under management in existing investment strategies, pursue new investment strategies, which may be similar or complementary to our existing strategies or be wholly new initiatives, consummating acquisitions of other investment advisers or entering into joint ventures.

To the extent we make strategic investments or acquisitions, enter into strategic relationships or joint ventures or enter into new lines of business, we will face numerous risks and uncertainties, including risks associated with the required investment of capital and other resources and with combining or integrating operational and management systems and controls and managing potential conflicts. Entry into certain lines of business may subject us to new laws and regulations with which we are not familiar, or from which we are currently exempt, and may lead to increased litigation and regulatory risk. If a new business generates insufficient revenues, or produces investment losses, or if we are unable to efficiently manage our expanded operations, our results of operations will be adversely affected, and our reputation and business may be harmed. In the case of joint ventures, we are subject to additional risks and uncertainties in that we may be dependent upon, and subject to liability, losses or reputational damage relating to, systems, controls and personnel that are not under our control.

We may be unable to successfully execute strategic investments or acquisitions or enter into joint ventures, and we may fail to successfully integrate and operate new investment teams, which could limit our ability to grow assets under management and adversely affect our results of operations.

Although we periodically consider strategic investments or acquisitions as part of our growth strategy, we have not at this time entered into any binding agreements with respect to any strategic investments or acquisitions or any strategic relationships or joint ventures and we cannot assure you that we will actually make any additional acquisitions. Our ability to execute our acquisition strategy will depend on our ability to identify new lines of businesses or new investment teams that meet our investment criteria and to successfully negotiate with the owners/managers who may not wish to give up control of the target fund general partner or managing member, as the case may be. We cannot be certain that we will be successful in finding new investment teams or investing in new lines of business or that they will have favorable operating results following our acquisitions.

Moreover, our future acquisition strategies may focus on privately-held asset managers that pursue single strategy specialized investments. This approach presents challenges, including the lack of publicly available information, and greater risks than are generally associated with transactions with more traditional asset managers. The asset managers that we may acquire and their financial information may not be subject to the reporting requirements and other rules that govern public companies, including the Sarbanes-Oxley Act of 2002, or Sarbanes-Oxley. Moreover, such asset managers may not be subject to regulation under the Advisers Act and/or the Commodity Exchange Act at the time we acquire them. As a result, such asset managers could be more susceptible to irregular accounting or fraudulent practices. The targets we seek to acquire in the future may have shorter operating histories than us on which to estimate future performance and may not have significant or any operating revenues. They also may have a lower capitalization and fewer resources (including cash) and be more vulnerable to failure than traditional asset managers. We will be required to rely on the ability of the professionals employed by us to obtain adequate information to evaluate the manager affiliates we seek to acquire.

In addition, our ability to acquire asset managers on favorable terms and successfully integrate and operate them is subject to the following significant risks:

- · we may acquire asset managers that are not accretive to our financial results upon acquisition, and we may not successfully manage acquired funds to meet our expectations;
- we may be unable to generate sufficient management fees from operations or obtain the necessary debt or equity financing to consummate an acquisition on favorable terms or at all;
- · agreements for the acquisition of such asset managers will typically be subject to customary conditions to closing, including satisfactory completion of due diligence investigations and negotiation of ancillary documentation, and we may spend significant time and money on potential acquisitions that we do not consummate;
- the process of acquiring or pursuing the acquisition of such asset managers may divert the attention of our management team from the operations of our business and our initial funds;
- we will need to attract, hire, train, supervise and manage new employees as a result of the acquisitions of asset managers;
- · we may acquire such asset managers without any recourse, or with only limited recourse, for liabilities, whether known or unknown, such as claims against the former owners of the asset managers and claims for indemnification by the asset managers, limited partners and others indemnified by the former owners of the managers of the funds; and
- we may be unable to quickly and efficiently integrate new acquisitions into our existing operations.

If we cannot complete acquisitions of such asset managers on favorable terms, or integrate or operate new investment teams to meet our goals or expectations, our financial condition, results of operations, cash flows, trading price of our common stock and ability to satisfy any debt service obligations and to pay distributions could be adversely affected. Additionally, any acquisitions that we make generally will not be subject to our stockholders' consent. These factors increase the risk of investing in our Class A common stock.

The due diligence process that we undertake in connection with strategic investments or acquisitions or entry into joint ventures may not reveal all facts that may be relevant in connection with an investment, which could subject us to unknown liabilities.

In connection with strategic investments, acquisitions or entry into joint ventures, we conduct due diligence that we deem reasonable and appropriate based on the facts and circumstances applicable to such investments, acquisitions or joint ventures and expect to use our resources and oversight to enhance the risk management functions and diligence of our business and any investments going forward. When conducting due diligence, we have been required and will be required to evaluate important and complex business, financial, tax, accounting and legal issues. Outside consultants, legal advisers, accountants and investment banks may be involved in the due diligence process in the future in varying degrees depending on the type of investment. When conducting due diligence and making an assessment regarding a strategic investment, acquisition or joint venture, we have and will continue to rely on the resources available to us, including information provided by the target of the strategic investment, acquisition or joint venture, in some circumstances, third-party investigations. The due diligence investigations that we have carried out or will carry out with respect to any strategic investment, acquisition or joint venture may not reveal or highlight all relevant facts that may be necessary or helpful in evaluating the strategic investment, acquisition or joint venture, which could subject us to unknown liabilities that could adversely affect our profitability, financial condition and results of operations. Moreover, such investigations will not necessarily result in the strategic investment, acquisition or joint venture being successful.

Risk Related Generally to our Business

Our failure to comply with investment guidelines set by our clients and limitations imposed by applicable law could result in damage awards against us and a loss of our assets under management, either of which could adversely affect our results of operations or financial condition.

Certain clients who retain us to manage assets on their behalf specify guidelines regarding investment allocation and strategy that we are required to follow in managing their portfolios. In addition, the boards of mutual funds we sub-advise generally establish similar guidelines regarding the investment of assets in those funds. We are also required to invest the mutual funds' assets in accordance with limitations under the Investment Company Act, and applicable provisions of the Internal Revenue Code. Our failure to comply with any of these guidelines and other limitations could result in losses to clients which, depending on the circumstances, could result in our obligation to make clients whole for such losses. If we believed that the circumstances did not justify a reimbursement, or clients believed the reimbursement we offered was insufficient, they could seek to recover damages from us, withdraw assets from our management or terminate their investment advisory agreement with us. Any of these events could harm our reputation and adversely affect our business.

Operational risks, including the threat of cyber attacks, may disrupt our business, breach our clients' security, result in losses or limit our growth.

We are heavily dependent on the capacity and reliability of the communications, information and technology systems supporting our operations, whether developed, owned and operated by us or by third parties. Operational risks, such as trading or operational errors or interruption of our financial, accounting, trading, compliance and other data processing systems, whether caused by the failure to prevent or mitigate data loss or other security breaches, or other cyber security threats or attacks, including breaches of our vendors' technology and systems, fire or other natural disaster, power or telecommunications failure, act of terrorism or war or otherwise, could result in a disruption of our business, liability to clients, regulatory intervention or reputational damage, and thus have a material adverse effect on our business. Some types of operational risks, including, for example, trading errors, may be increased in periods of increased volatility, which can magnify the cost of an error. Cyber security risks relating to our business primarily involve the potential security breaches of our clients' personal and financial information and illegal use thereof through system-wide "hacking" or other means. While we have never had any cyber security threat or attack on our technology systems, this may occur in the future.

Although we have back-up systems and cyber security and consumer protection measures in place, our back-up procedures, cyber defenses and capabilities in the event of a failure, interruption, or breach of security may not be adequate. Insurance and other safeguards we use may not be available or may only partially reimburse us for our losses related to operational failures or cyber attacks. In addition, we may choose to reimburse a client in the event of a trading error or under other circumstances, even if we are not legally required to do so, and any such reimbursements could adversely affect our results of operations.

As a public company and as our client base, number of investment strategies and/or physical locations increase, developing and maintaining our operational systems and infrastructure and protecting our systems from cyber security attacks and threats may become increasingly challenging and costly, which could constrain our ability to expand our businesses. Any upgrades or expansions to our operations and/or technology to accommodate increased volumes of transactions or otherwise may require significant expenditures and may increase the probability that we will suffer system interruptions and failures. We also depend substantially on our New York office where a majority of our employees, administration and technology resources are located, for the continued operation of our business. Any significant disruption to that office could have a material adverse effect on us.

Improper disclosure of personal data could result in liability and harm our reputation.

We and our service providers store and process personal client information. It is possible that the security controls, training and other processes with respect to personal data may not prevent the improper disclosure of client information. Such disclosure could harm our reputation as well and subject us to liability, resulting in increased costs or loss of revenue.

Employee misconduct could expose us to significant legal liability and reputational harm.

We are vulnerable to reputational harm because we operate in an industry in which personal relationships, integrity and the confidence of our clients are of critical importance. Our employees could engage in misconduct that adversely affects our business. For example, if an employee were to engage in illegal or suspicious activities, we could be subject to regulatory sanctions and suffer serious harm to our reputation (as a consequence of the negative perception resulting from such activities), financial position, client relationships and ability to attract new clients.

Our business often requires that we deal with confidential information. If our employees were to improperly use or disclose this information, even if inadvertently, we could be subject to legal action and suffer serious harm to our reputation, financial position and current and future business relationships. It is not always possible to deter employee misconduct, and the precautions we take to detect and prevent this activity may not always be effective. In addition, the SEC has increased its scrutiny of the use of non-public information obtained from corporate insiders by professional investors. Misconduct by our employees, or even unsubstantiated allegations of misconduct, could result in an adverse effect on our reputation and our business.

Failure to properly address conflicts of interest could harm our reputation, business and results of operations.

As we expand the scope of our business and our client base, we must continue to monitor and address any conflicts between our interests and those of our clients. The SEC and other regulators have increased their scrutiny of potential conflicts of interest, and we have implemented procedures and controls that we believe are reasonably designed to address these issues. However, appropriately dealing with conflicts of interest is complex, and if we fail, or appear to fail, to deal appropriately with conflicts of interest, we could face reputational damage, litigation or regulatory proceedings or penalties, any of which may adversely affect our results of operations.

We provide a broad range of services to Silvercrest funds and family office services, which may expose us to liability.

We provide a broad range of administrative services to the management of certain of our company's funds of funds and other investment funds, or collectively, the Silvercrest Funds, including preparation or supervision of the preparation of some of the Silvercrest Funds' regulatory filings, provision of shareholder services and communications, accounting services including the supervision of the activities of Silvercrest Funds' accounting services providers in the calculation of the funds' net asset values, supervision of the preparation of Silvercrest Funds' financial statements and coordination of the audits of those financial statements, tax services, including supervision of tax return preparation and supervision of the work of Silvercrest Funds' other service providers. If it were determined that the Silvercrest Funds failed to comply with applicable regulatory requirements as a result of action or failure to act by our employees, we could be responsible for losses suffered or penalties imposed.

We also provide a range of family office services, in addition to investment management services, to some of our clients, including philanthropic, estate and wealth planning services, tax planning and preparation, financial statement, bill paying and record keeping services, bank loan arrangement and payment services and property and casualty insurance review. If we fail to perform these services properly, we could incur costs and reputational harm for which we might be liable. Further, we could have penalties imposed on us, be required to pay fines or be subject to private litigation, any of which could decrease our future income, or negatively affect our current business or our future growth prospects.

The investment management industry faces substantial litigation risks that could have a material adverse effect on our business, financial condition or results of operations or cause significant reputational harm to us.

We depend to a large extent on our network of relationships and on our reputation in order to attract and retain client assets. We make investment decisions on behalf of our clients that could result in substantial losses to them. If our clients suffer significant losses, or are otherwise dissatisfied with our services, we could be subject to the risk of legal liabilities or actions alleging negligent misconduct, breach of fiduciary duty, breach of contract, unjust enrichment and/or fraud. These risks are often difficult to assess or quantify and their existence and magnitude often remain unknown for substantial periods of time, even after an action has been commenced. We may incur significant legal expenses in defending against litigation commenced by a client or regulatory authority. Substantial legal liability or significant regulatory action against us could have a material adverse effect on our business, financial condition or results of operations or cause significant reputational harm to us.

The investment management industry is intensely competitive.

The investment management industry is intensely competitive, with competition based on a variety of factors, including investment performance, investment management fee rates, continuity of investment professionals and client relationships, the quality of services provided to clients, reputation, continuity of selling arrangements with intermediaries and differentiated products. A number of factors, including the following, serve to increase our competitive risks:

- · a number of our competitors have greater financial, technical, marketing, name recognition and other resources and more personnel than we do;
- · potential competitors have a relatively low cost of entering the investment management industry;
- the recent trend toward consolidation in the investment management industry and the securities business in general, has served to increase the size and strength of a number of our competitors;
- · some investors may prefer to invest with an investment manager that is not publicly traded based on the perception that a publicly traded asset manager may focus on the manager's own growth to the detriment of investment performance for clients:
- · some competitors may invest according to different investment styles or in alternative asset classes that the markets may perceive as more attractive than the investment strategies we offer;
- other industry participants, hedge funds and alternative asset managers may seek to recruit our investment professionals; and
- · some competitors charge lower fees for their investment services than we do.

If we are unable to compete effectively, our results of operations may be materially adversely affected.

Reductions in business sourced through third-party distribution channels, or their poor reviews of us or our products, could materially reduce our revenue and ability to attract new clients.

Accounts sourced through consultant-led searches have been, and may continue to be, a major component of our future growth. We also have accessed the high-net-worth segment of the investing community through relationships with well-respected wealth advisers who use our investment strategies in investment programs they construct for their clients. As of December 31, 2015 we had approximately \$2.2 billion in assets under management from third party distribution channels, which constituted approximately 12.7% of our total assets under management. If we fail to successfully maintain these third-party distribution channels, our business could be materially adversely affected. In addition, many of these parties review and evaluate our products and our organization. Poor reviews or evaluations of either the particular product or of us may result in client withdrawals or may impact our ability to attract new assets through such intermediaries.

The significant growth we have experienced may be difficult to sustain.

Our assets under management have increased from \$7.8 billion as of December 31, 2006 to \$18.1 billion as of December 31, 2015. The absolute measure of our assets under management represents a significant rate of growth that may be difficult to sustain. The growth of our business will depend on, among other things, our ability to retain key investment professionals, to devote sufficient resources to maintaining existing investment strategies and to selectively develop new investment strategies. Our business growth also will depend on our success in achieving superior investment performance from our investment strategies, as well as our ability to maintain and extend our distribution capabilities, to deal with changing market conditions, to maintain adequate financial and business controls and to comply with new legal and regulatory requirements arising in response to both the increased sophistication of the investment management industry and the significant market and economic events of the last few years. If we believe that in order to continue to produce attractive returns from some or all of our investment strategies we should limit the growth of those strategies, we have in the past chosen, and in the future may choose, to limit or close access to those strategies to some or most categories of new investors or clients or otherwise take action to slow the flow of assets into those strategies.

In addition, we expect there to be significant demand on our infrastructure and investment teams and we may not be able to manage our growing business effectively or be able to sustain the level of growth we have achieved historically, and any failure to do so could adversely affect our ability to generate revenue and control our expenses.

A change of control could result in termination of our sub-investment advisory and investment advisory agreements.

Pursuant to the Advisers Act, each of our investment advisory agreements for the separate accounts we manage may not be assigned without the consent of the client. In addition, under the Investment Company Act, each of the investment advisory agreements with SEC registered mutual funds that we sub-advise automatically terminates in the event of its assignment. A sale of a controlling block of our voting securities and certain other transactions would be deemed an "assignment" pursuant to the Advisers Act and the Investment Company Act. Such an assignment may be deemed to occur in the event that the holders of the Class B units of Silvercrest L.P. exchange enough of their Class B units for shares of our Class A common stock and dispose of such shares of Class A common stock such that they no longer own a controlling interest in us, even if no other person or group acquires a controlling interest. If such a deemed assignment occurs, there can be no assurance that we will be able to obtain the necessary consents from our clients and, unless the necessary approvals and consents are obtained, the deemed assignment could adversely affect our ability to continue managing client accounts, resulting in the loss of assets under management and a corresponding loss of revenue.

If our techniques for managing risk are ineffective, we may be exposed to material unanticipated losses.

In order to manage the significant risks inherent in our business, we must maintain effective policies, procedures and systems that enable us to identify, monitor and control our exposure to operational, legal and reputational risks. Our risk management methods may prove to be ineffective due to their design, implementation or insufficient scope, or as a result of the lack of adequate, accurate or timely information or otherwise. If our risk management efforts are ineffective, we could suffer losses that could have a material adverse effect on our financial condition or operating results. Additionally, we could be subject to litigation, particularly from our clients, and sanctions or fines from regulators or self-regulatory organizations. Our techniques for managing risks in client portfolios may not fully mitigate the risk exposure in all economic or market environments, or against all types of risk, including risks that we might fail to identify or anticipate.

Our reliance on prime brokers, custodians, administrators and other agents subjects us to certain risks relating to their execution of transactions and their solvency, and the failure by or insolvency of, any such person could adversely affect our business and financial performance.

Our business generally depends on the services of prime brokers, custodians, administrators and other agents to carry out securities transactions. For example, in the event of the insolvency of a prime broker and/or custodian, our funds might not be able to recover equivalent assets in full as they will rank among the prime broker's and custodian's unsecured creditors in relation to assets, which the prime broker or a custodian borrows, lends or otherwise uses. In addition, our funds' cash held with a prime broker or a custodian will not be segregated from the prime broker's or custodian's own cash, and our funds will therefore rank as unsecured creditors in relation thereto.

If we incur indebtedness or issue senior equity securities, we will be exposed to additional risks, including the typical risks associated with leverage.

The amount of leverage that we employ will depend on our board of directors' assessment of market and other factors at the time of any proposed borrowing. We may also use leverage to make certain investments. There is no assurance that a leveraging strategy will be successful. Leverage involves risks and special considerations that include the following:

- there is a likelihood of greater volatility of net asset value of our business and market price of our common stock than a comparable business without leverage;
- we will be exposed to increased risk of loss if we incur debt or issue senior equity securities to finance acquisitions or investments because a decrease in the value of our investments would have a greater negative impact on our returns, and therefore the value of our Class A common stock than if we did not use leverage;
- it is likely that such debt or equity securities will be governed by instruments containing covenants restricting our operating flexibility. These covenants may impose asset overage or investment composition requirements that are more stringent than those of our business plan and could require our business to liquidate investments at an inopportune time;
- · if we are required to pledge a substantial portion of our assets in order to obtain debt financing, it may limit our ability to enter into subsequent financings at attractive terms;
- · we, and indirectly our investors, will bear the cost of leverage, including issuance and servicing costs; and
- · any preferred, convertible or exchangeable securities that we issue may have rights, preferences and privileges more favorable than those of our common stock.

In addition, the credit facility entered into in June 2013, as explained below, by all of the subsidiaries of Silvercrest L.P. and guaranteed by Silvercrest L.P. contains financial and other restrictive covenants, including restrictions on distributions, incurrence of additional indebtedness, mergers and certain other dispositions of our business and sale of assets.

Any requirement that we sell assets at a loss to redeem or pay interest on any leverage or for other reasons would reduce our equity value and also make it difficult for our net asset value to recover. Our board of directors, in its best judgment, nevertheless may determine to use leverage if it expects that the benefits to our common stockholders of maintaining the leveraged position will outweigh the risks. General interest rate fluctuations may have a substantial negative impact on our investments and investment opportunities. In addition, an increase in interest rates would make it more expensive for us to use debt to finance these investments.

Future financings could adversely affect us and our common stockholders by diluting existing stockholders or by placing restrictions on our ability to run our business, including making distributions to unitholders.

The subsidiaries of Silvercrest L.P. entered into a credit facility in June 2013, pursuant to which the subsidiaries of Silvercrest L.P. will be able to borrow up to \$15.0 million in principal amount from time to time for working capital needs and other purposes. Although we believe that available borrowings under our new credit facility and future cash flow from operations will be sufficient to meet our working capital requirements for normal operations pursuant to our business plan, these sources of capital may not fully fund our growth strategy in the immediate future. If we decide to pursue future acquisitions, we may draw down proceeds from our existing credit facilities and then raise additional capital through the incurrence of long-term or short-term indebtedness or the issuance of additional equity securities in private or public transactions. This could result in dilution of existing common stockholders' equity positions, increased interest expense and decreased net income. In addition, significant capital requirements associated with such investments may impair our ability to make distributions to our Class A common stockholders.

Risks Related to Our Structure

The rights of holders of Class B units of Silvercrest L.P. may give rise to conflicts of interest.

As a result of our principals holding all or a portion of their ownership interests in our business through Silvercrest L.P., rather than through Silvercrest, these existing owners may have other conflicting interests with holders of our Class A common stock. For example, our principals may have different tax positions from holders of our Class A common stock which could influence their decisions regarding whether and when we should dispose of assets, whether and when we should incur new or refinance existing indebtedness, especially in light of the existence of the tax receivable agreement that was entered into in connection with our initial public offering, and whether and when our company should terminate the tax receivable agreement and accelerate its obligations thereunder. Also, the structuring of future transactions may take into consideration our principals' tax or other considerations even where no similar benefit would accrue to us.

Our ability to pay regular dividends to our stockholders is subject to the discretion of our board of directors and may be limited by our structure and applicable provisions of Delaware law.

We intend to declare cash dividends on our Class A common stock. However, our board of directors may, in its sole discretion, change the amount or frequency of dividends or discontinue the payment of dividends entirely. In addition, because of our structure, we will be dependent upon the ability of our subsidiaries to generate earnings and cash flows and distribute them to us so that we may pay dividends to our stockholders. We expect to cause Silvercrest L.P., which is a Delaware limited partnership, to make distributions to its partners, including us, in an amount sufficient for us to pay dividends. However, its ability to make such distributions will be subject to its subsidiaries' operating results, cash requirements and financial condition, the applicable provisions of Delaware law that may limit the amount of funds available for distribution to its partners, its compliance with covenants and financial ratios related to current and future indebtedness (including the credit facility entered into in June 2013 by the subsidiaries of Silvercrest L.P.), its other agreements with third parties, as well as its obligation to make tax distributions under the second amended and restated limited partnership agreement (which distributions would reduce the cash available for distributions by Silvercrest L.P. to us). As a Delaware corporation, our ability to pay cash dividends to our Class A common stockholders with the distributions received by us as general partner of Silvercrest L.P. also will be subject to the applicable provisions of Delaware law. Also, each of the companies in the corporate chain must manage its assets, liabilities and working capital in order to meet all of its cash obligations, including the payment of dividends or distributions. As a consequence of these various limitations and restrictions, we may not be able to make, or may have to reduce or eliminate, the payment of dividends on our Class A common stock. Any change in the level of our dividends or the suspension of the payment thereof could adversely affect the market price of our Class A common stock.

Our ability to pay taxes and expenses, including payments under the tax receivable agreement, may be limited by our structure.

We have no material assets other than our ownership of Class A units of Silvercrest L.P. and have no independent means of generating revenue. Silvercrest L.P. is treated as a partnership for U.S. federal income tax purposes and, as such, is not subject to U.S. federal income tax. Instead, taxable income is allocated to holders of its partnership units, including us. Accordingly, we will incur income taxes on our proportionate share of any net taxable income of Silvercrest L.P. and also will incur expenses related to our operations. Under the terms of its second amended and restated limited partnership agreement, Silvercrest L.P. is obligated to make tax distributions to holders of its partnership units, including us. In addition to tax expenses, we also will incur expenses related to our operations, including expenses under the tax receivable agreement, which we expect will be significant. We intend to cause Silvercrest L.P. to make distributions in an amount sufficient to allow us to pay our taxes and operating expenses, including any payments due under the tax receivable agreement. However, its ability to make such distributions will be subject to various limitations and restrictions as set forth in the preceding risk factor. If, as a consequence of these various limitations and restrictions, we do not have sufficient funds to pay tax or other liabilities to fund our operations, we may need to borrow funds and thus this could have a material adverse effect on our liquidity and financial condition. To the extent we are unable to make payments under the tax receivable agreement for any reason, such payments will be deferred and will accrue interest at LIBOR plus 300 basis points until paid.

We will be required to pay principals for certain tax benefits we may claim, and the amounts we may pay could be significant.

The corporate reorganization of Silvercrest L.P. resulted in favorable tax attributes for us. In addition, future exchanges of Class B units of Silvercrest L.P. held by our principals for shares of our Class A common stock are expected to produce additional favorable tax attributes for us. When we acquire Class B units from existing principals, both the existing basis and the anticipated basis adjustments are likely to increase (for tax purposes) depreciation and amortization deductions allocable to us from Silvercrest L.P. and therefore reduce the amount of income tax we would otherwise be required to pay in the future. This increase in tax basis also may decrease gain (or increase loss) on future dispositions of certain capital assets to the extent the increased tax basis is allocated to those capital assets.

The tax receivable agreement, which we entered into with our principals, generally provides for the payment by us to each of them of 85% of the amount of the cash savings, if any, in U.S. federal and state income tax that we actually realize (or are deemed to realize in certain circumstances) in periods after our initial public offering as a result of (i) any step-up in tax basis in Silvercrest L.P.'s assets resulting from (a) the purchases or exchanges of Class B units (along with the corresponding shares of our Class B common stock) for shares of our Class A common stock and (b) payments under this tax receivable agreement; (ii) certain prior distributions by Silvercrest L.P. and prior transfers or exchanges of Class B units which resulted in tax basis adjustments to the assets of Silvercrest L.P.; and (iii) tax benefits related to imputed interest deemed to be paid by us as a result of this tax receivable agreement.

We expect that the payments we will be required to make under the tax receivable agreement will be substantial. Assuming no material changes in the relevant tax law and that we earn sufficient taxable income to realize all tax benefits that are subject to the tax receivable agreement, we expect that the reduction in tax payments for us associated with (i) the purchase of Class B units from certain of the limited partners of Silvercrest L.P. with a portion of the net proceeds of our initial public offering and (ii) future exchanges of Class B units as described above would aggregate approximately \$17.3 million over a 15-year period and assuming all future exchanges or purchases, other than the purchases in connection with our initial public offering, would occur one year after our initial public offering. Under such scenario we would be required to pay the holders of Class B limited partnership units 85% of such amount, or approximately \$14.7 million, over a 15-year period. The actual amounts may materially differ from these hypothetical amounts, as potential futu re reductions in tax payments for us and tax receivable agreement payments by us will be calculated using the market value of our Class A common stock and the prevailing tax rates at the time of the exchange and will be dependent on us generating sufficient future taxable income to realize the benefit.

The actual increase in tax basis, as well as the amount and timing of any payments under this agreement, will vary depending upon a number of factors, including the timing of exchanges by principals, the price of our Class A common stock at the time of the exchange, the extent to which such exchanges are taxable, the amount and timing of the taxable income we generate in the future and the tax rate then applicable, as well as the portion of our payments under the tax receivable agreement constituting imputed interest or depreciable or amortizable basis. Payments under the tax receivable agreement will be based on the tax reporting positions that we determine. Although we are not aware of any issue that would cause the Internal Revenue Service, or the IRS, to challenge a tax basis increase or other tax attributes subject to the tax receivable agreement, we will not be reimbursed for any payments previously made under the tax receivable agreement. As a result, in certain circumstances, payments could be made under the tax receivable agreement in excess of the benefits that we actually realize in respect of the attributes to which the tax receivable agreement relates.

In certain cases, payments under the tax receivable agreement to our principals may be accelerated and/or significantly exceed the actual benefits we realize in respect of the tax attributes subject to the tax receivable agreement.

The tax receivable agreement provides that upon certain mergers, asset sales, other forms of business combinations or other changes of control, or if, at any time, we elect an early termination of the tax receivable agreement, our (or our successor's) obligations under the tax receivable agreement (with respect to all Class B units held by our principals, whether or not such Class B units have been exchanged or acquired before or after such transaction) would be based on certain assumptions, including that we would have sufficient taxable income to fully avail ourselves of the deductions arising from the increased tax deductions and tax basis and other benefits related to entering into the tax receivable agreement. As a result, (i) we could be required to make payments under the tax receivable agreement that are greater than or less than the specified percentage of the actual benefits we realize in respect of the tax attributes subject to the tax receivable agreement, and (ii) if we elect to terminate the tax receivable agreement early, we would be required to make an immediate payment equal to the present value of the anticipated future tax benefits, which payment may be made significantly in advance of the actual realization of such future benefits. In these situations, our obligations under the tax receivable agreement could have a substantial negative impact on our liquidity and could have the effect of delaying, deferring or preventing certain mergers, asset sales, other forms of business combinations or other changes of control. There can be no assurance that we will be able to finance our obligations under the tax receivable agreement. If we were to elect to terminate the tax receivable agreement, we estimate that we would be required to pay approximately \$14.7 million in the aggregate under the tax receivable agreement.

If we were deemed an investment company under the Investment Company Act as a result of our ownership interest in Silvercrest L.P., applicable restrictions could make it impractical for us to continue our business as contemplated and could have a material adverse effect on our business.

We do not believe that we are an "investment company" under the Investment Company Act. Because we, as the sole general partner of Silvercrest L.P., control and operate Silvercrest L.P., we believe that our interest in Silvercrest L.P. is not an "investment security" as that term is used in the Investment Company Act. If we were to cease participation in the management of Silvercrest L.P., our interest in Silvercrest L.P. could be deemed an "investment security" for purposes of the Investment Company Act. A person may be an "investment company" if it owns investment securities having a value exceeding 40% of the value of its total assets (exclusive of U.S. government securities and cash items). Our sole asset is our general partner interest in Silvercrest L.P. A determination that such investment was an investment security could cause us to be deemed an investment company under the Investment Company Act and to become subject to the registration and other requirements of the Investment Company Act. In addition, we do not believe that we are an investment company under Section 3(b)(1) of the Investment Company Act because we are not primarily engaged in a business that causes us to fall within the definition of "investment company." We and Silvercrest L.P. intend to conduct our operations so that we will not be deemed an investment company. However, if we were to be deemed an investment company, restrictions imposed by the Investment Company Act, including limitations on our capital structure and our ability to transact with affiliates, could make it impractical for us to continue our business as contemplated and could have a material adverse effect on our business.

Risks Related to our Common Stock

The market price and trading volume of our Class A common stock may be volatile, which could result in rapid and substantial losses for our stockholders.

The market price of our Class A common stock may be highly volatile and could be subject to wide fluctuations. Moreover, the trading volume of our Class A common stock may fluctuate and cause significant price variations to occur. If the market price of our Class A common stock declines significantly, you may be unable to sell your shares of Class A common stock at or above the price at which you purchased it, if at all. The market price of our Class A common stock may fluctuate or decline significantly in the future. Some of the factors that could negatively affect the price of our Class A common stock, or result in fluctuations in the price or trading volume of our Class A common stock, include:

- · variations in our quarterly or annual operating results;
- failure to meet the market's earnings expectations;
- · publication of research reports about us or the investment management industry, or the failure of securities analysts to continue to cover our Class A common stock:
- the public's reactions to our press releases, other public announcements and filings with the SEC;
- departures of any of our portfolio managers or members of our senior management team or additions or departures of other key personnel;
- · adverse market reaction to any indebtedness we may incur or securities we may issue in the future;
- · market and industry perception of our success, or lack thereof, in pursuing our growth strategies;
- actions by stockholders;
- strategic actions by us or our competitors, such as acquisitions or restructurings;
- · changes in market valuations of similar companies;
- · changes in our capital structure;
- actual or anticipated poor performance in one or more of the investment strategies we offer;
- · changes or proposed changes in laws or regulations, or differing interpretations thereof, affecting our business, or enforcement of these laws and regulations, or announcements relating to these matters;
- · changes in accounting standards, policies, guidance, interpretations or principles;
- adverse publicity about the investment management industry generally or as a result of specific events;
- · sales of shares of our Class A common stock by us or members of our management team;
- · litigation and governmental investigations;
- the expiration of contractual lockup agreements; and
- · changes in general market, economic and political conditions in the United States and global economies or financial markets, including those resulting from natural disasters, terrorist attacks, acts of war, and responses to such.

Future issuances and sales of our Class A common stock in the public market could lower our stock price, and any additional capital raised by us through the sale of equity or convertible securities may dilute your ownership in us.

The market price of our Class A common stock could decline as a result of sales of a large number of shares of our Class A common stock available for sale, or the perception that such sales could occur. These sales, or the possibility that these sales may occur, also may make it more difficult for us to raise additional capital by selling equity securities in the future, at a time and price that we deem appropriate.

We have 7,989,749 shares of our Class A common stock outstanding as of March 8, 2016. The shares of Class A common stock that will be issuable upon exchange of Class B units held by our principals may only be sold in the manner and at the times described in our exchange agreement with our principals. For so long as a principal remains employed by us, during any 12-month period, each principal and his permitted transferees (e.g., family trusts) may collectively exchange vested Class B units that equal 20% of the Class B units such persons collectively held at the beginning of such 12-month period, subject to certain exceptions described under the second amended and restated limited partnership agreement of Silvercrest L.P. Upon a termination of employment other than due to retirement or for cause, all Class B units held by a principal, other than those Class B units forfeited under certain circumstances, will be exchanged automatically for shares of Class A common stock. The shares of Class A common stock received upon exchange for Class B units held by our principals may be sold (i) at any time and in any manner by retired employees and employees or estates of employees terminated due to death or disability, (ii) for any principal whose employment is terminated by us without cause, in an amount equal to 50% of the total shares of Class A common stock held by the principal at the time of termination of employment less any amounts sold for taxes in each 12-month period following the 18-month anniversary of the date of termination of employment, and (iii) for any principal who voluntarily resigns his employment, in an amount equal to one-third of the total shares of Class A common stock held by the principal at the time of termination of employment less any amounts sold for taxes in each 12-month period following the 18-month anniversary of the date of resignation of employment subject to manner of sale restrictions. The estate of our former Chief Executive Officer may sell portions or all of its Class A common shares in Silvercrest in order to diversify its portfolio.

As of December 31, 2015, we have reserved for issuance 704,450 shares of our Class A common stock pursuant to, upon the exercise of options or other equity awards granted under, or upon exchange of Class B units granted under, our 2012 Equity Incentive Plan. We may increase the number of shares registered for this purpose from time to time. Once we register these additional shares, they will be able to be sold in the public market upon issuance.

We cannot predict the size of future issuances of our Class A common stock or the effect, if any, that future issuances and sales of shares of our Class A common stock may have on the market price of our Class A common stock. Sales or distributions of substantial amounts of our Class A common stock (including shares issued in connection with an acquisition), or the perception that such sales could occur, may cause the market price of our Class A common stock to decline.

We are an "emerging growth company," and any decision on our part to comply only with certain reduced disclosure requirements applicable to emerging growth companies could make our Class A common stock less attractive to investors.

We are an "emerging growth company," as defined in the Jumpstart Our Business Startups Act, or the JOBS Act, enacted in April 2012, and, for as long as we continue to be an "emerging growth company," we may take advantage of exemptions from various reporting requirements applicable to other public companies but not to "emerging growth companies," including, but not limited to, not being required to comply with the auditor attestation requirements of Section 404 of Sarbanes-Oxley, reduced disclosure obligations regarding executive compensation in our periodic reports and proxy statements, and exemptions from the requirements of holding a nonbinding advisory vote on executive compensation and shareholder approval of any golden parachute payments not previously approved. We could remain an "emerging growth company" for up to five years from the last day of the fiscal year in which our IPO closed, or until the earliest of (i) the last day of the first fiscal year in which our annual gross revenues exceed \$1 billion, (ii) the date that we become a "large accelerated filer" as defined in Rule 12b-2 under the Exchange Act, which would occur if the market value of our Class A common stock that is held by non-affiliates exceeds \$700 million as of the last business day of an issuer's most recently completed second fiscal quarter before the end of that five-year period, or (iii) the date on which we have issued more than \$1 billion in nonconvertible debt during the preceding three-year period. Investors may find our Class A common stock less attractive if we rely on these exemptions. If some investors find our Class A common stock less attractive as a result there may be a less active trading market for our Class A common stock and our stock price may be more volatile.

In addition, Section 107 of the JOBS Act also provides that an "emerging growth company" can take advantage of the extended transition period provided in Section 7(a)(2)(B) of the Securities Act for complying with new or revised accounting standards. In other words, an "emerging growth company" can delay the adoption of certain accounting standards until those standards would otherwise apply to private companies. We chose, however, to "opt out" of such extended transition period, and as a result, we will comply with new or revised accounting standards on the relevant dates on which adoption of such standards is required for non-emerging growth companies. Section 107 of the JOBS Act provides that our decision to opt out of the extended transition period for complying with new or revised accounting standards is irrevocable.

The requirements of being a public company may strain our resources and distract our management, which could make it difficult to manage our business, particularly after we are no longer an "emerging growth company."

As a public company, we are required to comply with various regulatory and reporting requirements, including those required by the SEC. Complying with these reporting and other regulatory requirements is time-consuming and results in increased costs to us and could have a negative effect on our business, results of operations and financial condition. As a public company, we are subject to the reporting requirements of the Exchange Act and requirements of Sarbanes Oxley. These requirements may place a strain on our systems and resources. The Exchange Act requires that we file annual, quarterly and current reports with respect to our business and financial condition. Sarbanes Oxley requires that we maintain effective disclosure controls and procedures and internal controls over financial reporting. To maintain and improve the effectiveness of our disclosure controls and procedures, we need to commit significant resources, hire additional staff and provide additional management oversight. We have implemented additional procedures and processes for the purpose of addressing the standards and requirements applicable to public companies. Sustaining our growth also will require us to commit additional management, operational and financial resources to identify new professionals to join our company and to maintain appropriate operational and financial systems to adequately support our expansion. In addition, as a public company, we have enhanced our investor relations, legal and corporate communications functions. All of these activities and additional efforts may increase our costs, strain our resources and divert management's attention from other business concerns, which could have a material adverse effect on our business, financial condition, results of operations and cash flows.

As an "emerging growth company" as defined in the JOBS Act, we will take advantage of certain temporary exemptions from various reporting requirements, including, but not limited to, not being required to comply with the auditor attestation requirements of Section 404 of Sarbanes Oxley (and rules and regulations of the SEC thereunder, which we refer to as Section 404) and reduced disclosure obligations regarding executive compensation in our periodic reports and proxy statements. When these exemptions cease to apply, we expect to incur additional expenses and devote increased management effort toward ensuring compliance with them. We cannot predict or estimate the amount of additional costs we may incur as a result of becoming a public company or the timing of such costs.

You may experience dilution in the future.

You will experience further dilution upon the issuance of restricted Class B units or restricted shares of our Class A common stock, or upon the grant of options or other equity awards to purchase Class B units or shares of our Class A common stock, in each case under our 2012 Equity Incentive Plan.

Anti-takeover provisions in our second amended and restated certificate of incorporation and amended and restated bylaws could discourage a change of control that our stockholders may favor, which also could adversely affect the market price of our Class A common stock.

Provisions in our second amended and restated certificate of incorporation and amended and restated bylaws may make it more difficult and expensive for a third party to acquire control of us, even if a change of control would be beneficial to our stockholders. For example, our second amended and restated certificate of incorporation authorizes our board of directors to issue up to 10,000,000 shares of our preferred stock and to designate the rights, preferences, privileges and restrictions of unissued series of our preferred stock, each without any vote or action by our stockholders. We could issue a series of preferred stock to impede the consummation of a merger, tender offer or other takeover attempt. In addition, our second amended and restated certificate of incorporation will provide that our board of directors is classified into three classes of directors. The anti-takeover provisions in our second amended and restated certificate of incorporation and bylaws may impede takeover attempts, or other transactions, that may be in the best interests of our stockholders and, in particular, our Class A stockholders.

For example, our stockholders are unable to take any action by written consent, call a special meeting or require our board to call a special meeting, each of which impedes stockholders' ability to take certain actions related to takeovers. In addition, the advance notice requirements in our amended and restated bylaws hinder a stockholder's ability to bring matters before the board, in particular matters relating to a change in control, due to the 90-day notice period required before any action may be requested in some circumstances.

Our second amended and restated certificate of incorporation and amended and restated bylaws also grant the board the power to increase the authorized number of directors without stockholder consent, by resolution adopted by the affirmative vote of a majority of the entire board, thus preventing a stockholder from being able to control the board and its decisions. Similarly, the board has the sole ability to fill newly created directorships. Further, while any director or the whole board may only be removed for cause by the vote of the holders of a majority of the shares of common stock and preferred stock, there is no power of stockholders to remove a director without cause. Our board also has the power to adopt, amend or repeal the bylaws, subject only to such limitation, if any, as may from time to time be imposed by law or by the bylaws, while stockholder action to adopt, amend or repeal the bylaws requires a vote of 66 2/3% of the outstanding common stock. Many of these provisions could hinder stockholders' ability to consummate certain transactions that may benefit our business and the price of our common stock.

Moreover, the market price of our Class A common stock could be adversely affected to the extent that provisions of our second amended and restated certificate of incorporation and amended and restated bylaws discourage potential takeover attempts, or other transactions, that our stockholders may favor.

If securities or industry analysts do not publish research or publish inaccurate or unfavorable research about our business, our stock price and trading volume could decline.

The trading market for our Class A common stock depends in part on the research and reports that securities or industry analysts publish about us or our business. If one or more of the analysts who covers us downgrades our stock or publishes inaccurate or unfavorable research about our business, our stock price would likely decline. If one or more of these analysts ceases coverage of us or fails to publish reports on us regularly, demand for our stock could decrease, which could cause our stock price and trading volume to decline.

Item 1B. Unresolved Staff Comments.

None.

Item 2. Properties.

Our corporate headquarters are located at 1330 Avenue of the Americas, 38th Floor, New York, New York 10019, where we occupy approximately 41,000 square feet of space under a lease, the extended terms of which expire on September 30, 2028. We also lease space for our other six offices. We believe our current facilities are adequate for our current needs and that suitable additional space will be available as and when needed.

Item 3. Legal Proceedings.

We are, and will continue to be, subject to litigation from time to time in the ordinary course of business. Currently, there are no material legal proceedings pending or threatened against us.

PART II

Item 5. Market for Registrant's Common Equity, Related Stockholder Matters and Issuer Purchases of Equity Securities

Our Class A common stock has been listed on The Nasdaq Global Market under the symbol "SAMG" since June 27, 2013. Prior to June 27, 2013, there was no established public trading market for our Class A common stock. Our Class B common stock is not listed on The Nasdaq Global Market and there is no established trading market for such shares.

The following table presents information on the high and low sales prices per share as reported on The Nasdaq Global Market for our Class A common stock for the periods indicated and dividends declared during such periods:

		2015	
	High	Low	Dividends Declared Per Share
First Quarter	\$ 15.60	\$ 13.00	\$ 0.12
Second Quarter	\$ 16.14	\$ 12.56	\$ 0.12
Third Quarter	\$ 14.91	\$ 10.19	\$ 0.12
Fourth Quarter	\$ 12.98	\$ 10.70	\$ 0.12
		2014	
	High	Low	Dividends Declared Per Share
First Quarter	\$ 18.97	\$ 14.51	\$ 0.12
Second Quarter	\$ 19.94	\$ 15.68	\$ 0.12
Third Quarter	\$ 17.49	\$ 13.50	\$ 0.12
Fourth Quarter	\$ 16.07	\$ 12.47	\$ 0.12

No purchases of our Class A common stock were made by us or on our behalf during the quarter ended December 31, 2015.

Holders

As of March 1, 2016, there were five holders of record of our Class A common stock and 42 holders of record of our Class B common stock. A substantially greater number of holders of our Class A common stock are held in "street name" and held of record by banks, brokers and other financial institutions.

Dividends

We pay and intend to continue paying quarterly cash dividends to the holders of our Class A common stock. Only holders of our Class A common stock will be entitled to any dividend declared by us on our capital stock. We are a holding company and have no material assets other than our ownership of the general partnership interest of Silvercrest L.P. As a result, we intend to fund any future dividends from our portion of the distributions from Silvercrest L.P. If Silvercrest L.P. makes distributions to its partners, holders of Class B units will be entitled to receive equivalent distributions on a pro rata basis.

All of the foregoing is subject to the qualification that the declaration and payment of any distributions by Silvercrest L.P. is at our sole discretion, as general partner, and we may change our distribution policy at any time.

In addition, the declaration and payment of any dividends to our stockholders is at the sole discretion of our board of directors. Our board or directors may decide not to declare a dividend on our Class A common stock even if Silvercrest L.P. makes a distribution to its partners, including Silvercrest. In determining whether to make a dividend payment to our Class A stockholders, our board of directors will take into account:

- our financial results as well as the financial results of Silvercrest L.P.;
- · our available cash and anticipated cash needs;
- the capital requirements of our company and our direct and indirect subsidiaries (including Silvercrest L.P.);
- · contractual, legal, tax and regulatory restrictions on, and implications of, the payment of dividends by us to our stockholders or by our direct and indirect subsidiaries (including Silvercrest L.P.) to us;

- · general economic and business conditions; and
- · such other factors as our board of directors may deem relevant.

Other than our credit facility, which SAMG LLC and other of our direct and indirect subsidiaries, entered into in June 2013, neither we nor any of our direct or indirect subsidiaries has any debt obligations that limit our or its ability to pay dividends or distributions. Our credit facility limits SAMG LLC's and other of our direct and indirect subsidiaries ability to make distributions to the extent SLP and its subsidiaries are not in compliance with covenants and financial ratios related to such facility. However, pursuant to its second amended and restated limited partnership agreement, Silvercrest L.P. may not make any distributions to its partners, including us, if doing so would violate any agreement to which it is then a party or any law then applicable to it, have the effect of rendering it insolvent or result in it having net capital lower than that required by applicable law.

Our dividend policy has certain risks and limitations, particularly with respect to liquidity. Although we expect to pay dividends according to our dividend policy, we may not pay dividends according to our policy, or at all, if, among other things, we do not have the cash necessary to pay our intended dividends. By paying cash dividends rather than saving or investing that cash, we risk, among other things, slowing the pace of our growth and having insufficient cash to fund our operations or unanticipated capital expenditures.

During each of 2015 and 2014, we paid quarterly dividends totaling \$0.48 per share of Class A common stock or \$3.8 million and \$3.7 million in 2015 and 2014, respectively. In February 2016, our board of directors declared a dividend of \$0.12 per share, or an aggregate of \$1.0 million, to our Class A common shareholders in respect of the fourth quarter of 2015 payable on March 18, 2016 to holders of record of Class A common stock at the close of business on March 11, 2016.

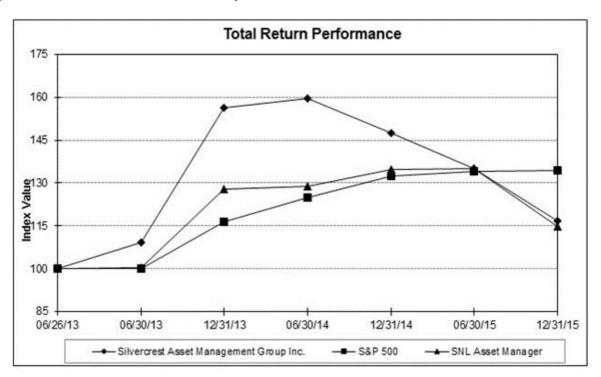
Equity Compensation Plan Information

Plan Category	(a) Number of securities to be issued upon exercise of outstanding options, warrants and rights	(b) Weighted-average exercise price of outstanding options, warrants and rights	(c) Number of securities remaining available for future issuance under equity compensation plans (excluding securities reflected in column (a))
Equity compensation plans approved by security holders	966,510	\$ 13.23	704,450
Equity compensation plans not approved by security holders			
Total	966,510	\$ 13.23	704,450

A total of 1,670,960 shares of Class A common stock were registered, 966,510 shares of restricted stock were granted in August 2015, and 704,450 remain reserved for issuance under the 2012 Equity Incentive Plan as of December 31, 2015.

Performance Graph

The following graph compares the cumulative total stockholder return on our common stock from June 27, 2013 (the date our Class A common stock first began trading on The Nasdaq Global Market) through December 31, 2015, with the cumulative total return of the Standard & Poor's 500 Stock Index and the SNL Asset Manager Index. The SNL Asset Manager Index is a composite of 44 publicly traded asset management companies prepared by SNL Financial, Charlottesville, Virginia. The graph assumes the investment of \$100 in our Class A common stock and in each of the two indexes on June 26, 2013 and the reinvestment of all dividends, if any. The initial public offering price of our Class A common stock was \$11.00 per share.



Index	6/26/2013	6/30/2013	12/31/2013	6/30/2014	12/31/2014	6/30/2015	12/31/2015
Silvercrest Asset Management Group Inc.	100.00	109.09	156.17	159.75	147.63	135.07	116.58
S&P500	100.00	100.20	116.54	124.86	132.49	134.12	134.33
SNL Asset Manager*	100.00	100.35	127.71	128.90	134.73	134.96	114.90

*As of 12/31/2015, the SNL Asset Manager Index comprised the following companies: Affiliated Managers Group Inc.; AllianceBernstein Holding L.P.; Apollo Global Mgmt LLC; Ares Mgmt LP; Artisan Partners Asset Mgmt.; Ashford Inc.; Associated Capital Group; BlackRock Inc.; Blackstone Group L.P.; Calamos Asset Mgmt Inc.; Carlyle Group L.P.; Cohen & Steers Inc.; Diamond Hill Investment Group; Eaton Vance Corp.; Federated Investors Inc.; Fifth Street Asset Management; Financial Engines Inc.; Fortress Investment Group LLC; Franklin Resources Inc.; GAMCO Investors Inc.; Hennessy Advisors Inc.; Invesco Ltd.; Janus Capital Group Inc.; KKR & Co. L.P.; Legg Mason Inc.; Manning & Napier; Medley Management Inc.; NorthStar Asset Management; Oaktree Capital Group LLC; Och-Ziff Capital Mgmt Group; OM Asset Management plc; Pzena Investment Mgmt Inc.; Resource America Inc.; Safeguard Scientifics Inc.; SEI Investments Co.; Silvercrest Asset Mgmt Group; T. Rowe Price Group Inc.; U.S. Global Investors Inc.; Value Line Inc.; Virtus Investment Partners; Waddell & Reed Financial Inc.; Westwood Holdings Group Inc.; WisdomTree Investments Inc.; ZAIS Group Holdings Inc.

In accordance with the rules of the SEC, this section entitled "Performance Graph" shall not be incorporated by reference into any future filings by us under the Securities Act or Exchange Act, and shall not be deemed to be soliciting material or to be filed under the Securities Act or the Exchange Act.

Item 6. Selected Financial Data.

The following tables set forth selected historical consolidated financial and other data of Silvercrest as of and for the years ended December 31, 2015, 2014, 2013, 2012 and 2011. The consolidated statement of financial position data as of December 31, 2012 and 2011, the portion of the operating results included in the consolidated statement of operations data for the year ended December 31, 2013 that relates to the six months ended June 30, 2013, and the operating results included in the consolidated statement of operations data for the years ended 2012 and 2011, are those of Silvercrest L.P., our predecessor for accounting purposes. The consolidated statement of operations data for the year ended December 31, 2013 represents the combination of Silvercrest L.P.'s results of operations for the six months ended June 30, 2013 and Silvercrest's results of operations for the six months ended December 31, 2013.

The following selected historical consolidated financial data has been derived from the Company's audited consolidated financial statements. You should read the following selected historical consolidated financial data together with "Management's Discussion and Analysis of Financial Condition and Results of Operations" and the consolidated financial statements and related notes included elsewhere in this report.

				Year	s En	ded Decembe	r 31,			
		2015	_	2014		2013		2012		2011
Statements of operations data:										
Revenue:										
Management and advisory fees	\$	71,759	\$	65,026	\$	53,465	\$	46,069	\$	37,869
Performance fees and allocations		11		221		1,830		714		85
Family office services		3,368	_	4,225	_	4,756		4,907		4,833
Total revenue		75,138	_	69,472	_	60,051		51,690		42,787
Expenses:										
Compensation and benefits		42,856		40,290		30,322		19,108		17,492
General and administrative		15,325	_	13,860		13,197		13,680		10,849
Total expenses		58,181	_	54,150	_	43,519		32,788		28,341
Income before other income (expense), net		16,957		15,322		16,532		18,902		14,446
Other income (expense), net:										
Loss on forgiveness of notes receivable										(34)
Other income (expense)		1,268		876		3,118		123		(210)
Interest income		72		69		92		145		187
Interest expense		(261)		(381)		(447)		(304)		(164)
Equity income (loss) from investments		18	_	1,208	_	21	_	1,911		950
Total other income (expense), net		1,097	_	1,772	_	2,784		1,875		729
Income before (provision) benefit for income taxes		18,054		17,094		19,316		20,777		15,175
(Provision) benefit for income taxes		(6,969)	_	(6,386)	_	(2,148)	_	(1,057)	_	(566)
Net income		11,085		10,708		17,168	\$	19,720	\$	14,609
Less: net income attributable to non-controlling interests		(5,761)	_	(5,933)		(3,478)				
Net income attributable to Silvercrest	\$	5,324	\$	4,775		13,690				
			_							
Net income per share/unit:										
Basic	\$	0.68	\$	0.63	\$	1.68	\$	1.87		
Diluted	\$	0.68	\$	0.63	\$	1.63	\$	1.84		
			_				_			
Weighted average shares/units outstanding:										
Basic		7,855,038		7,600,739		8,145,476	1	0,544,323		
Diluted		7,855,038	_	7,600,739	_	8,374,025	_	0,690,775		
	_	7,000,000	_	7,000,700	_	0,57.,020	_	0,050,770		
Dividends paid per share	\$	0.48	\$	0.48	\$	0.12				
Dividends para per sitare	Ψ	0.10	Ψ	0.10	Ψ	0.12				
Selected statements of financial position data:										
Total assets	\$	108,211	\$	99,696	\$	100,727	\$	52,454	\$	45,262
Notes payable	Ψ.	4,514	Ψ	4,148	Ψ	11,303	Ψ	3,315	Ψ	4,809
Total liabilities		46,574		46,634		52,562		14,317		15,751
Redeemable partners' capital		_		_		_		98,607		85,177
Stockholders' equity/Partners' deficit		45,835		42,516		41,222		(60,470)		(55,666)
Non-controlling interests		15,802		10,546		6,943				
-		•		•		•				
Selected other data:										
Assets under management (in billions) (1)	\$	18.1	\$	17.9	\$	15.7	\$	11.2	\$	10.1
(1) As of the last day of the period.										
1										

Item 7. Management's Discussion and Analysis of Financial Condition and Results of Operations

Overview

We are a full-service wealth management firm focused on providing financial advisory and related family office services to ultrahigh net worth individuals and institutional investors. In addition to a wide range of investment capabilities, we offer a full suite of complementary and customized family office services for families seeking a comprehensive oversight of their financial affairs. During the twelve months ended December 31, 2015, our assets under management grew 1.1% from \$17.9 billion to \$18.1 billion. On June 30, 2015, we acquired \$0.7 billion of assets under management in connection with the Jamison Acquisition (as defined herein). Our total assets under management exclude approximately \$13.4 billion of non-discretionary assets of a public treasurer's office for which we became advisor in connection with the Jamison Acquisition. Silvercrest provides advisory services to this office with a fee cap of \$825 thousand per annum. We exclude these assets because they are related to a unique client relationship for which the fee cap is significantly disproportionate to the related assets under management. This fee arrangement is not indicative of our average fee rate.

As part of the reorganization of Silvercrest L.P. that occurred in connection with our initial public offering, Silvercrest became the general partner of Silvercrest L.P., our operating company. Our business includes the management of funds of funds, and other investment funds, collectively referred to as the "Silvercrest Funds". In addition, the partnership units of all continuing partners of Silvercrest L.P. were converted to Class B units that have equal economic rights to our shares of Class A common stock. Silvercrest L.P. has issued deferred equity units and restricted stock units exercisable for 4,911 and 966,510 Class B units, respectively, that entitle the holders thereof to receive distributions from Silvercrest L.P. to the same extent as if the underlying Class B units were outstanding as of December 31, 2015. Net profits and net losses of Silvercrest L.P. will be allocated, and distributions from Silvercrest L.P. will be made, to its current partners pro rata in accordance with their respective partnership units (and assuming the Class B units underlying all deferred equity units and restricted stock units are outstanding).

The historical results of operations discussed in this Management's Discussion and Analysis of Financial Condition and Results of Operations include those of Silvercrest L.P. and its subsidiaries. Following the completion of the reorganization of Silvercrest L.P., as the general partner of Silvercrest L.P., we control its business and affairs and, therefore, consolidate its financial position and results with ours. The interests of the limited partners' collective 41.5% partnership interest in Silvercrest L.P. as of December 31, 2015 are reflected in Noncontrolling interests in our consolidated financial statements. As a result of the reorganization that was completed at the end of the second quarter of 2013, the accompanying results of operations and cash flows for the six months ended June 30, 2013 are those of Silvercrest L.P. For the year ended December 31, 2013, our net income, after amounts attributable to non-controlling interests, represents, on a weighted average basis, approximately 49.8% of Silvercrest L.P.'s net income.

Key Performance Indicators

When we review our performance, we focus on the indicators described below:

	For the Years Ended December 31,									
(in thousands except as indicated)		2015		2014		2013				
Revenue	\$	75,138	\$	69,472	\$	60,051				
Income before other income (expense), net	\$	16,957	\$	15,322	\$	16,532				
Net income	\$	11,085	\$	10,708	\$	17,168				
Net income attributable to Silvercrest	\$	5,324	\$	4,775	\$	13,690				
Adjusted EBITDA (1)	\$	21,858	\$	21,141	\$	17,324				
Adjusted EBITDA margin (2)		29.1%	ó	30.4%)	28.9%				
Assets under management at period end (billions)	\$	18.1	\$	17.9	\$	15.7				
Average assets under management (billions) (3)	\$	18.0	\$	16.8	\$	13.5				

- (1) EBITDA, a non-GAAP measure of earnings, represents net income before provision for income taxes, interest income, interest expense, depreciation and amortization. We define Adjusted EBITDA as EBITDA without giving effect to items, including but not limited to professional fees associated with acquisitions or financing transactions, gains on extinguishment of debt or other obligations related to acquisitions, losses on disposals or abandonment of assets and leaseholds, severance and other similar expenses, but including partner incentive allocations, prior to our initial public offering, as an expense. We use this non-GAAP financial measure to assess the strength of our business. These adjustments and the non-GAAP financial measures that are derived from them provide supplemental information to analyze our business from period to period. Investors should consider these non-GAAP financial measures in addition to, and not as a substitute for financial measures in accordance with GAAP. See "Supplemental Non-GAAP Financial Information" for a reconciliation of non-GAAP financial measures.
- (2) Adjusted EBITDA margin is calculated by dividing Adjusted EBITDA by total revenue.
- (3) We have computed average assets under management by averaging assets under management at the beginning of the applicable period and assets under management at the end of the applicable period.

Revenue

We generate revenue from management and advisory fees, performance fees and family office services fees. Our management and advisory fees are generated by managing assets on behalf of separate accounts and acting as investment adviser for various investment funds. Our performance fees relate to assets managed in external investment strategies in which we have a revenue sharing arrangement and in funds in which we have no partnership interest. Our management and advisory fees and family office services fees income is recognized through the course of the period in which these services are provided. Income from performance fees is recorded at the conclusion of the contractual performance period when all contingencies are resolved. In certain arrangements, we are only entitled to receive performance fees and allocations when the return on assets under management exceeds certain benchmark returns or other performance targets.

The discretionary investment management agreements for our separately managed accounts do not have a specified term. Rather, each agreement may be terminated by either party at any time, unless otherwise agreed with the client, upon written notice of termination to the other party. The investment management agreements for our private funds are generally in effect from year to year, and may be terminated at the end of any year (or, in certain cases, on the anniversary of execution of the agreement) (i) by us upon 30 or 90 days' prior written notice and (ii) after receiving the affirmative vote of a specified percentage of the investors in the private fund that are not affiliated with us, by the private fund on 60 or 90 days' prior written notice. The investment management agreements for our private funds may also generally be terminated effective immediately by either party where the non-terminating party (i) commits a material breach of the terms subject, in certain cases, to a cure period, (ii) is found to have committed fraud, gross negligence or willful misconduct or (iii) becomes bankrupt, becomes insolvent or dissolves. Each of our investment management agreements contains customary indemnification obligations from us to our clients. The tables below set forth the amount of assets under management, the percentage of management and advisory fees revenues, the amount of revenue recognized, and the average assets under management for discretionary managed accounts and for private funds for each period presented.

Discretionary Managed Accounts

	As of and for the Year Ended December 31,							
(in billions)		2015		2014	2013			
AUM concentrated in Discretionary Managed								
Accounts	\$	11.6	\$	10.6	\$	9.3		
Average AUM For Discretionary Managed Accounts	\$	11.1	\$	10.0	\$	8.2		
Discretionary Managed Accounts Revenue (in								
millions)	\$	63.6	\$	55.8	\$	44.5		
Percentage of management and advisory fees revenue		88%		86%		83%		

Private Funds

	As of and for the Year Ended December 31,							
(in billions)	2	015	2	014	2013			
AUM concentrated in Private Funds	\$	0.5	\$	1.0	\$	0.8		
Average AUM For Private Funds	\$	0.6	\$	0.9	\$	0.9		
Private Funds Revenue (in millions)	\$	8.1	\$	9.2	\$	9.0		
Percentage of management and advisory fees rev	enue	11%		14%		17%		

Our advisory fees are primarily driven by the level of our assets under management. Our assets under management increase or decrease based on the net inflows or outflows of funds into our various investment strategies and the investment performance of our clients' accounts. In order to increase our assets under management and expand our business, we must develop and market investment strategies that suit the investment needs of our target clients and provide attractive returns over the long term. Our ability to continue to attract clients will depend on a variety of factors including, among others:

- · our ability to educate our target clients about our classic value investment strategies and provide them with exceptional client service:
- the relative investment performance of our investment strategies, as compared to competing products and market indices;
- · competitive conditions in the investment management and broader financial services sectors;
- investor sentiment and confidence; and
- our decision to close strategies when we deem it to be in the best interests of our clients.

The majority of advisory fees that we earn on separately managed accounts are based on the value of assets under management on the last day of each calendar quarter. Most of our advisory fees are billed quarterly in advance on the first day of each calendar quarter. Our basic annual fee schedule for management of clients' assets in separately managed accounts is: (i) for managed equity or balanced portfolios, 1% of the first \$10 million and 0.60% on the balance, (ii) for managed fixed income only portfolios, 0.40% on the first \$10 million and 0.30% on the balance and (iii) for the municipal value strategy, 0.65%. Our fee for monitoring non-discretionary assets can range from 0.05% to 0.01%, but can also be incorporated into an agreed-upon fixed family office service fee. The majority of our client relationships pay a blended fee rate since they are invested in multiple strategies.

Management fees earned on investment funds that we advise are calculated primarily based on the net assets of the funds. Some funds calculate investment fees based on the net assets of the funds as of the last business day of each calendar quarter, whereas other funds calculate investment fees based on the value of net assets on the first business day of the month. Depending on the investment fund, fees are paid either quarterly in advance or quarterly in arrears. For our private funds, the fees range from 0.25% to 1.5% annually. Certain management fees earned on investment funds for which we perform risk management and due diligence services are based on flat fee agreements customized for each engagement.

Average management fee is calculated by dividing our actual revenue earned over a period by our average assets under management during the same period (which is calculated by averaging quarter-end assets under management for the applicable period). Our average management fee was 0.42%, 0.41% and 0.44% for the years ended December 31, 2015, 2014 and 2013, respectively. Changes in our total average management fee rates are typically the result of changes in the mix of our assets under management and increased concentration in our equities strategies whose fee rates are higher than those of other investment strategies. Advisory fees are also adjusted for any cash flows into or out of a portfolio, where the cash flow represents greater than 10% of the value of the portfolio. These cash flow-related adjustments were insignificant for the years ended December 31, 2015, 2014 and 2013. Silvercrest L.P. has authority to take fees directly from external custodian accounts of its separately managed accounts.

Our advisory fees may fluctuate based on a number of factors, including the following:

- · changes in assets under management due to appreciation or depreciation of our investment portfolios, and the levels of the contribution and withdrawal of assets by new and existing clients;
- · allocation of assets under management among our investment strategies, which have different fee schedules;
- allocation of assets under management between separately managed accounts and advised funds, for which we generally earn lower overall advisory fees; and
- the level of our performance with respect to accounts and funds on which we are paid incentive fees.

Our family office services capabilities enable us to provide comprehensive and integrated services to our clients. Our dedicated group of tax and financial planning professionals provide financial planning, tax planning and preparation, partnership accounting and fund administration, and consolidated wealth reporting, among other services. Family office services income fluctuates based on both the number of clients for whom we perform these services and the level of agreed-upon fees, most of which are flat fees. Therefore, non-discretionary assets under management, which are associated with family office services, do not typically serve as the basis for the amount of family office services revenue that is recognized.

Expenses

Our expenses consist primarily of compensation and benefits expenses, as well as general and administrative expense including rent, professional services fees, data-related costs and sub-advisory fees. These expenses may fluctuate due to a number of factors, including the following:

- variations in the level of total compensation expense due to, among other things, bonuses, awards of equity to our employees and partners of Silvercrest L.P., changes in our employee count and mix, and competitive factors; and
- the level of management fees from funds that utilize sub-advisors will affect the amount of sub-advisory fees.

Our professional services fees have increased as a result of being a public company.

Compensation and Benefits Expense

Our largest expense is compensation and benefits, which includes the salaries, bonuses, equity-based compensation and related benefits and payroll costs attributable to our principals and employees. Our compensation methodology is intended to meet the following objectives: (i) support our overall business strategy; (ii) attract, retain and motivate top-tier professionals within the investment management industry; and (iii) align our employees' interests with those of our equity owners. We have experienced, and expect to continue to experience, a general rise in compensation and benefits expense commensurate with growth in headcount and with the need to maintain competitive compensation levels.

Following the consummation of our initial public offering, we account for partner incentive distributions as an expense in our Statement of Operations. Accordingly, this has the effect of increasing compensation expense relative to the amounts that have been recorded historically in our consolidated financial statements prior to the consummation of our initial public offering.

The components of our compensation and benefits expenses for the years ended December 31, 2015, 2014 and 2013 are as follows:

	For the Year Ended December 31,								
(in thousands)	<u> </u>	2015		2014		2013			
Cash compensation and benefits (1)	\$	41,332	\$	39,277	\$	28,360			
Distributions on liability awards (2)		_		1		13			
Non-cash equity-based compensation expense		1,524		1,012		1,949			
Total compensation expense	\$	42,856	\$	40,290	\$	30,322			

- (1) For the years ended December 31, 2015, 2014 and 2013, \$18,535, \$18,653 and \$8,236 of partner incentive payments were included in cash compensation and benefits expense, respectively.
- (2) Cash distributions on the portion of unvested deferred equity units that are subject to forfeiture are expensed when paid. The portion of unvested deferred equity units that can be settled in cash are classified as liability awards.

On February 29, 2012, February 28, 2011 and February 24, 2010, Silvercrest L.P. and Silvercrest GP LLC, our predecessor, granted equity-based compensation awards to certain of their principals based on the fair value of the equity interests of Silvercrest L.P. and Silvercrest GP LLC. Each grant included a deferred equity unit and performance unit, subject to forfeiture and acceleration of vesting. As a result of the reorganization of Silvercrest L.P. and the initial public offering, each 100 deferred equity units represent the unsecured right to receive 100 Class B units of Silvercrest L.P., subject to vesting over a four-year period beginning on the first anniversary of the date of grant. Each deferred equity unit, whether vested or unvested, entitles the holder to receive distributions from Silvercrest L.P. as if such holder held such unit. Upon each vesting date, a holder may receive the number of units vested or a combination of the equivalent cash value of some of the units and units, but in no event may the holder receive more than 50% of the aggregate value of the vested units in cash. To the extent that holders elect to receive up to 50% of the aggregate value of the vested units in cash, we could have less cash to utilize. We have accounted for the distributions on the portion of the deferred equity units that are subject to forfeiture as compensation expense. Equity-based compensation expense will continue to be recognized on the February 29, 2012 grant date of the deferred equity unit and performance unit awards through February 29, 2016.

Each performance unit represents the right to receive one Class B unit of Silvercrest L.P. for each two units of Silvercrest L.P. issued upon vesting of the deferred equity units awarded to the employee, in each case subject to the achievement of defined performance goals. Although performance units will only vest upon the achievement of the performance goals, they are expensed over the same vesting period as the deferred equity units with which they are associated because there is an explicit service period.

On August 6, 2015, Silvercrest L.P. granted restricted stock units ("RSU") to existing Class B unit holders. These grants will vest and settle in the form of Class B units. Twenty-five percent of these RSUs vest and settle on the first, second, third and fourth anniversaries of the grant date. Equity-based compensation expense will be recognized on these grants through August 5, 2018.

General and Administrative Expenses

General and administrative expenses include occupancy-related costs, professional and outside services fees, office expenses, depreciation and amortization, sub-advisory fees and the costs associated with operating and maintaining our research, trading and portfolio accounting systems. Our costs associated with operating and maintaining our research, trading and portfolio accounting systems and professional services expenses generally increase or decrease in relative proportion to the number of employees retained by us and the overall size and scale of our business operations. Sub-advisory fees will fluctuate based on the level of management fees from funds that utilize sub-advisors.

We will continue and expect to incur additional expenses as a result of being a public company for, among other things, directors and officers insurance, director fees, SEC reporting and compliance, including Sarbanes-Oxley compliance, transfer agent fees, professional fees and other similar expenses. These additional expenses have had, and will have the effect of reducing our net income.

Other Income

Other income is derived primarily from investment income arising from our investments in various private investment funds that were established as part of our investment strategies. We expect the investment components of other income, in the aggregate, to fluctuate based on market conditions and the success of our investment strategies. Performance fees earned from those investment funds in which we have a partnership interest have been earned over the past few years as a result of the achievement of various high water marks depending on the investment fund. These performance fees are recorded based on the equity method of accounting. The majority of our performance fees over the past few years have been earned from our fixed income-related funds.

Non-Controlling Interests

After the reorganization of Silvercrest L.P., we became the general partner of SLP and control its business and affairs and, therefore, consolidate its financial results with ours. In light of the limited partners' interest in SLP, we reflect their partnership interests as non-controlling interests in our consolidated financial statements.

Provision for Income Tax

While Silvercrest L.P. has historically not been subject to U.S. federal and certain state income taxes, it has been subject to the New York City Unincorporated Business Tax. As a result of the reorganization of Silvercrest L.P. and the completion of our initial public offering, we became subject to taxes applicable to C-corporations. Our effective tax rate, and the absolute dollar amount of our tax expense, has increased as a result of this reorganization which will be offset by the benefits of the tax receivable agreement entered into with our Class B stockholders.

Acquisition

On March 30, 2015, we executed an Asset Purchase Agreement (the "Asset Purchase Agreement"), by and among the Company, Silvercrest L.P., Silvercrest Asset Management Group LLC (the "Buyer") and Jamison Eaton & Wood, Inc., a New Jersey corporation ("Jamison" or the "Seller"), and Keith Wood, Ernest Cruikshank, III, William F. Gadsden and Frederick E. Thalmann, Jr., each such individual a principal of Jamison (together, the "Principals of Jamison"), to acquire certain assets of Jamison. The transaction contemplated by the Asset Purchase Agreement closed on June 30, 2015 and is referred to herein as the "Jamison Acquisition".

Pursuant to the terms of the Asset Purchase Agreement, we acquired (i) substantially all of the business and assets of the Seller, an investment adviser, including goodwill and the benefit of the amortization of goodwill related to such assets and (ii) the personal goodwill of the Principals of Jamison. In consideration of the purchased assets and goodwill, we paid to the Seller and the Principals of Jamison an aggregate purchase price consisting of (1) cash payments in the aggregate amount of \$3,550, (the "Closing Cash Payment"), (2) a promissory note issued to the Seller in the principal amount of \$394, with an interest rate of 5% per annum (the "Seller Note"), (3) promissory notes in varying amounts issued to each of the Principals of Jamison for an aggregated total amount of \$1,771, each with an interest rate of 5% per annum (together, the "Principals of Jamison Notes") and (4) Class B units of SLP (the "Class B Units") issued to the Principals of Jamison with a value equal to \$3,562 and an equal number of shares of Class B common stock of the Company, having voting rights but no economic interest (together, the "Equity Consideration"). We determined that the acquisition-date fair value of the contingent consideration was \$1,429, based on the likelihood that the financial and performance targets will be achieved. We will make earnout payments to the Principals of Jamison as soon as practicable following December 31, 2015, 2016, 2017, 2018, 2019 and during 2020, in an amount equal to 20% of the EBITDA attributable to the business and assets of Jamison (the "Jamison Business"), based on revenue gained or lost post-transaction during the twelve months ended on the applicable determination date, except that the earnout payment for 2015 shall be equal to 20% of the EBITDA attributable to the Jamison Business for the period between the closing date of the Jamison Acquisition and December 31, 2015 and the earnout payment for 2020 shall be equal to 20% of the EBITDA attributable to the Jamison Business for the period between January 1, 2020 and the fifth anniversary of the closing date of the Jamison Acquisition. The estimated fair value of contingent consideration is recognized at the date of acquisition, and adjusted for changes in facts and circumstances until the ultimate resolution of the contingency. Changes in the fair value of contingent consideration are reflected as a component of general and administrative expenses in the Consolidated Statement of Operations. The fair value of the contingent consideration was based on discounted cash flow models using projected EBITDA for each earnout period. The discount rate applied to the to the projected EBITDA was determined based on our weighted average cost of capital and took into account that the overall risk associated with the payments was similar to our overall risks as there is no target, floor or cap associated the contingent payments. We have a liability of \$1,342 related to earnout payments to be made in conjunction with the Jamison Acquisition which is included in accounts payable and accrued expenses in the Consolidated Statement of Financial Condition as of December 31, 2015 for contingent consideration.

In connection with their receipt of the Equity Consideration, the Principals of Jamison became subject to the rights and obligations set forth in the limited partnership agreement of SLP and are entitled to distributions consistent with SLP's distribution policy. In addition, the Principals of Jamison became parties to the Exchange Agreement, which governs the exchange of Class B Units for Class A common stock of the Company, the "Resale and Registration Rights Agreement", which provides the Principals of Jamison with liquidity with respect to shares of Class A common stock of the Company received in exchange for Class B Units, and the TRA of the Company, which entitles the Principals of Jamison to share in a portion of the tax benefit received by the Company upon the exchange of Class B Units for Class A common stock of the Company.

Operating Results

Revenue

Our revenues for the years ended December 31, 2015, 2014 and 2013 are set forth below:

For the Years Ended December 31,

(in thousands)	2015	2014	2015	vs. 2014 (\$)	2015 vs. 2014 (%)
Management and advisory fees	\$ 71,759	\$ 65,026	\$	6,733	10.4%
Performance fees and allocations	11	221		(210)	(95.0)%
Family office services	3,368	4,225		(857)	(20.3)%
Total revenue	\$ 75,138	\$ 69,472	\$	5,666	8.2%

For the Years Ended December 31,

(in thousands)	2014	2013	2014	vs. 2013 (\$)	2014 vs. 2013 (%)
Management and advisory fees	\$ 65,026	\$ 53,465	\$	11,561	21.6%
Performance fees and allocations	221	1,830		(1,609)	(87.9)%
Family office services	4,225	4,756		(531)	(11.2)%
Total revenue	\$ 69,472	\$ 60,051	\$	9,421	15.7%

The growth in our assets under management from January 1, 2013 to December 31, 2015 is described below:

	Assets Under Management							
			Non-					
(in billions)	 Discretionary	Di	scretionary		Total			
As of January 1, 2013	 8.0		3.1		11.2(1)			
Gross client inflows	3.5		2.5		6.0			
Gross client outflows	(3.0)		(0.8)		(3.8)			
Market appreciation	1.6		0.7		2.3			
As of December 31, 2013	 10.1	\$	5.6	\$	15.7(1)			
Gross client inflows	3.2		0.5		3.7			
Gross client outflows	(2.3)		(0.7)		(3.0)			
Market appreciation	0.6		0.9		1.5			
As of December 31, 2014	\$ 11.6	\$	6.3	\$	17.9(1)			
Gross client inflows	4.3		0.3		4.6			
Gross client outflows	(3.4)		(0.3)		(3.7)			
Market depreciation	(0.4)		(0.2)		(0.7)			
As of December 31, 2015	\$ 12.1	\$	6.0	\$	18.1(1)			

⁽¹⁾ Less than 5% of assets under management generate performance fees.

(2) TROTRIETART EQUITITER ORWANCE ANNOALIZED TER	(2)	OPRIETARY EQUITY PERFORMANCE	ANNUALIZED PERFOR
--	-----	------------------------------	-------------------

AS OF 12/31/15	INCEPTION	1-YEAR	3-YEAR	5-YEAR	7-YEAR	INCEPTION
Large Cap Value Composite Russell 1000 Value Index	4/1/02	1.6 -3.8	14.4 13.1	11.2 11.3	14.3 13.0	7.8 6.6
Small Cap Value Composite Russell 2000 Value Index	4/1/02	-2.0 -7.5	12.9 9.1	11.1 7.7	15.0 11.7	10.5 7.2
Smid Cap Value Composite Russell 2500 Value Index	10/1/05	-0.1 -5.5	12.6 10.5	11.0 9.2	15.0 13.8	8.9 6.4
Multi Cap Value Composite Russell 3000 Value Index	7/1/02	0.3 -4.1	14.5 12.8	11.9 11.0	15.5 12.9	9.0 7.4
Equity Income Composite Russell 3000 Value Index	12/1/03	-1.1 -4.1	14.2 12.8	12.3 11.0	14.2 12.9	11.1 7.5
Focused Value Composite Russell 3000 Value Index	9/1/04	2.7 -4.1	15.6 12.8	11.2 11.0	16.4 12.9	10.2 7.1

- Returns are based upon a time weighted rate of return of various fully discretionary equity portfolios with similar investment objectives, strategies and policies and other relevant criteria managed by Silvercrest Asset Management Group LLC ("SAMG LLC"), a subsidiary of Silvercrest. Performance results are gross of fees and net of commission charges. An investor's actual return will be reduced by the advisory fees and any other expenses it may incur in the management of the investment advisory account. SAMG LLC's standard advisory fees are described in Part 2 of its Form ADV. Actual fees and expenses will vary depending on a variety of factors, including the size of a particular account. Returns greater than one year are shown as annualized compounded returns and include gains and accrued income and reinvestment of distributions. Past performance is no guarantee of future results. This report contains no recommendations to buy or sell securities or a solicitation of an offer to buy or sell securities or investment services or adopt any investment position. This report is not intended to constitute investment advice and is based upon conditions in place during the period noted. Market and economic views are subject to change without notice and may be untimely when presented here. Readers are advised not to infer or assume that any securities, sectors or markets described were or will be profitable. SAMG LLC is an independent investment advisory and financial services firm created to meet the investment and administrative needs of individuals with substantial assets and select institutional investors. SAMG LLC claims compliance with the Global Investment Performance Standards (GIPS®).
- The market indices used to compare to the performance of our strategies are as follows:

The Russell 1000 Index is a capitalization-weighted, unmanaged index that measures the 1000 smallest companies in the Russell 3000. The Russell 1000 Value Index is a capitalization-weighted, unmanaged index that includes those Russell 1000 Index companies with lower price-to-book ratios and lower expected growth values.

The Russell 2000 Index is a capitalization-weighted, unmanaged index that measures the 2000 smallest companies in the Russell 3000. The Russell 2000 Value Index is a capitalization-weighted, unmanaged index that includes those Russell 2000 Index companies with lower price-to-book ratios and lower expected growth values.

The Russell 2500 Index is a capitalization-weighted, unmanaged index that measures the 2500 smallest companies in the Russell 3000. The Russell 2500 Value Index is a capitalization-weighted, unmanaged index that includes those Russell 2000 Index companies with lower price-to-book ratios and lower expected growth values.

The Russell 3000 Value Index is a capitalization-weighted, unmanaged index that measures those Russell 3000 Index companies with lower price-to-book ratios and lower forecasted growth.

Year Ended December 31, 2015 versus Year Ended December 31, 2014

Our total revenue increased by \$5.7 million, or 8.2%, to \$75.2 million for year ended December 31, 2015, from \$69.5 million for year ended December 31, 2014. This increase was driven primarily by growth in our management and advisory fees as a result of increased assets under management, partially as a result of the Jamison Acquisition. Revenue related to the Jamison Acquisition for the six months ended December 31, 2015 was \$2.6 million.

Assets under management increased by \$0.2 billion, or 1.1%, to \$18.1 billion at December 31, 2015 from \$17.9 billion at December 31, 2014. Compared to the year ended December 31, 2014, there was an increase of \$0.9 billion of client inflows, an increase of \$0.7 billion in client outflows, and an increase of \$2.2 billion in market depreciation. Our market depreciation during the year ended December 31, 2015 constituted a 3.9% rate of decrease in our total assets under management compared to December 31, 2014, as compared to our market appreciation during the year ended December 31, 2014 which constituted a 9.6% rate of increase in our total assets under management compared to December 31, 2013. Our growth in assets under management for the year ended December 31, 2015 was attributable to an increase in discretionary assets under management of \$0.5 billion partially offset by a decrease of \$0.3 billion in non-discretionary assets under management. The growth in our discretionary assets under management was primarily driven by net gross client inflows including the acquired Jamison assets under management of \$0.7 billion. Sub-advised fund management revenue decreased by \$0.4 million for the year ended December 31, 2015 as compared to the prior year. Proprietary fund management revenue decreased by \$1.1 million for the year ended December 31, 2015 as compared to the prior year. With respect to our discretionary assets under management, equity assets grew by 0.9% during the year ended December 31, 2015 and fixed income assets increased by 14.3% during the same period. For the year ended December 31, 2015, most of our growth came from our muni value, focused value, muni intermediate and intermediate government/credit strategies with composite returns of 5.2%, 2.7%, 2.5% and 1.5%, respectively, partially offset by declines in our master limited partnership and core international strategies with composite returns of (26.7)% and (2.1)%, respectively. As of December 31, 2015, the composition of our assets under management was 67% in discretionary assets, which includes both separately managed accounts and proprietary and subadvised funds, and 33% in non-discretionary assets which represent assets on which we provide portfolio reporting but do not have investment discretion.

Family office services revenue decreased by \$0.8 million or 20.3% to \$3.4 million for the year ended December 31, 2015, from \$4.2 million for the year ended December 31, 2014. The decrease is primarily the result of the termination of the associated accounts of a principal who left in 2013.

Performance fee revenue decreased by \$0.2 million to \$11 thousand for the year ended December 31, 2015 from \$0.2 million for the year ended December 31, 2014. These performance fees are primarily related to external investment strategies in which we have a revenue sharing arrangement. The decrease in performance fee revenue is directly attributable to lower returns achieved at our external investment strategies.

Year Ended December 31, 2014 versus Year Ended December 31, 2013

Our total revenue increased by \$9.4 million, or 15.7%, to \$69.5 million for year ended December 31, 2014, from \$60.1 million for year ended December 31, 2013. This increase was driven primarily by growth in our management and advisory fees as a result of increased assets under management.

Discretionary assets under management increased by \$1.5 billion, or 14.9%, to \$11.6 billion at December 31, 2014 from \$10.1 billion at December 31, 2013. Total assets under management increased by \$2.2 billion, or 14.0%, to \$17.9 billion at December 31, 2014 from \$15.7 billion at December 31, 2013. Compared to the year ended December 31, 2013, there was a decrease of \$2.3 billion of client inflows, a decrease of \$0.8 billion in client outflows, and a decrease of \$0.8 billion in market appreciation. Our market appreciation during the year ended December 31, 2014 constituted a 9.6% rate of increase in our total assets under management compared to December 31, 2013, as compared to our market appreciation during the year ended December 31, 2013 which constituted a 20.5% rate of increase in our total assets under management compared to December 31, 2012. Our growth in assets under management for the year ended December 31, 2014 was attributable to an increase of \$1.5 billion and \$0.7 billion in discretionary and non-discretionary assets under management, respectively, primarily related to the Richmond, VA office expansion. The growth in our discretionary assets under management was primarily driven by an increase in separately managed accounts. An increase in the concentration of equity securities, which are included in discretionary assets under management and whose standard fee rates are higher than those of other investments, was the primary driver of increased management and advisory fees revenue for the year ended December 31, 2014 compared to the prior year. Sub-advised fund management revenue increased by \$0.1 million to \$1.8 million for the year ended December 31, 2014 from \$1.7 million for the same period in the prior year as a result of our 2013 acquisition of Ten-Sixty Asset Management, LLC ("Ten-Sixty") and the Richmond, VA office expansion. Proprietary fund management revenue remained flat at \$7.2 million for the year ended December 31, 2014 and 2013. With respect to our discretionary assets under management, equity assets experienced growth of 14.1% during the year ended December 31, 2014, and fixed income assets increased by 16.9% during the same period. For the year ended December 31, 2014, most of our growth came from our master limited partnership, equity income and multi cap value strategies with composite returns of 16.5%, 12.4% and 11.7%, respectively. As of December 31, 2014, the composition of our assets under management was 65% in discretionary assets, which includes both separately managed accounts and proprietary and sub-advised funds, and 35% in non-discretionary assets which represent assets on which we provide portfolio reporting but do not have investment discretion.

Family office services revenue decreased by \$0.5 million or 11.2% to \$4.2 million for the year ended December 31, 2014, from \$4.8 million for the year ended December 31, 2013. The decrease is primarily the result of the termination of the associated accounts of a principal who left in 2013.

Performance fee revenue decreased by \$1.6 million to \$0.2 million for the year ended December 31, 2014 from \$1.8 million for the year ended December 31, 2013. These performance fees are primarily related to external investment strategies in which we have a revenue sharing arrangement. The decrease in performance fee revenue is directly attributable to lower returns achieved at our external investment strategies.

The following table represents a further breakdown of our assets under management for the years ended December 31, 2015, 2014 and 2013:

	For the Years Ended December 31,									
(in billions)	2015			2014	2013					
Total AUM as of January 1,	\$	17.9	\$	15.7	\$	11.2				
Discretionary AUM:										
Total Discretionary AUM as of January 1,		11.6		10.1		8.0				
New client accounts/assets		1.3		0.7		0.7(1)				
Closed accounts		(0.2)		_		—(2)				
Net cash inflow/(outflow)		(0.2)		0.2		(0.2)(3)				
Non-discretionary to Discretionary AUM		_		_		0.1(4)				
Market (depreciation)/appreciation		(0.4)		0.6		1.5				
Change to Discretionary AUM		0.5		1.5		2.1				
Total Discretionary AUM at December 31,		12.1		11.6		10.1				
Change to Non-Discretionary AUM		(0.3)		0.7		2.4 (5)				
Total AUM as of December 31,	\$	18.1	\$	17.9	\$	15.7				

- (1) Represents new account flows from both new and existing client relationships
- (2) Represents closed accounts of existing client relationships and those that terminated
- (3) Represents periodic cash flows related to existing accounts
- (4) Represents client assets that converted to Discretionary AUM from Non-Discretionary AUM
- (5) Represents the net change to Non-Discretionary AUM

Expenses

Our expenses for the years ended December 31, 2015, 2014 and 2013 are set forth below:

For the Years Ended December 31,

(in thousands)	2015		2014	2015	vs. 2014 (\$)	2015 vs. 2014 (%)
Compensation and benefits (1)	\$	42,856	\$ 40,290	\$	2,566	6.4%
General and administrative		15,325	13,860		1,465	10.6%
Total expenses	\$	58,181	\$ 54,150	\$	4,031	7.4%

For the Years Ended December 31,

(in thousands)	2014 2013 2		2014	vs. 2013 (\$)	2014 vs. 2013 (%)	
Compensation and benefits (1)	\$	40,290	\$ 30,322	\$	9,968	32.9%
General and administrative		13,860	13,197		663	5.0%
Total expenses	\$	54,150	\$ 43,519	\$	10,631	24.4%

⁽³⁾ For the years ended December 31, 2015 and 2014, \$18,535 and \$18,653, respectively, of partner incentive payments was included in compensation and benefits expense.

Our expenses are driven primarily by our compensation costs. The table included in "—Expenses—Compensation and Benefits Expense" describes the components of our compensation expense for the three years ended December 31, 2015. Other expenses, such as rent, professional service fees, data-related costs, and sub-advisory fees incurred are included in our general and administrative expenses in the Consolidated Statement of Operations.

Year Ended December 31, 2015 versus Year Ended December 31, 2014

Total expenses increased by \$4.0 million, or 7.4%, to \$58.2 million for the year ended December 31, 2015 from \$54.2 million for the year ended December 31, 2014. This increase was primarily attributable to increases in compensation and benefits expense of \$2.6 million and an increase in general and administrative expenses of \$1.5 million.

Compensation and benefits expense increased by \$2.6 million, or 6.4%, to \$42.9 million for the year ended December 31, 2015 from \$40.3 million for the year ended December 31, 2014. The increase was primarily attributable to an increase in salaries and benefits of \$1.4 million and \$0.4 million, respectively, due to both merit increases and increased headcount, an increase in the accrual for bonuses of \$0.2 million, an increase of \$0.1 million related to an earnout for the principals hired as part of the Richmond, VA office expansion, and increased equity-based compensation expense of \$0.5 million primarily as a result of the granting of restricted stock units in 2015.

General and administrative expenses increased by \$1.5 million, or 10.6%, to \$15.3 million for the year ended December 31, 2015 from \$13.9 million for the year ended December 31, 2014. This increase was primarily due to an increase in professional fees of \$0.6 million related to the timing of audit expenses and increased legal fees as a result of the Jamison Acquisition and the granting of restricted stock units, an increase in investment research costs of \$1.2 million due to decreased soft dollar costing, an increase in occupancy and related expenses of \$0.1 million, an increase in depreciation and amortization of \$0.4 million due primarily to intangibles acquired as part of the Jamison Acquisition and an increase in travel and entertainment expenses of \$0.2 million. This was partially offset by a change in the fair value of estimated earnout payments related to the Milbank and Jamison acquisitions of \$0.6 million, a decrease in bad debt expense of \$0.2 million because we increased our reserve in 2014, a decrease in client reimbursements of \$0.1 million and a decrease in sub-advisory and referral fees of \$0.1 million as a result of lower sub-advisory revenue.

Year Ended December 31, 2014 versus Year Ended December 31, 2013

Total expenses increased by \$10.6 million, or 24.4%, to \$54.1 million for the year ended December 31, 2014 from \$43.5 million for the year ended December 31, 2013. This increase was primarily attributable to increases in compensation and benefits expense of \$9.9 million and an increase in general and administrative expenses of \$0.7 million.

Compensation and benefits expense increased by \$9.9 million, or 32.9%, to \$40.3 million for the year ended December 31, 2014 from \$30.3 million for the year ended December 31, 2013. The increase was primarily attributable to an increase in the accrual for partner incentive bonuses of \$10.4 million as a result of the recognition of partner incentive payments as compensation expense, an increase in salaries and benefits of \$0.7 million and \$0.2 million, respectively, as a result of both merit increases and increased headcount, and \$0.2 million related to an earnout for the principals hired as part of the Richmond, VA office expansion. This was partially offset by decreased equity-based compensation expense of \$1.2 million primarily as a result of lower levels of outstanding deferred equity units due to vesting in prior periods and a decrease of \$0.1 million related to the Commodity Fund acquisition.

General and administrative expenses increased by \$0.7 million, or 5.0%, to \$13.9 million for the year ended December 31, 2014 from \$13.2 million for the year ended December 31, 2013. This increase was primarily due to an increase in occupancy expense of \$0.6 million as a result of a reduction in subtenant rental income earned for the year ended December 31, 2014 as compared to the same period in the prior year, an increase in the provision for doubtful accounts of \$0.2 million in conjunction with increased revenue levels, an increase in travel and entertainment expenses of \$0.1 million, an increase in sub-advisory fees of \$0.1 million and an increase in insurance costs of \$0.1 million. This was partially offset by a decrease in professional fees of \$0.1 million, a decrease in recruiting costs of \$0.1 million and a decrease in client reimbursement costs of \$0.2 million.

Other Income (Expense), Net

For	the	Vears	Ended	December	31
T OI	unc	1 cars	Lilucu	December	Э1,

Tot the Tello Black December 519												
(in thousands)	2015		2014		2015	vs. 2014 (\$)	2015 vs. 2014 (%)					
Other income, net	\$	1,268	\$	876	\$	392	44.7%					
Interest income		72		69		3	4.4%					
Interest expense		(261)		(381)		120	31.5%					
Equity income from investments		18		1,208		(1,190)	-98.5%					
Total other income (expense), net	\$	1,097	\$	1,772	\$	(675)	-38.1%					

For the Years Ended December 31,

(in thousands)	2014	2013		vs. 2013 (\$)	2014 vs. 2013 (%)
Other income, net	\$ 876	\$ 3,118	\$	(2,242)	-71.9%
Interest income	69	92		(23)	-25.0%
Interest expense	(381)	(447)		66	-14.8%
Equity income from investments	1,208	21		1,187	NM
Total other income (expense), net	\$ 1,772	\$ 2,784	\$	(1,012)	-36.4%

Year Ended December 31, 2015 versus Year Ended December 31, 2014

Other income (expense), net decreased by \$0.7 million to \$1.1 million for the year ended December 31, 2015 from \$1.8 million for the year ended December 31, 2014 primarily due to a \$1.2 million adjustment to the fair value of our tax receivable agreement liability as of December 31, 2015. The adjustment in fair value is a result of a reduction in the future effective corporate tax rate in New York City as a result of a law change. Equity income from investments decreased by \$1.2 million in 2015 as compared with the same period in the prior year as a result of decreased performance fee allocations. Interest expense decreased for the year ended December 31, 2015 as compared to the prior year as a result of reduced borrowings under our credit facility, the reduction in principal on notes issued to two former partners, and payments made on notes payable to former partners resulting in lower outstanding balances.

Year Ended December 31, 2014 versus Year Ended December 31, 2013

Other income (expense), net decreased by \$1.0 million to \$1.8 million for the year ended December 31, 2014 from \$2.8 million for the year ended December 31, 2013 primarily due to a \$0.7 million adjustment to the fair value of our tax receivable agreement liability as of December 31, 2014. We received \$3.0 million in life insurance proceeds as the beneficiary of a key-man policy in the name of our former Chief Executive Officer in 2013. Equity income from investments increased by \$1.2 million in 2014 as compared with the same period in the prior year as a result of increased performance fee allocations. Interest expense decreased for the year ended December 31, 2014 as compared to the prior year as a result of reduced borrowings under our credit facility, the reduction in principal on notes issued to two former partners, and payments made on notes payable to former partners resulting in lower outstanding balances.

Provision for Income Taxes

Year Ended December 31, 2015 versus Year Ended December 31, 2014

The provision for income taxes was \$7.0 million and \$6.4 million for the year ended December 31, 2015 and 2014, respectively. The change was a result of both the recognition of increased corporate income tax expense related to increased profitability for the year ended December 31, 2015 as compared with the comparable period in the prior year, and a decrease in deferred tax expense due to a discrete item recorded during the year ended December 31, 2015 related to a reduction in future statutory corporate tax rates in New York State. Our provision for income taxes as a percentage of income before provision for income taxes for the year ended December 31, 2015 and 2014 was 38.6% and 37.4%, respectively.

Year Ended December 31, 2014 versus Year Ended December 31, 2013

The provision for income taxes was \$6.4 million and \$2.1 million for the years ended December 31, 2014 and 2013, respectively. The change was a result of the recognition of corporate income tax expense related to the change in our corporate structure, an increase in taxable income and a discrete tax item attributed to the decrease of deferred tax assets due to a reduction in the future statutory corporate tax rate and changes in methods of apportioning income in New York State. Our provision for income taxes as a percentage of income before provision for income taxes for the years ended December 31, 2014 and 2013 was 37.4% and 11.1%, respectively.

Supplemental Non-GAAP Financial Information

To provide investors with additional insight, promote transparency and allow for a more comprehensive understanding of the information used by management in its financial and operational decision-making, we supplement our consolidated financial statements presented on a basis consistent with U.S. generally accepted accounting principles, or GAAP, with Adjusted EBITDA, Adjusted EBITDA margin, Adjusted Net Income, and Adjusted Earnings Per Share, which are non-GAAP financial measures of earnings.

- · EBITDA represents net income before provision for income taxes, interest income, interest expense, depreciation and amortization.
- We define Adjusted EBITDA as EBITDA without giving effect to the Delaware franchise tax, professional fees associated with acquisitions or financing transactions, gains on extinguishment of debt or other obligations related to acquisitions, impairment charges and losses on disposals or abandonment of assets and leaseholds, client reimbursements and fund redemption costs, severance and other similar expenses, but including partner incentive allocations, prior to our initial public offering, as an expense. We feel that it is important to management and investors to supplement our consolidated financial statements presented on a GAAP basis with Adjusted EBITDA, a non-GAAP financial measure of earnings, as this measure provides a perspective of recurring earnings of the Company.
- · Adjusted EBITDA Margin is calculated by dividing Adjusted EBITDA by total revenue.
- Adjusted Net Income represents recurring net income without giving effect to professional fees associated with acquisitions or financing transactions, losses on forgiveness of notes receivable from our principals, gains on extinguishment of debt or other obligations related to acquisitions, impairment charges and losses on disposals or abandonment of assets and leaseholds, client reimbursements and fund redemption costs, severance and other similar expenses, but including partner incentive allocations, prior to our initial public offering, as an expense. Furthermore, Adjusted Net Income includes income tax expense assuming a corporate rate of 40%.
- Adjusted Earnings Per Share represents Adjusted Net Income divided by the actual Class A and Class B shares outstanding as of the end of the reporting period for basic Adjusted Earnings Per Share, and to the extent dilutive, we add unvested deferred equity units and performance units to the total shares outstanding to compute diluted Adjusted Earnings Per Share. As a result of our structure, which includes a non-controlling interest, we feel that it is important to management and investors to supplement our consolidated financial statements presented on a GAAP basis with Adjusted Earnings Per Share, a non-GAAP financial measure of earnings, as this measure provides a perspective of recurring earnings per share of the Company as a whole as opposed to being limited to our Class A common stock.

These adjustments, and the non-GAAP financial measures that are derived from them, provide supplemental information to analyze our operations between periods and over time. Investors should consider our non-GAAP financial measures in addition to, and not as a substitute for, financial measures prepared in accordance with GAAP.

The following tables contain reconciliations of net income to Adjusted EBITDA, Adjusted Net Income and Adjusted Earnings Per Share (amounts in thousands except per share amounts).

Adjusted EBITDA

		Y	ed December 31	1,		
		2015		2014		2013
Reconciliation of non-GAAP financial measure:						
Net income	\$	11,085	\$	10,708	\$	17,168
GAAP Provision for income taxes		6,969		6,386		2,148
Delaware Franchise Tax		190		180		125
Interest expense		261		381		447
Interest income		(72)		(69)		(92)
Partner incentive allocations (A)				_		(6,000)
Depreciation and amortization		2,359		1,968		1,944
Equity-based compensation		1,524		1,044		2,222
Other adjustments (B)		(458)		543		(639)
Adjusted EBITDA	\$	21,858	\$	21,141	\$	17,324
Adjusted EBITDA Margin		29.1 %	o	30.4%		28.8 %
Adjusted Net Income and Adjusted Earnings Per Share						
Reconciliation of non-GAAP financial measure:						
Net income	\$	11,085	\$	10,708	\$	17,168
GAAP Provision for income taxes	Ψ	6,969	Ψ	6,386	Ψ	2,148
Delaware Franchise Tax		190		180		125
Partner incentive allocations (A)				_		(6,000)
Other adjustments (B)		(458)		543		(639)
Adjusted earnings before provision for income taxes		17,786		17,817		12,802
Adjusted provision for income taxes:		17,700		17,017		12,002
Adjusted provision for income taxes (40% assumed tax						
rate)		(7,114)		(7,127)		(5,121)
1440)		(/,111)		(7,127)		(0,121)
Adjusted net income	\$	10,672	\$	10,690	\$	7,681
Adjusted earnings per share/unit:						
Basic	\$	0.84	\$	0.87	\$	0.64
Diluted	\$	0.78	\$	0.86	\$	0.62
Shares/units outstanding:						
Basic Class A shares outstanding		7,990		7,768		7,523
Basic Class B shares/units outstanding		4,695		4,520		4,465
Total basic shares/units outstanding		12,685		12,288		11,988
Diluted Class A shares outstanding		7,990		7,768		7,523
Diluted Class B shares/units outstanding (C)		5,666		4,663		4,869
Total diluted shares/units outstanding		13,656		12,431		12,392

⁽A) Partner incentive allocations, prior to our initial public offering, were treated as distributions of net income and recorded when paid. Upon the completion of our reorganization and initial public offering, we account for partner incentive payments as an expense in our Statement of Operations and have reflected the related adjustments in our historical financial information. Accordingly, this has the effect of increasing compensation expense relative to the amounts that have been recorded historically in our financial statements.

	Yea	ar Ended Decembe	r 31,	
	2015	2014		2013
Loss on sub-lease (a)	\$	\$	- \$	(77)
Client reimbursement	46	125	j	249
IPO professional fees	_	_	-	83
Initial public offering-related non-principal bonuses	_	_	-	754
Acquisition costs (b)	281	_	-	127
Severance	48	_	-	_
Life insurance proceeds (c)	_	_	-	(3,010)
Non-acquisition expansion costs (d)	361	240)	_
Other (e)	 (1,194)	178	<u> </u>	1,235
Total other adjustments	\$ (458)	\$ 543	\$	(639)

- (a) Reflects the amortization recognized, on a present value basis, between the per square foot rental rate for our Company's primary lease and a sub-lease that we signed in 2011 with a sub-tenant for our headquarters in New York.
- (b) In 2015, primarily represents legal fees of \$105 and other professional fees of \$164 associated with the Jamison acquisition. In 2013, represents the legal and accounting fees associated with the closing of the Ten-Sixty Asset Management, LLC acquisition, legal fees related to various strategic initiatives in 2013 and transition expenses related to integrating the Ten-Sixty Asset Management, LLC acquisition.
- (c) Represents proceeds to the Company which was the beneficiary on a key-man policy in the name of our former Chief Executive Officer.
- (d) In 2015, represents \$292 of accrued earnout and \$69 of professional fees related to our Richmond, VA office expansion. In 2014, represents \$185 of accrued earnout and \$55 of professional fees related to our Richmond, VA office expansion.
- (e) In 2015, represents professional fees of \$57 related to the initial award agreements of restricted stock unit grants, relocation expenses for a specific partner of \$28, software implementation costs of \$40, professional fees of \$49 related to a telecom project and compensatory incentive fees of \$11 paid to a former Marathon Capital Group, LLC principal. This was offset by a fair value adjustment to the Milbank contingent purchase price consideration of (\$82), a fair value adjustment to the Jamison contingent purchase price consideration of (\$87) and a true-up adjustment to our tax receivable agreement of (\$1,209). The adjustment in fair value of the tax receivable agreement is the result in a reduction in future effective corporate tax rate in New York City as a result of a law change. The reduction in the future effective corporate tax rate will result in less tax benefits being recognized by the Company from future amortization reducing its liability pursuant to the tax receivable agreement. In 2014, represents \$51 in professional fees related to the modification of certain partner redemption notes, a fair value adjustment to the Milbank contingent consideration of \$541, a one-time charitable donation of \$30, professional fees of \$13 related to the estate of our former Chief Executive Officer, compensatory incentive fees of \$178 paid to a former Marathon Capital Group, LLC principal and \$78 of professional fees related to our shelf registration filing, offset by an \$713 true-up adjustment to our tax receivable agreement. In 2013, represents the accrual of Quarterly Income Payments, as defined in the MW Commodity Advisors, LLC purchase agreement, a fair value adjustment to the Milbank contingent purchase price consideration of \$148, and a \$781 charge related to payments to be made through November 2014 to a relative of our former Chief Executive Officer and \$30 in related legal fees. Also, \$37 of legal fees related to the simultaneous redemption and contribution of investors of one of the Silvercrest funds
- (C) Includes 4,911 unvested deferred equity units and 966,510 unvested restricted stock units as of December 31, 2015.

Liquidity and Capital Resources

Historically, the working capital needs of our business have primarily been met through cash generated by our operations. We expect that our cash and liquidity requirements in the next twelve months will be met primarily through cash generated by our operations.

On June 24, 2013, the subsidiaries of Silvercrest L.P. entered into a \$15.0 million credit facility with City National Bank. The subsidiaries of Silvercrest L.P. are the borrowers under such facility and Silvercrest L.P. guarantees the obligations of its subsidiaries under the credit facility. The credit facility is secured by certain assets of Silvercrest L.P. and its subsidiaries. The credit facility consists of a \$7.5 million delayed draw term loan that matures on June 24, 2020 and a \$7.5 million revolving credit facility that matures on December 24, 2016. The loan bears interest at either (a) the higher of the prime rate plus a margin of 0.05 percentage points and 2.5% or (b) the LIBOR rate plus 3 percentage points, at the borrowers' option. On June 28, 2013, the borrowers borrowed \$7 million under the revolving credit facility to partially fund a \$10.0 million distribution that was made in July 2013 to the existing limited partners of Silvercrest L.P. prior to the closing of our initial public offering. As of December 31, 2015 and 2014, there were no borrowings outstanding on the revolving credit facility. As of December 31, 2015 and 2014, no amount has been drawn on the term loan credit facility and the borrowers may draw up to the full amount of the term loan through June 25, 2018. Borrowings under the term loan on or prior to June 24, 2015 will be payable in twenty equal quarterly installments. Borrowings under the term loan after June 24, 2015 will be payable in equal quarterly installments through the maturity date. The new credit facility contains restrictions on, among other things, (i) incurrence of additional debt, (ii) creating liens on certain assets, (iii) making certain investments, (iv) consolidating, merging or otherwise disposing of substantially all of our assets, (v) the sale of certain assets, and (vi) entering into transactions with affiliates. In addition, the credit facility contains certain financial covenants including a test on discretionary assets under management, maximum debt to EBITDA and a fixed charge coverage ratio. The credit facility contains customary events of default, including the occurrence of a change in control which includes a person or group of persons acting together acquiring more than 30% of total voting securities of Silvercrest. Any undrawn amounts under this facility would be available to fund future acquisitions or for working capital purposes, if needed. We were in compliance with the covenants under the credit facility as of December 31, 2015 and 2014.

Our ongoing sources of cash will primarily consist of management fees and family office services fees, which are principally collected quarterly. We will primarily use cash flow from operations to pay compensation and related expenses, general and administrative expenses, income taxes, debt service, capital expenditures, distributions to Class B unit holders and dividends on shares of our Class A common stock.

Seasonality typically affects cash flow since the first quarter of each year includes as a source of cash, the prior year's annual performance fee payments, if any, from our various funds and external investment strategies and, as a use of cash, the prior fiscal year's incentive compensation. We believe that we have sufficient cash from our operations to fund our operations and commitments for the next twelve months.

The following table sets forth certain key financial data relating to our liquidity and capital resources as of December 31, 2015, December 31, 2014 and December 31, 2013.

	Years Ended December 31,									
(in thousands)		2015			2013					
Cash and cash equivalents	\$	31,562	\$	30,820	\$	27,122				
Accounts receivable	\$	4,502	\$	4,534	\$	5,405				
Due from Silvercrest Funds	\$	4,330	\$	3,797	\$	2,653				

We anticipate that distributions to the Principals of Silvercrest L.P. will continue to be a material use of our cash resources and will vary in amount and timing based on our operating results and dividend policy. We pay and intend to continue paying quarterly cash dividends to holders of our Class A common stock. We are a holding company and have no material assets other than our ownership of interests in Silvercrest L.P. As a result, we will depend upon distributions from Silvercrest L.P. to pay any dividends to our Class A stockholders. We expect to cause Silvercrest L.P. to make distributions to us in an amount sufficient to cover dividends, if any, declared by us. Our dividend policy has certain risks and limitations, particularly with respect to liquidity. Although we expect to pay dividends according to our dividend policy, we may not pay dividends according to our policy, or at all, if, among other things, we do not have the cash necessary to pay our intended dividends or our subsidiaries are prevented from making a distribution to us under the terms of our current credit facility or any future financing. To the extent we do not have cash on hand sufficient to pay dividends, we may decide not to pay dividends. By paying cash dividends rather than investing that cash in our future growth, we risk slowing the pace of our growth, or not having a sufficient amount of cash to fund our operations or unanticipated capital expenditures, should the need arise.

Our purchase of Class B units in Silvercrest L.P. that occurred concurrently with the consummation of our initial public offering, and the future exchanges of Class B units of Silvercrest L.P., are expected to result in increases in our share of the tax basis of the tangible and intangible assets of Silvercrest L.P. at the time of our acquisition and these future exchanges, which will increase the tax depreciation and amortization deductions that otherwise would not have been available to us. These increases in tax basis and tax depreciation and amortization deductions are expected to reduce the amount of tax that we would otherwise be required to pay in the future. We entered into a tax receivable agreement with the current principals of Silvercrest L.P. and any future employee-holders of Class B units pursuant to which we agreed to pay them 85% of the amount of cash savings, if any, in U.S. federal, state and local income tax that we actually realize as a result of these increases in tax basis and certain other tax benefits related to entering into the tax receivable agreement, including tax benefits attributable to payments thereunder. The timing of these payments is currently unknown. The payments to be made pursuant to the tax receivable agreement will be a liability of Silvercrest and not Silvercrest L.P., and thus this liability has been recorded as an "other liability" on our Consolidated Statement of Financial Condition. For purposes of the tax receivable agreement, cash savings in income tax will be computed by comparing our actual income tax liability to the amount of such taxes that we would have been required to pay had there been no increase in our share of the tax basis of the tangible and intangible assets of Silvercrest L.P.

The actual increase in tax basis, as well as the amount and timing of any payments under the tax receivable agreement, will vary depending upon a number of factors, including the timing of exchanges, the price of shares of our Class A common stock at the time of the exchange, the extent to which such exchanges are taxable, the amount and timing of our income and the tax rates then applicable. Nevertheless, we expect that as a result of the size of the increases in the tax basis of our tangible and intangible assets, the payments that we may make under the tax receivable agreement likely will be substantial. Assuming no material changes in the relevant tax law and that we earn sufficient taxable income to realize the full tax benefit of the increased depreciation and amortization of our assets, we expect that future payments to the selling principals of Silvercrest L.P. in respect of our purchase of Class B units from them will aggregate approximately \$14.7 million. Future payments to current principals of Silvercrest L.P. and future holders of Class B units in respect of subsequent exchanges would be in addition to these amounts and are expected to be substantial. We intend to fund required payments pursuant to the tax receivable agreement from the distributions received from Silvercrest L.P.

Cash Flows

The following table sets forth our cash flows for the years ended December 31, 2015, 2014 and 2013. Operating activities consist of net income subject to adjustments for changes in operating assets and liabilities, depreciation, and equity-based compensation expense. Investing activities consist primarily of acquiring and selling property and equipment, distributions received from investments in investment funds, and cash paid as part of business acquisitions. Financing activities consist primarily of contributions from partners, distributions to partners, the issuance and payments on partner notes, other financings, and earnout payments related to business acquisitions.

Tears Ended December 51,									
	2015		2014	2013					
\$	16,243	\$	20,351	\$	26,387				
	(3,936)		(2,034)		(3,479)				
	(11,565)		(14,619)		(9,229)				
\$	742	\$	3,698	\$	13,679				
	\$	2015 \$ 16,243 (3,936) (11,565)	\$\frac{16,243}{(3,936)}\$\$\tag{17,565}\$\$	2015 2014 \$ 16,243 \$ 20,351 (3,936) (2,034) (11,565) (14,619)	\$ 16,243 \$ 20,351 \$ (3,936) (2,034) (11,565) (14,619)				

Operating Activities

Year Ended December 31, 2015 versus Year Ended December 31, 2014

Operating activities provided \$16.2 million and \$20.4 million for the years ended December 31, 2015 and 2014, respectively. This difference was primarily the result of increased payouts of accrued compensation of \$4.5 million, increased prepaid expenses and other assets of \$1.7 million due mainly to the timing of certain payments to vendors, an increase in taxes receivable and an adjustment to the fair value of our tax receivable agreement of \$1.2 million. This was partially offset by increased net income of \$0.4 million, decreased accounts payable and accrued expenses of \$0.8 million due to the timing of certain payments to vendors, distributions received from investment funds of \$1.3 million related to performance fees and a decrease in equity income from investments of \$1.2 million as a result of lower performance fees in 2015.

Year Ended December 31, 2014 versus Year Ended December 31, 2013

Operating activities provided \$20.4 million and \$26.4 million for years ended December 31, 2014 and 2013, respectively. This difference is primarily the result of decreased net income and accrued compensation of \$6.5 million and \$3.8 million, respectively, as a result of the payment of partner incentives that are part of compensation expense subsequent to our initial public offering as compared to the same period in the prior year. Our working capital increased by approximately \$0.4 million primarily as a result of increased revenue offset by a decrease in the change to accrued compensation due to the recognition of partner incentive payment compensation expense beginning in the third quarter of 2013.

Investing Activities

Year Ended December 31, 2015 versus Year Ended December 31, 2014

For the years ended December 31, 2015 and 2014, investing activities used \$3.9 million and \$2.0 million, respectively. The increase in the use of cash in investing was primarily the result of \$3.6 million paid at the closing of the Jamison Acquisition in 2015 and a decrease in restricted certificates of deposit and escrow of \$0.4 million. This was partially offset by a decrease in earnout payments of \$1.8 million related to the Marathon Capital Group, LLC acquisition and a decrease in purchases of \$0.3 million of furniture, equipment and leasehold improvements. No investing activity-related earnout payments were made during the year ended December 31, 2015.

Year Ended December 31, 2014 versus Year Ended December 31, 2013

For the years ended December 31, 2014 and 2013, investing activities used \$2.0 million and \$3.5 million, respectively. The decrease in the use of cash in investing was primarily the result of \$2.5 million paid at the closing of the acquisition of Ten-Sixty Asset Management LLC in 2013 and a decrease in restricted certificates of deposit and escrow of \$0.4 million. This was partially offset by an increase in earnout payments of \$1.1 million related to the Marathon Capital Group, LLC acquisition and an increase in purchases of \$0.4 million of furniture, equipment and leasehold improvements.

Financing Activities

Year Ended December 31, 2015 versus Year Ended December 31, 2014

For the years ended December 31, 2015 and 2014, financing activities used \$11.6 million and \$14.6 million, respectively. Dividends of \$3.8 million and \$3.7 million were paid during 2015 and 2014, respectively. Distributions to principals of Silvercrest L.P. increased during 2015 by \$0.3 million as compared to the previous year. Borrowings under credit facility decreased by \$3.0 million in 2015 as compared to the previous year.

Year Ended December 31, 2014 versus Year Ended December 31, 2013

For the years ended December 31, 2014 and 2013, financing activities used \$14.6 million and \$9.2 million, respectively. Dividends of \$3.7 million and \$0.7 million were paid during 2014 and 2013, respectively. Distributions decreased during 2014 by \$24.1 million as compared to the previous year when \$10.0 million of pre-initial public offering distributions were paid to partners and as a result of the treatment of partner incentive payments as compensation expense instead of distributions subsequent to our initial public offering. During 2013, we had net borrowings under our credit facility of \$3.0 million, and net proceeds after the purchase of Class B units from partners of Silvercrest L.P. from our initial public offering of \$19.9 million.

We anticipate that distributions to principals of Silvercrest L.P. will continue to be a material use of our cash resources, and will vary in amount and timing based on our operating results and dividend policy.

As described below, we have outstanding fixed rate notes payable to Jamison, Eaton & Wood, Inc. and its principals, Ten-Sixty and Milbank related to the Jamison, Ten-Sixty and Milbank acquisitions, respectively, and variable rate notes issued to former principals of Silvercrest L.P. to redeem units held by them under which we exercised our call right upon their termination.

The aggregate principal amount of the note related to the Ten-Sixty acquisition is payable in quarterly installments from March 31, 2015 through March 31, 2017 of \$0.1 million each.

As of December 31, 2015, \$0.5 million remained outstanding on the note payable related to the Ten-Sixty acquisition. The principal amount outstanding under this note bears interest at the rate of 5% per annum. There was no accrued but unpaid interest on the note payable related to the Ten-Sixty acquisition as of December 31, 2015.

As of December 31, 2014, \$0.9 million remained outstanding on the note payable related to the Ten-Sixty acquisition. There was no accrued but unpaid interest on the notes payable related to the Ten-Sixty acquisition as of December 31, 2014.

As of December 31, 2015, \$0 remained outstanding on the notes payable related to the Milbank acquisition.

As of December 31, 2014, \$0.6 million remained outstanding on the notes payable related to the Milbank acquisition. Accrued but unpaid interest on the notes payable related to the Milbank acquisition was approximately \$5 thousand as of December 31, 2014.

As of December 31, 2015 and 2014, there were no borrowings outstanding on our revolving credit facility with City National Bank.

On June 3, 2013, we redeemed units from two of our former principals. In conjunction with this redemption, we issued promissory notes with an aggregate principal amount of approximately \$5.3 million, subject to downward adjustments to the extent of any breach by the holders of such notes. The principal amounts of the notes were originally payable in four equal annual installments on each of June 3, 2014, 2015, 2016 and 2017. The principal amount outstanding under these notes bear interest at the U.S. Prime Rate plus 1% in effect at the time payments are due. The June 3, 2014 payment was not made as it was being assessed as to whether the former principals had complied with the note covenants and whether any reduction to these notes should be made. In October 2014, certain reductions totaling \$1.7 million were agreed to, based upon a review of the note covenants. As a result, the principal amounts of the notes of \$3.6 are payable in four equal installments of approximately \$0.9 million on November 1, 2014, and on each of August 1, 2015, 2016 and 2017. The principal amounts outstanding under these notes bear interest at the U.S. Prime Rate plus 1% in effect at the time payments are due. As of December 31, 2015 and 2014, \$1.8 million and \$2.7 million remained outstanding on these notes and accrued but unpaid interest was approximately \$32.0 thousand and \$19.0 thousand, respectively.

On June 30, 2015, we issued promissory notes in an aggregate principal amount of approximately \$2.2 million in connection with the Jamison Acquisition. The principal amount outstanding under the notes bears interest at 5%. The principal amounts of the notes are payable in three equal installments of approximately \$0.7 million on each of June 30, 2016, 2017 and 2018. Accrued but unpaid interest on the notes payable related to the Jamison Acquisition was \$55 thousand as of December 31, 2015.

Contractual Obligations

The following table sets forth information regarding our consolidated contractual obligations as of December 31, 2015.

		Payments Due by Period										
		Less Than							More Than			
	Total			1 Year 1-3 Years		3-5 Years		5 Years				
					(in th	ousands)						
Operating leases (1)	\$	63,487	\$	3,854	\$	4,689	\$	11,275	\$	43,669		
Capital leases		440		173		256		11		_		
Tax receivable agreement (2)		14,654		703		1,505		1,598		10,848		
Notes payable		4,428		1,995		2,433		_		_		
Total	\$	83,009	\$	6,725	\$	8,883	\$	12,884	\$	54,517		

- (1) In December 2015, we extended our lease for our New York City office space. The extended lease period begins October 1, 2017 and expires on September 30, 2028. The estimated payments for operating leases included above include amounts for this lease extension.
- (2) The estimated payments under the tax receivable agreement as of December 31, 2015 are described above under "Liquidity and Capital Resources".

 However, amounts payable under the tax receivable agreement will increase upon exchanges of Class B units for our Class A common stock, with the increase representing 85% of the estimated future tax benefits, if any, resulting from the exchanges. The actual amount and timing of payments associated with our existing payable under our tax receivable agreements or future exchanges, and associated tax benefits, will vary depending upon a number of factors as described under "Liquidity and Capital Resources."

Off-Balance Sheet Arrangements

We did not have any significant off-balance sheet arrangements as of December 31, 2015 or December 31, 2014.

Critical Accounting Policies and Estimates

The preparation of the consolidated financial statements requires management to make estimates and assumptions that affect the reported amounts of assets and liabilities, the disclosure of contingent assets and liabilities at the date of the consolidated financial statements and the reported amounts of revenues, expenses and other income reported in the consolidated financial statements and the accompanying notes. We base our estimates on historical experience and on various other assumptions that are believed to be reasonable under current circumstances, our results of which form the basis for making judgments about the carrying value of assets and liabilities that are not readily available from other sources. Actual results could differ from those estimates. Significant estimates and assumptions made by management include the fair value of acquired assets and liabilities, impairment of goodwill and intangible assets, revenue recognition, equity based compensation, accounting for income taxes, and other matters that affect the consolidated financial statements and related disclosures. Accounting policies are an integral part of our consolidated financial statements. An understanding of these accounting policies is essential when reviewing our reported results of operations and our financial condition. Management believes that the critical accounting policies and estimates discussed below involve additional management judgment due to the sensitivity of the methods and assumptions used.

Business Combinations

We account for business combinations using the acquisition method of accounting. The acquisition method of accounting requires that purchase price, including the fair value of contingent consideration, of the acquisition be allocated to the assets acquired and liabilities assumed using the estimated fair values determined by management as of the acquisition date.

For acquisitions completed subsequent to January 1, 2009, we measure the fair value of contingent consideration at each reporting period using a probability-adjusted discounted cash flow method based on significant inputs not observable in the market and any change in the fair value from either the passage of time or events occurring after the acquisition date, is recorded in earnings. In relation to our acquisitions of Milbank and Jamison, the fair value of the contingent consideration was based on discounted cash flow models using projected EBITDA for each earnout period. The discount rate applied to the projected EBITDA was determined based on our weighted average cost of capital and considered that the overall risk associated with the payments was similar to the overall risks of our business as there is no target, floor or cap associated with the contingent payments.

Goodwill and Intangible Assets

Goodwill consists of the excess of the purchase price over the fair value of identifiable net assets of businesses acquired. Goodwill is not amortized and is generally evaluated for impairment using a two-step process that is performed at least annually, or whenever events or circumstances indicate that impairment may have occurred.

We account for Goodwill under Accounting Standard Codification ("ASC") No. 350, "Intangibles - Goodwill and Other," which provides an entity the option to first perform a qualitative assessment of whether a reporting unit's fair value is more likely than not less than its carrying value, including goodwill. In performing its qualitative assessment, an entity considers the extent to which adverse events or circumstances identified, such as changes in economic conditions, industry and market conditions or entity specific events, could affect the comparison of the reporting unit's fair value with its carrying amount. If an entity concludes that the fair value of a reporting unit is more likely than not less than its carrying amount, the entity is required to perform the currently prescribed two-step goodwill impairment test to identify potential goodwill impairment and, accordingly, measure the amount, if any, of goodwill impairment loss to be recognized for that reporting unit. We utilized this option when performing our annual impairment assessment in 2015, 2014 and 2013, and concluded that our single reporting unit's fair value was more likely than not greater than its carrying value, including goodwill.

Revenue Recognition

Investment advisory fees are typically billed quarterly in advance at the beginning of the quarter or in arrears after the end of the quarter, based on a contractual percentage of the assets managed. Family office services fees are also typically billed quarterly in advance at the beginning of the quarter or in arrears after the end of the quarter based on a contractual percentage of the assets managed or upon a contractually agreed-upon flat fee arrangement. Revenue is recognized on a ratable basis over the period in which services are performed.

We account for performance-based revenue in accordance with ASC 605-20-S99, Accounting for Management Fees Based on a Formula, by recognizing performance fees and allocations as revenue only when it is certain that the fee income is earned and payable pursuant to the relevant agreements. In certain arrangements, we are only entitled to receive performance fees and allocations when the return on assets under management exceeds certain benchmark returns or other performance targets. We record performance fees and allocations as a component of revenue.

Because the majority of our revenues are earned based on assets under management that have been determined using fair value methods and since market appreciation/depreciation has a significant impact on our revenue, we have presented our assets under management using the GAAP framework for measuring fair value. That framework provides a three-level fair value hierarchy that prioritizes the inputs to valuation techniques used to measure fair value. The hierarchy gives the highest priority to unadjusted quoted prices in active markets for identical assets or liabilities (Level 1) and the lowest priority to unobservable inputs based on company assumptions (Level 3). A financial instrument's categorization within the fair value hierarchy is based upon the lowest level of input that is significant to the instrument's fair value measurement. The three levels within the fair value hierarchy are described as follows:

- · Level 1—includes quoted prices (unadjusted) in active markets for identical instruments at the measurement date. The types of financial instruments included in Level 1 include unrestricted securities, including equities listed in active markets.
- Level 2—includes inputs other than quoted prices that are observable for the instruments, including quoted prices for similar instruments in active markets, quoted prices for identical or similar instruments in markets that are not active, or inputs other than quoted prices that are observable for the instruments. The type of financial instruments in this category include less liquid and restricted securities listed in active markets, securities traded in other than active markets, government and agency securities, and managed funds whose net asset value is based on observable inputs.
- Level 3—includes one or more significant unobservable inputs. Financial instruments that are included in this category include assets under management primarily comprised of investments in privately held entities, limited partnerships, and other instruments where the fair value is based on unobservable inputs.

The table below summarizes the approximate amount of assets under management for the periods indicated for which fair value is measured based on Level 1, Level 2 and Level 3 inputs.

	 Level 1		2	Level 3		Total	
	 (in billions)						
December 31, 2015 AUM	\$ 12.5	\$	3.2 \$	2.4	\$	18.1	
December 31, 2014 AUM	\$ 11.7	\$	3.7 \$	2.5	\$	17.9	

As substantially all our assets under management are valued by independent pricing services based upon observable market prices or inputs, we believe market risk is the most significant risk underlying valuation of our assets under management, as discussed under the heading "Risk Factors" in this annual report.

The average value of our assets under management for the year ended December 31, 2015 was approximately \$18.0 billion. Assuming a 10% increase or decrease in our average assets under management and the change being proportionately distributed over all our products, the value would increase or decrease by approximately \$1.8 billion for the year ended December 31, 2015, which would cause an annualized increase or decrease in revenues of approximately \$7.6 million for the year ended December 31, 2015, at a weighted average fee rate for the year ended December 31, 2015 of 0.42%.

The average value of our assets under management for the year ended December 31, 2014 was approximately \$16.8 billion. Assuming a 10% increase or decrease in our average assets under management and the change being proportionately distributed over all our products, the value would increase or decrease by approximately \$1.7 billion for the year ended December 31, 2014, which would cause an annualized increase or decrease in revenues of approximately \$6.9 million for the year ended December 31, 2014, at a weighted average fee rate for the year ended December 31, 2014 of 0.41%.

Equity-Based Compensation

Deferred Equity Units

Equity-based compensation cost relating to the issuance of share-based awards to principals is based on the fair value of the award at the date of grant, which is expensed ratably over the requisite service period, net of estimated forfeitures. Prior to our initial public offering, the fair value of the award was based upon the calculation of a per unit limited partnership interest of Silvercrest L.P. company utilizing both discounted cash flow and guideline company valuation methodologies. Subsequent to our initial public offering, the fair value of the award is based upon the per share price of our Class A common stock. The forfeiture assumption is ultimately adjusted to the actual forfeiture rate. Therefore, changes in the forfeiture assumptions may affect the timing of the total amount of expense recognized over the vesting period. The service period is the period over which the employee performs the related services, which is normally the same as the vesting period. Equity-based awards that do not require future service are expensed immediately. Equity-based awards that have the potential to be settled in cash at the election of the employee are classified as liabilities, or Liability Awards, and are adjusted to fair value at the end of each reporting period. Distributions associated with Liability Awards not expected to vest are accounted for as part of compensation expense in our Consolidated Statements of Operations.

In order to determine the fair value of our limited partnership interests underlying equity-based compensation awards issued prior to our initial public the offering, we first determined the market value of our invested capital, or MVIC. Our MVIC was estimated using a combination of two generally accepted approaches: the income approach using the discounted cash flow method, or DCF, and the market-based approach using the comparable company method. The DCF method estimates enterprise value based on the estimated present value of future net cash flows the business is expected to generate over a forecasted period and an estimate of the present value of cash flows beyond that period, which is referred to as terminal value. The estimated present value is calculated using our weighted average cost of capital, which accounts for the time value of money and the appropriate degree of risks inherent in the business. The market-based approach considers multiples of financial metrics based trading multiples of a selected peer group of companies. These multiples are then applied to our financial metrics to derive a range of indicated values. Once calculated, the discounted cash flow and comparable company methods are then weighted. Estimates of the volatility of our limited partnership interests were based on available information regarding the volatility of common stock of comparable, publicly traded companies.

Prior to our initial public offering, the fair value of the limited partnership interests underlying equity-based compensation awards were determined in accordance with the guidelines outlined in the American Institute of Certified Public Accountants Practice Aid, "Valuation of Privately Held Company Equity Securities Issued as Compensation." The assumptions we used in the valuation model were based on future expectations combined with management judgment. Because there had been no public market for our limited partnership units, management exercised significant judgment and considered numerous objective and subjective factors to determine the fair value of our limited partnership interests as of the date of each equity-based compensation award grant, including the following factors:

- the provisions of our limited partnership agreement;
- · our operating and financial performance;
- · current business conditions and projections;
- lack of control discount:
- · lack of marketability discount;
- the likelihood of achieving a liquidity event for the limited partnership interests underlying these equity-based compensation awards, such as an initial public offering or sale of our company, given prevailing market conditions;
- · historical trading activity of comparable publicly traded companies;
- the market performance of comparable publicly traded companies; and
- the U.S. and global capital market conditions.

In February 2010, we granted 15,808 units with fair value at grant date of \$68.36 per unit. By February 2011, U.S. markets improved which resulted in an increase in our valuation and the market value of comparable companies. As a result of these factors in addition to organic growth, we projected increases in our budget for 2011 as compared to our actual performance in 2010. In February 2011, we granted 10,802 units with fair value at grant date of \$148.35 per unit. Our valuation determined a MVIC by weighting the DCF approach at 50% and the market-based approach at 50%. Our MVIC reflected a discount for lack of control of 13% based on the existence of a non-managing partnership interest and a discount for lack of marketability of 20% based on a liquidity event expected to occur within approximately twelve months. In February 2012, we granted 1,000 units with fair value at grant date of \$207.71 per unit. The U.S. markets continued to improve into the first quarter of 2012 as compared to the end of 2011. As a result, we projected increases in our 2012 budget as compared to actual performance in 2011. Our valuation for the February 2012 grants was determined using a market-based approach.

Restricted Stock Units

On November 2, 2012, our board of directors adopted the 2012 Equity Incentive Plan.

The purposes of the 2012 Equity Incentive Plan are to (i) align the long-term financial interests of our employees, directors, consultants and advisers with those of our stockholders; (ii) attract and retain those individuals by providing compensation opportunities that are consistent with our compensation philosophy; and (iii) provide incentives to those individuals who contribute significantly to our long-term performance and growth. To accomplish these purposes, the 2012 Equity Incentive Plan provides for the grant of units of SLP. The 2012 Equity Incentive Plan also provides for the grant of stock options, stock appreciation rights, or SARs, restricted stock awards, restricted stock units, performance-based stock awards and other stock-based awards (collectively, stock awards) based on our Class A common stock. Awards may be granted to employees, including officers, members, limited partners or partners who are engaged in the business of one or more of our subsidiaries, as well as non-employee directors and consultants.

It is initially anticipated that awards under the 2012 Equity Incentive Plan granted to our employees will be in the form of units of SLP or shares of our Class A common stock that will not vest until a specified period of time has elapsed, or other vesting conditions have been satisfied as determined by the Compensation Committee of the Company's board of directors, and which may be forfeited if the vesting conditions are not met. During the period that any vesting restrictions apply, unless otherwise determined by the Compensation Committee, the recipient of awards that vest in the form of units of SLP will be eligible to participate in distributions of income from SLP. In addition, before the vesting conditions have been satisfied, the transferability of such units is generally prohibited and such units will not be eligible to be exchanged for cash or shares of our Class A common stock.

In August 2015, we granted 966,510 restricted stock units ("RSUs") under the 2012 Equity Incentive Plan at a fair value of \$13.23 per share to existing Class B unit holders. These RSUs will vest and settle in the form of Class B units of SLP. Twenty-five percent of the RSUs granted vest and settle on each of the first, second, third and fourth anniversaries of the grant date.

Income Taxes

Silvercrest L.P., our operating company, is not subject to federal and state income taxes, since all income, gains and losses are passed through to its partners. Our operating company is subject to New York City Unincorporated Business Tax. We, including our affiliated incorporated entities, are subject to federal and state corporate income tax, which requires an asset and liability approach to the financial accounting and reporting of income taxes. With respect to our incorporated entities, the annual tax rate is based on the income, statutory tax rates and tax planning opportunities available in the various jurisdictions in which we operate. Tax laws are complex and subject to different interpretations by the taxpayer and respective governmental taxing authorities. Judgment is required in determining the tax expense and in evaluating tax positions. The tax effects of an uncertain tax position, or UTP, taken or expected to be taken in income tax returns are recognized only if it is "more likely-than-not" to be sustained on examination by the taxing authorities, based on its technical merits as of the reporting date. The tax benefits recognized in the financial statements from such a position are measured based on the largest benefit that has a greater than 50% likelihood of being realized upon ultimate settlement. We recognize estimated interest and penalties related to UTPs in income tax expense.

We recognize the benefit of a UTP in the period when it is effectively settled. Previously recognized tax positions are derecognized in the first period in which it is no longer more likely than not that the tax position would be sustained upon examination.

Recently Issued Accounting Pronouncements

Information regarding recent accounting developments and their impact on Silvercrest can be found in Note 2. "Summary of Significant Accounting Policies" in the "Notes to Consolidated Financial Statements" in "— Item 8. Financial Statements and Supplementary Data" of this filing.

Item 7A. Qualitative and Quantitative Disclosures Regarding Market Risk

Our exposure to market risk is directly related to our role as investment adviser for the separate accounts we manage and the funds for which we act as sub-investment adviser. Most of our revenue for the years ended December 31, 2015, 2014 and 2013 was derived from advisory fees, which are typically based on the market value of assets under management. Accordingly, a decline in the prices of securities would cause our revenue and income to decline due to a decrease in the value of the assets we manage. In addition, such a decline could cause our clients to withdraw their funds in favor of investments offering higher returns or lower risk, which would cause our revenue and income to decline further. Due to the nature of our business, we believe that we do not face any material risk from inflation. Please see our discussion of market risks in "—Critical Accounting Policies and Estimates—Revenue Recognition" which is part of Item 7. "Management's Discussion and Analysis of Financial Condition and Results of Operations."

Item 8. Financial Statements and Supplementary Data.

See "Index to Financial Statements" which appears on page F-1 of this report.

Item 9A. Controls and Procedures

Disclosure Controls and Procedures

Our management, including our Chief Executive Officer and Chief Financial Officer, evaluated the effectiveness of our disclosure controls and procedures (as such term is defined in Rules 13a-15(e) and 15d-15(e) under the Exchange Act of 1934, as amended) at December 31, 2015. Based on this evaluation, our Chief Executive Officer and Chief Financial Officer have concluded that our disclosure controls and procedures were effective at December 31, 2015.

Internal Control over Financial Reporting

There were no changes in our internal control over financial reporting that occurred during the quarter ended December 31, 2015 that have materially affected or are reasonably likely to materially affect our internal control over financial reporting.

Report of Management on Internal Control Over Financial Reporting

Company management is responsible for establishing and maintaining effective internal control over financial reporting as defined in Rule 13a-15(f) under the Exchange Act. Our internal control over financial reporting is a process designed to provide reasonable assurance regarding the reliability of financial reporting and the preparation of financial statements for external purposes in accordance with accounting principles generally accepted in the United States. There are inherent limitations in the effectiveness of internal control over financial reporting, including the possibility that misstatements may not be prevented or detected. Accordingly, even effective internal control over financial reporting can provide only reasonable assurance with respect to financial statement preparation. Furthermore, the effectiveness of internal controls can change with circumstances. Company management, including our Chief Executive Officer and Chief Financial Officer, evaluated the effectiveness of our internal control over financial reporting as of December 31, 2015, based on the 2013 version of the Internal Control - Integrated Framework set forth by the Committee of Sponsoring Organizations of the Treadway Commission in *Internal Control - Integrated Framework 2013*. Based on that assessment, management concluded that our internal control over financial reporting was effective as of December 31, 2015.

This annual report does not include an attestation report of our registered public accounting firm due to our status as an emerging growth company.

PART III.

Item 10. Directors, Executive Officers and Corporate Governance

Information required by this item will be included in our definitive Proxy Statement for our 2016 Annual Meeting of Stockholders, which will be filed within 120 days of the end of our fiscal year ended December 31, 2015 ("2016 Proxy Statement") and is incorporated herein by reference.

Item 11. Executive Compensation

Information required by this item will be included in the 2016 Proxy Statement and is incorporated herein by reference.

Item 12. Security Ownership of Certain Beneficial Owners and Management and Related Stockholder Matters

Information required by this item will be included in the 2016 Proxy Statement and is incorporated herein by reference.

Item 13. Certain Relationships and Related Transactions, and Director Independence

Information required by this item will be included in the 2016 Proxy Statement and is incorporated herein by reference.

Item 14. Principal Accounting Fees and Services

Information required by this item will be included in the 2016 Proxy Statement and is incorporated herein by reference.

PART IV.

Item 15. Exhibits, Financial Statement Schedules.

(a) The following documents are filed as part of this Annual Report on Form 10-K:

- (1) Financial Statements
 - (i) Consolidated Statements of Financial Condition as of December 31, 2015 and 2014
 - (ii) Consolidated Statements of Operations for the years ended December 31, 2015, 2014 and 2013
 - (iii) Consolidated Statements of Stockholders' Equity/Partners' Deficit for the years ended December 31, 2015, 2014 and 2013
 - (iv) Consolidated Statements of Cash Flows for the years ended December 31, 2015, 2014 and 2013
 - (v) Notes to Consolidated Financial Statements
- (2) Financial Statement Schedules

There are no Financial Statement Schedules filed as part of this Annual Report on 10-K, as the required information is not applicable.

(b) Exhibit Index:

Exhibit Number	Description
3.1*	Second Amended and Restated Certificate of Incorporation of Silvercrest Asset Management Group Inc. (incorporated by reference to Exhibit 3.1 to the Registrant's Registration Statement on Form S-1 filed April 19, 2013).
3.2*	Bylaws of Silvercrest Asset Management Group Inc. (incorporated by reference to Exhibit 3.2 to the Registrant's Registration Statement on Form S-1 filed April 19, 2013).
4.1*	Specimen Stock Certificate for Shares of Class A Common Stock (incorporated by reference to Exhibit 4.1 to the Registrant's Registration Statement on Form S-1 filed April 19, 2013).
4.2*	Exchange Agreement (incorporated by reference to Exhibit 4.2 to the Registrant's Registration Statement on Form S-1 filed April 19, 2013).
4.3*	Resale and Registration Rights Agreement (incorporated by reference to Exhibit 4.3 to the Registrant's Registration Statement on Form S-1 filed April 19, 2013).
4.4*	2012 Equity Incentive Plan (incorporated by reference to Exhibit 4.4 to the Registrant's Registration Statement on Form S-1 filed April 19, 2013).
4.6*	Form of February 2010 Deferred Equity Unit Award Agreement (incorporated by reference to Exhibit 4.6 to the Registrant's Registration Statement on Form S-1 filed April 19, 2013).
10.1*	Form of Second Amended and Restated Limited Partnership Agreement of Silvercrest L.P. (incorporated by reference to Exhibit 10.1 to the Registrant's Registration Statement on Form S-1 filed April 19, 2013).
10.2*	Tax Receivable Agreement (incorporated by reference to Exhibit 10.2 to the Registrant's Registration Statement on Form S-1 filed April 19, 2013).
10.3*	Form of Indemnification Agreement with Directors (incorporated by reference to Exhibit 10.3 to the Registrant's Registration Statement on Form S-1 filed April 19, 2013).
10.5*	Credit agreement (incorporated by reference to Exhibit 10.5 to the Registrant's Registration Statement on Form S-1 filed June 25, 2013).
10.6*	Form of 2012 Equity Incentive Plan Class B Restricted Stock Unit Award Agreement. (incorporated by reference to Exhibit 10.6 to the Registrant's Form 10-Q filed on August 6, 2015)
10.7**	First Amendment to Lease, dated December 23, 2015, by and between RXR 1330 Owner LLC and Silvercrest Asset Management Group LLC.
21.1**	List of subsidiaries
	65

Exhibit Number	Description				
23.1**	Consent of Deloitte & Touche LLP				
31.1**	Certification of the Company's Chief Executive Officer pursuant to Exchange Act Rules 13a-14(a)/15d-14(a), as adopted pursuant to Section 302 of the Sarbanes-Oxley Act of 2002.				
31.2**	Certification of the Company's Chief Financial Officer pursuant to Exchange Act Rules 13a-14(a)/15d-14(a), as adopted pursuant to Section 302 of the Sarbanes-Oxley Act of 2002.				
32.1***	Certification of the Company's Chief Executive Officer pursuant to 18 U.S.C. Section 1350, as adopted pursuant to Section 906 of the Sarbanes-Oxley Act of 2002.				
32.2***	Certification of the Company's Chief Financial Officer pursuant to 18 U.S.C. Section 1350, as adopted pursuant to Section 906 of the Sarbanes-Oxley Act of 2002.				
101.INS**	XBRL Instance Document				
101.SCH**	XBRL Taxonomy Extension Schema Document				
101.CAL**	XBRL Taxonomy Extension Calculation Linkbase Document				
101.LAB**	XBRL Taxonomy Extension Label Linkbase Document				
101.PRE**	XBRL Taxonomy Extension Presentation Linkbase Document				
101.DEF**	XBRL Taxonomy Extension Definition Linkbase Document				
* Previou	asly filed				

Previously filedFiled herewith

^{***} Furnished herewith

SIGNATURES

Pursuant to the requirements of Section 13 or 15(d) of the Securities Exchange Act of 1934, the Registrant has duly caused this report to be signed on its behalf by the undersigned, thereunto duly authorized, in the city of New York, state of New York on March 10, 2016.

SILVERCREST ASSET MANAGEMENT GROUP INC

By: /s/ Richard R. Hough III

Richard R. Hough III Chairman, Chief Executive Officer and President

By: /s/ Scott A. Gerard

Scott A. Gerard Chief Financial Officer

KNOW ALL MEN BY THESE PRESENTS, that each person whose signature appears below constitutes and appoints Richard R. Hough III and Scott A. Gerard his true and lawful attorneys-in-fact and agents, with full power to act separately and full power of substitution and resubstitution, for him and in his name, place and stead, in any and all capacities, to sign any and all amendments to this Annual Report on Form 10-K for the year ended December 31, 2015 and to file the same, with all exhibits thereto, and all other documents in connection therewith, with the Securities and Exchange Commission, granting unto said attorneys-in-fact and agents full power and authority to do and perform each and every act in person, hereby ratifying and confirming all that said attorneys-in-fact and agents or his substitute or substitutes may lawfully do or cause to be done by virtue hereof.

Pursuant to the requirements of the Securities Exchange Act of 1934, this report has been signed by the following persons on behalf of the Registrant and in the capacities indicated on the 10th day of March, 2016:

Signature	Title	Date
/s/ Richard R. Hough III Richard R. Hough III	Principal Executive Officer), Chairman and Director	March 10, 2016
/s/ Scott A. Gerard Scott A. Gerard	(Principal Financial and Accounting Officer)	March 10, 2016
/s/ Albert S. Messina Albert S. Messina	Managing Director, Portfolio Manager and Director	March 10, 2016
/s/ Winthrop B. Conrad, Jr. Winthrop B. Conrad, Jr.	Director	March 10, 2016
/s/ Wilmot H. Kidd III Wilmot H. Kidd III	Director	March 10, 2016
/s/ Richard S. Pechter Richard S. Pechter	Director	March 10, 2016

INDEX TO CONSOLIDATED FINANCIAL STATEMENTS

Silvercrest Asset Management Group Inc.

Report of Independent Registered Public Accounting Firm	F-2
Consolidated Statements of Financial Condition as of December 31, 2015 and December 31, 2014	F-3
Consolidated Statements of Operations for the years ended December 31, 2015, 2014 and 2013	$F_{-}4$
Consolidated Statements of Changes in Stockholders' Equity/Partners' Deficit for the years ended December 31, 2015, 2014 and 2013	F-5
Consolidated Statements of Cash Flows for the years ended December 31, 2015, 2014 and 2013	$F_{-}6$
Notes to Consolidated Financial Statements	F-8

REPORT OF INDEPENDENT REGISTERED PUBLIC ACCOUNTING FIRM

To the Board of Directors and Stockholders of Silvercrest Asset Management Group Inc.:

We have audited the accompanying consolidated statements of financial condition of Silvercrest Asset Management Group Inc. and Subsidiaries (the "Company") as of December 31, 2015 and 2014, and the related consolidated statements of operations, changes in stockholders' equity/partners' deficit, and cash flows for each of the three years in the period ended December 31, 2015. These consolidated financial statements are the responsibility of the Company's management. Our responsibility is to express an opinion on these consolidated financial statements based on our audits.

We conducted our audits in accordance with the standards of the Public Company Accounting Oversight Board (United States). Those standards require that we plan and perform the audit to obtain reasonable assurance about whether the consolidated financial statements are free of material misstatement. The Company is not required to have, nor were we engaged to perform, an audit of its internal control over financial reporting. Our audits included consideration of internal control over financial reporting as a basis for designing audit procedures that are appropriate in the circumstances, but not for the purpose of expressing an opinion on the effectiveness of the Company's internal control over financial reporting. Accordingly, we express no such opinion. An audit also includes examining, on a test basis, evidence supporting the amounts and disclosures in the consolidated financial statements, assessing the accounting principles used and significant estimates made by management, as well as evaluating the overall consolidated financial statement presentation. We believe that our audits provide a reasonable basis for our opinion.

In our opinion, such consolidated financial statements present fairly, in all material respects, the consolidated financial position of Silvercrest Asset Management Group Inc. and Subsidiaries as of December 31, 2015 and 2014, and the results of their operations and their cash flows for each of the three years in the period ended December 31, 2015, in conformity with accounting principles generally accepted in the United States of America.

As discussed in Note 1 to the consolidated financial statements, effective June 26, 2013, the Company completed an initial public offering of 4,790,684 of its Class A common shares and, pursuant to a reorganization agreement, became the general partner of Silvercrest L.P., the Company's accounting predecessor.

/s/ DELOITTE & TOUCHE LLP New York, New York March 10, 2016

Silvercrest Asset Management Group Inc. Consolidated Statements of Financial Condition (In thousands)

	December 31, 2015		December 31, 2014	
Assets				
Cash and cash equivalents	\$	31,562	\$	30,820
Restricted certificates of deposit and escrow		587		586
Investments		32		1,307
Receivables, net		4,502		4,534
Due from Silvercrest Funds		4,330		3,797
Furniture, equipment and leasehold improvements, net		2,425		2,354
Goodwill		24,682		20,008
Intangible assets, net		15,331		11,167
Deferred tax asset—tax receivable agreement		21,498		23,000
Prepaid expenses and other assets		3,262		2,123
Total assets	\$	108,211	\$	99,696
Liabilities and Equity		,		
Accounts payable and accrued expenses	\$	4,031	\$	3,291
Accrued compensation		21,786		21,758
Notes payable		4,514		4,124
Borrowings under revolving credit facility		_		24
Deferred rent		852		1,299
Deferred tax and other liabilities		15,391		16,138
Total liabilities		46,574		46,634
Commitments and Contingencies (Note 10)				
Equity				
Preferred Stock, par value \$0.01, 10,000,000 shares authorized; none issued and outstanding		_		_
Class A Common Stock, par value \$0.01, 50,000,000 shares authorized; 7,989,749 and 7,768,010 issued and				
outstanding as of December 31, 2015 and 2014, respectively		80		78
Class B Common Stock, par value \$0.01, 25,000,000 shares authorized; 4,695,014 and 4,520,413 issued and				
outstanding as of December 31, 2015 and 2014, respectively		46		46
Additional Paid-In Capital		40,951		39,175
Retained earnings		4,758		3,217
Total Silvercrest Asset Management Group Inc.'s equity		45,835		42,516
Non-controlling interests		15,802		10,546
Total equity		61,637		53,062
Total liabilities and equity	\$	108,211	\$	99,696
	Ť	,	_	, 0

See accompanying notes to consolidated financial statements.

Silvercrest Asset Management Group Inc. Consolidated Statements of Operations (In thousands, except share and per share data)

	For the year ended December				ıber	ber 31,		
		2015		2014		2013		
Revenue								
Management and advisory fees	\$	71,759	\$	65,026	\$	53,465		
Performance fees and allocations		11		221		1,830		
Family office services		3,368		4,225		4,756		
Total revenue		75,138		69,472		60,051		
Expenses								
Compensation and benefits		42,856		40,290		30,322		
General and administrative		15,325		13,860		13,197		
Total expenses		58,181		54,150		43,519		
Income before other income (expense), net		16,957		15,322		16,532		
Other income (expense), net		,						
Other income (expense), net		1,268		876		3,118		
Interest income		72		69		92		
Interest expense		(261)		(381)		(447)		
Equity income from investments		18		1,208		21		
Total other income (expense), net		1,097		1,772		2,784		
Income before provision for income taxes		18,054		17,094		19,316		
Provision for income taxes		(6,969)		(6,386)		(2,148)		
Net income		11,085		10,708		17,168		
Less: net income attributable to non-controlling interests		(5,761)		(5,933)		(3,478)		
Net income attributable to Silvercrest	\$	5,324	\$	4,775	\$	13,690		
Not income now shows/units								
Net income per share/unit: Basic	\$	0.68	\$	0.63	\$	1.68		
	<u>\$</u>		_		_			
Diluted	\$	0.68	\$	0.63	\$	1.63		
Weighted average shares/units outstanding:								
Basic	7	,855,038	,	7,600,739		8,145,476		
Diluted	= 7	,855,038	_	7,600,739		8,374,025		
	<u> </u>	,,	_	.,,	_	-,- / .,020		

Silvercrest Asset Management Group Inc. Consolidated Statements of Changes in Stockholder's Equity/Partners' Deficit (In thousands)

Excess of

	Class A Common Stock	Class A Common Stock	Class B Common Stock	Class B Common Stock	Additional Paid-In	Retained	Total Stockholders'	Non- controlling	Total	Partners'	Liabilities, Redeemable Partners' Capital and Partners' Capital over	Total Partners'
	Shares	Amount	Shares	Amount	Capital	Earnings	Equity	Interest	Equity	Capital	Assets	Deficit
December 31, 2012	_	_	_	_	_	_	_	-		\$ 47,904	\$ (108,374)	
Contributions from partners	_	_	17	_	_	_	_	165	165	(4.026)	455	455
Distributions to partners	_	_	_	_	_	_	_	(1,417)	(1,417)	(4,036)	(23,864)	(27,900)
Accrued partner incentive distributions											(6,000)	(6,000)
Redemptions of partners' interests			(14)					(190)	(190)		(5,561)	(5,561)
Equity-based compensation			16					635	635		1,024	1,024
Reclassification of equity-based awards due to elimination of											-,	-,
redemption feature	_	_	_	_	_	_	_	_	_	_	824	824
Net Income	_	_	_	_	_	2,760	2,760	3,479	6,239	2,827	8,102	10,929
Issuance of Class A shares in IPO	5,509	55	_	_	55,160	_	55,215	_	55,215	_	_	_
Reorganization of equity structure	_	_	10,000	100	_	_	100	12,683	12,783	(46,695)	133,394	86,699
Purchase of Class B units of SLP	_	_	(3,541)	(35)	(30,881)	_	(30,916)	(4,484)	(35,400)	_	_	_
Accrued interest on notes												
receivable from partners		_	(2.012)	-		_		(30)	(30)	_	_	_
Share Conversion	2,013	20	(2,013)	(20)	3,898	_	3,898	(3,898)	_	_	_	_
Dividends paid on Class A common stock - \$0.12 per share						(661)	(661)		(661)			
Initial establishment of deferred		_		_	_	(001)	(001)	_	(001)	_	_	_
tax assets, net of amounts payable under tax receivable												
agreement					10,826		10,826		10,826			
December 31, 2013	7,522	\$ 75	4,465	\$ 45	\$ 39,003	\$ 2,099	\$ 41,222	\$ 6,943	\$ 48,165	s —	s —	s —
Contributions from partners	_	_	60	1	_	_	1	940	941	_	_	_
Distributions to partners	_	_	_	_	_	_	_	(5,242)	(5,242)	_	_	_
Issuance of notes receivable by								(0.40)	(0.40)			
partners	_	_	(22)	_	_	_	_	(940)	(940)	_	_	_
Redemptions of partners' interests Adjustment of partner redemption	_	_	(23)	_	_	_	_	(376)	(376)	_	_	_
obligation (Note 9)	_	_	_	_	_	_	_	1,583	1,583	_	_	_
Equity-based compensation	_	_	264	3	_	_	3	1,530	1,533	_	_	_
Repayment of notes receivable								-,	-,			
from partners	_	_	_	_	_	_	_	841	841	_	_	_
Net Income	_	_	_	_	_	4,775	4,775	5,933	10,708	_	_	_
Deferred tax, net of amounts												
payable under tax receivable												
agreement	_	_	_	_	(456)	_	(456)	_	(456)	_	_	_
Accrued interest on notes								(61)	(61)			
receivable from partners Share Conversion	246	3	(246)	(3)	628	_	628	(61) (605)	(61) 23	_	_	_
Dividends paid on Class A	240	3	(240)	(3)	028	_	028	(603)	23	_	_	_
common stock - \$0.48 per												
share	_	_	_	_	_	(3,657)	(3,657)	_	(3,657)	_	_	_
December 31, 2014	7,768	\$ 78	4,520	\$ 46	\$ 39,175	\$ 3,217		\$ 10,546		<u> </u>	<u>s</u> —	s –
Distributions to partners	_	_	· —	_		_	_	(5,546)	(5,546)	_	_	_
Equity-based compensation	_	_	127	_	_	_	_	1,782	1,782	_	_	_
Repayment of notes receivable												
from partners	_	_	_	_	_	_	_	489	489	_	_	_
Net Income	_	_	_	_	_	5,324	5,324	5,761	11,085	_	_	_
Deferred tax, net of amounts												
payable under tax receivable												
agreement	_	_	_	_	1,049	_	1,049	_	1,049	_	_	_
Accrued interest on notes							,					
receivable from partners	_	_	_	_	_	_	_	(66)	(66)	_	_	_
Share Conversion	222	2	(211)	(3)	727	_	726	(726)	_	_	_	_
Issuance of Class B shares in												
connection with the Jamison												
Acquisition	_	_	259	3	_	_	3	3,562	3,565	_	_	_
Dividends paid on Class A												
common stock - \$0.48 per share						(3,783)	(3,783)		(3,783)			
December 31, 2015	7,990	<u>80</u>	4,695	s 46	\$ 40,951	\$ 4,758		\$ 15,802	\$ 61,637	<u> </u>	<u> </u>	<u> </u>
2 ccciiidei 31, 2013	1,570	ψ 60	4,073	y 70	· -10,731	· -1,/30	·	- 15,002	U1,03/			_

Silvercrest Asset Management Group Inc. Consolidated Statements of Cash Flows (In thousands)

	For the year ended Decem				ember 31.				
		2015	c year	2014	JCI 31	2013			
Cash Flows From Operating Activities									
Net income	\$	11,085	\$	10,708	\$	17,168			
Adjustments to reconcile net income to net cash provided by operating activities:									
Equity-based compensation		1,524		1,013		1,962			
Depreciation and amortization		2,359		1,968		1,944			
Deferred rent		(466)		(443)		(448)			
Deferred income taxes		3,533		3,600		283			
Tax receivable agreement fair value adjustment		(1,209)				_			
Provision for doubtful accounts				227		_			
Non-cash interest on notes receivable from partners		(66)		(61)		(82)			
Distributions received from investment funds		1,292		4		1,900			
Equity income from investments		(18)		(1,208)		(21)			
Other		2		6		_			
Cash flows due to changes in operating assets and liabilities:		(504)		((00)		(0.5(0))			
Receivables and due from Silvercrest Funds		(501)		(690)		(2,762)			
Prepaid expenses and other assets		(973)		711		(4,532)			
Accounts payable and accrued expenses		(121)		(959)		1,443			
Accrued compensation		285		4,857		8,485			
Other liabilities		(695)		369		734			
Interest payable on notes payable		212		249		313			
Net cash provided by operating activities		16,243		20,351		26,387			
Cash Flows From Investing Activities									
Restricted certificates of deposit and escrow	\$	(1)	\$	435	\$	(1)			
Acquisition of furniture, equipment and leasehold improvements		(388)		(664)		(275)			
Earn-outs paid related to acquisitions completed before January 1, 2009		_		(1,805)		(703)			
Acquisition of Ten-Sixty				_		(2,500)			
Acquisition of Jamison		(3,547)							
Net cash used in investing activities		(3,936)		(2,034)		(3,479)			
Cash Flows From Financing Activities									
Earn-outs paid related to acquisitions completed on or after January 1, 2009	\$	(570)	\$	(511)	\$	(462)			
Borrowings under revolving credit facility						7,000			
Payments under revolving credit facility		_		(3,000)		(4,000)			
Contributions from partners						165			
Redemptions of partners' interests				(270)		(451)			
Repayments of notes payable		(2,010)		(2,627)		(2,217)			
Payments on capital leases		(145)		(60)		(15)			
Distributions to partners		(5,546)		(5,242)		(29,317)			
Dividends paid on Class A common stock		(3,783)		(3,657)		(661)			
Offering costs						(1,482)			
Payments from partners on notes receivable		489		748		887			
Purchase of Class B units from partners of Silvercrest L.P.				_		(35,365)			
Sale and issuance of Silvercrest Asset Management Group Inc. Class A common						,			
stock		_		_		56,689			
Net cash used in financing activities		(11,565)		(14,619)		(9,229)			
Net increase in cash and cash equivalents		742		3,698		13,679			
Cash and cash equivalents, beginning of year		30,820		27,122		13,443			
Cash and cash equivalents, end of year	\$	31,562	\$	30,820	\$	27,122			
•	<u> </u>		_		_				

Silvercrest Asset Management Group Inc. Consolidated Statements of Cash Flows (continued) (In thousands)

	For the	year (ended Decemb	er 31,	
	2015	•	2014		2013
Supplemental Disclosures of Cash Flow Information					
Net cash paid during the period for:					
Income taxes	\$ 3,967	\$	5,014	\$	1,067
Interest	149		437		316
Supplemental Disclosures of Non-cash Financing and Investing Activities					
Notes receivable from new partners issued for capital contributions to Silvercrest	\$	\$		\$	
L.P.	_		940		455
Accrual of partner incentive distributions	_		_		6,000
Issuance of notes for redemption of partnership interests	_		_		5,300
Earnout accrual for acquisition of Marathon Capital Group, LLC	_		_		1,795
Earnout accrual for acquisition of certain assets of Jamison	1,342		_		_
Common stock surrendered as payment for notes receivable from partners	_		92		_
Issuance of notes payable for acquisition of Ten-Sixty	_		_		1,374
Issuance of notes payable for acquisition of certain assets of Jamison	2,165		_		
Issuance of Class B shares of Silvercrest L.P. in conjunction with the acquisition of					
certain assets of Jamison	3,562		_		_
Issuance of Class B shares of Silvercrest L.P. in conjunction with the acquisition of					
certain assets of Jamison, par value \$0.01	3		_		_
Recognition of deferred tax assets as a result of IPO	_		11		26,097
Recognition of deferred tax assets as a result of share conversions	1,038		_		_
Recognition of tax receivable agreement liability	_		_		15,271
Assets acquired under capital leases	50		321		_
Adjustment of partner redemption obligation	_		1,774		_

Silvercrest Asset Management Group Inc.

Notes to Consolidated Financial Statements
As of and for the Years ended December 31, 2015, 2014 and 2013
(Dollars in thousands, except per share or per unit amounts)

1. ORGANIZATION AND BUSINESS

Silvercrest Asset Management Group Inc. ("Silvercrest"), together with its consolidated subsidiary, Silvercrest L.P., a limited partnership, (collectively the "Company"), was formed as a Delaware corporation on July 11, 2011. Silvercrest was formed for the purpose of completing a public offering and related transactions in order to carry on the business of Silvercrest L.P., the managing member of our operating subsidiary, and its subsidiaries. Effective on June 26, 2013, Silvercrest became the sole general partner of Silvercrest L.P. and its only material asset is the general partner interest in Silvercrest L.P., represented by 7,989,749 Class A units or approximately 63% of the outstanding interests of Silvercrest L.P. Effective June 26, 2013, Silvercrest controlled all of the businesses and affairs of Silvercrest L.P. and, through Silvercrest L.P. and its subsidiaries, continues to conduct the business previously conducted by these entities prior to the reorganization.

Silvercrest L.P., together with its consolidated subsidiaries (collectively "SLP"), provides investment management and family office services to individuals and families and their trusts, and to endowments, foundations and other institutional investors primarily located in the United States of America. The business includes the management of funds of funds and other investment funds, collectively referred to as the "Silvercrest Funds".

Silvercrest L.P. was formed on December 10, 2008 and commenced operations on January 1, 2009.

On March 11, 2004, SAMG LLC acquired 100% of the outstanding shares of James C. Edwards Asset Management, Inc. ("JCE") and subsequently changed JCE's name to Silvercrest Financial Services, Inc. ("SFS"). On December 31, 2004, SLP acquired 100% of the outstanding shares of the LongChamp Group, Inc. (now SAM Alternative Solutions, Inc.) ("LGI"). Effective March 31, 2005, SLP entered into an Asset Contribution Agreement with and acquired all of the assets, properties, rights and certain liabilities of Heritage Financial Management, LLC ("HFM"). Effective October 3, 2008, SLP acquired 100% of the outstanding limited liability company interests of Marathon Capital Group, LLC ("MCG") through a limited liability company interest purchase agreement dated September 22, 2008. On November 1, 2011, SLP acquired certain assets of Milbank Winthrop & Co. ("Milbank"). On April 1, 2012, SLP acquired 100% of the outstanding limited liability company interests of MW Commodity Advisors, LLC ("Commodity Advisors"). On March 28, 2013, SLP acquired certain assets of Ten-Sixty Asset Management, LLC ("Ten-Sixty"). On June 30, 2015, SLP acquired certain assets of Jamison, Eaton & Wood, Inc. ("Jamison"). See Notes 3, 7 and 8 for additional information related to the acquisition, goodwill and intangible assets arising from these acquisitions.

Reorganization and Initial Public Offering

On July 2, 2013, Silvercrest completed the initial public offering of 4,790,684 of its Class A common shares at \$11.00 per share (the "IPO"). Silvercrest's stock began trading on June 27, 2013 on NASDAQ under the symbol "SAMG". The net proceeds from the IPO were \$47,920, after payment of underwriting discounts and commissions of \$3,324 and offering expenses paid by Silvercrest of \$1,454.

On July 12, 2013, Silvercrest sold an additional 718,603 shares of its Class A common stock, at a public offering cost of \$11.00 per share, pursuant to the exercise in full of the over-allotment option that the Company granted to the underwriters in connection with its initial public offering. The exercise of the over-allotment option resulted in gross proceeds of \$7,905 and net proceeds, after expenses, of \$7,379, after payment of underwriting discounts of \$498 and offering expenses of \$28. Following the consummation of this issuance of 718,603 shares of Class A Common Stock, Silvercrest had outstanding 5,509,297 shares of Class A Common Stock.

The portion of operating results included in the Consolidated Statement of Operations for the year ended December 31, 2013 that relates to the six months ended June 30, 2013 and the portion of the Consolidated Statement of Cash Flows for the year ended December 31, 2013 that relates to the six months ended June 30, 2013 are those of SLP, the Company's accounting predecessor. The results of operations for the year ended December 31, 2013 represent the combination of SLP's results of operations for the six months ended June 30, 2013 and Silvercrest's results of operation for the six months ended December 31, 2013.

In connection with the IPO and the reorganization of SLP, Silvercrest and SLP entered into a series of transactions in order to reorganize their capital structures and complete the IPO. The reorganization and IPO transactions included, among others, the following:

- GP LLC (SLP's general partner prior to the reorganization) distributed all of its interests in SLP to its members on a pro rata basis in accordance with each member's interest in GP LLC;
- SLP completed a unit distribution of 19.64 Class B partnership units for each outstanding and vested limited partnership unit prior to the consummation of the IPO which resulted in 10,000,000 outstanding Class B units;
- GP LLC transferred its rights as general partner of SLP to Silvercrest, which became the sole general partner of SLP, and GP LLC was dissolved thereafter;
- The partnership agreement of SLP was amended, effective as of the consummation of the IPO, to eliminate the call and put rights of SLP and its partners, respectively upon a partner's death, or, if applicable, termination of employment, which required all limited partner's units to be classified as temporary equity in SLP's Consolidated Financial Statements;
- For each Class B unit of SLP, Silvercrest issued one share of Class B common stock to the holders of Class B units of SLP, in exchange for its par value which was funded by SLP;
- Silvercrest entered into a tax receivable agreement with each limited partner of SLP to return 85% of the tax benefits, estimated to be \$14,654 as of December 31, 2015, that it receives as a result of its ability to step up its tax basis in the partnership units of SLP that it acquired from partners of SLP;
- A special distribution by SLP of \$10,000 was made to its existing partners prior to the consummation of the IPO, of which \$7,000 was funded by borrowings under a credit facility with City National Bank; this special distribution, which was paid in July 2013, was treated as an equity transaction;
- A special bonus payment by SLP was made to non-principals of \$754 which was paid in July 2013, and was recorded as compensation expense during the quarter ended June 30, 2013;
- Partner incentive distributions earned for the six months ended June 30, 2013 were treated as equity transactions and were accrued in accrued compensation as of December 31, 2013; and
- The purchase of 3,540,684 Class B units from partners of SLP at an offering price of \$11.00 per unit, as adjusted for underwriting discounts and commissions of \$2,457 and offering expenses of \$1,126, resulted in net proceeds of \$35,365 to the selling partners. The Class B units acquired by Silvercrest were converted into Class A units of SLP.

Modification of Units of SLP

As part of the reorganization, the limited partner units of SLP were modified.

The Class B units (previously limited partnership units) of SLP, which are held by employee-partners, were modified to eliminate a cash redemption feature. Prior to the reorganization, the terms of the limited partnership units included call and put rights to redeem the units from a holder whose employment by SLP had been terminated. As a result of the redemption feature, SLP was required to account for the limited partnership units held by employee-partners as temporary equity. At the time of the reorganization and as a result of the elimination of the redemption feature, SLP reclassified the redeemable equity of its limited partners to permanent equity. Any deferred equity units that were unvested at the time of the reorganization will continue to be reflected as share-based payment awards and will be expensed as compensation over the remaining vesting period (see Note 16, "Equity-based Compensation").

Tax Receivable Agreement

In connection with the IPO and reorganization of SLP, Silvercrest entered into a tax receivable agreement (the "TRA") with the partners of SLP that will require it to pay them 85% of the amount of cash savings, if any, in U.S. federal, state and local income tax that it actually realizes (or is deemed to realize in the case of an early termination payment by it, or a change in control) as a result of the increases in tax basis and certain other tax benefits related to entering into the TRA, including tax benefits attributable to payments under the TRA. This will be Silvercrest's obligation and not the obligation of SLP. As of December 31, 2015, this liability is estimated to be \$14,654 and is included in deferred tax and other liabilities in the Consolidated Statements of Financial Condition. Silvercrest expects to benefit from the remaining 15% of cash savings, if any, realized.

The TRA was effective upon the consummation of the IPO and will continue until all such tax benefits have been utilized or expir ed, unless Silvercrest exercises its right to terminate the TRA for an amount based on an agreed upon value of the payments remaining to be made under the agreement. The TRA will automatically terminate with respect to Silvercrest's obligations to a partner if a partner (i) is terminated for cause, (ii) breaches his or her non-solicitation covenants with Silvercrest or any of its subsidiaries or (iii) voluntarily resigns or retires and competes with Silvercrest or any of its subsidiaries in the 12-month period following resignation of employment or retirement, and no further payments will be made to such partner under the TRA.

For purposes of the TRA, cash savings in income tax will be computed by comparing Silvercrest's actual income tax liability to the amount of such taxes that it would have been required to pay had there been no increase in its share of the tax basis of the tangible and intangible assets of SLP.

Estimating the amount of payments that Silvercrest may be required to make under the TRA is imprecise by its nature, because the actual increase in its share of the tax basis, as well as the amount and timing of any payments under the TRA, will vary depending upon a number of factors, including:

- the timing of exchanges of Class B units for shares of Silvercrest's Class A common stock—for instance, the increase in any
 tax deductions will vary depending on the fair market value, which may fluctuate over time, of the depreciable and
 amortizable assets of SLP at the time of the exchanges;
- the price of Silvercrest's Class A common stock at the time of exchanges of Class B units—the increase in Silvercrest's share of the basis in the assets of SLP, as well as the increase in any tax deductions, will be related to the price of Silvercrest's Class A common stock at the time of these exchanges;
- the extent to which these exchanges are taxable—if an exchange is not taxable for any reason (for instance, if a principal who holds Class B units exchanges units in order to make a charitable contribution), increased deductions will not be available;
- the tax rates in effect at the time Silvercrest utilizes the increased amortization and depreciation deductions; and
- the amount and timing of Silvercrest's income—Silvercrest will be required to pay 85% of the tax savings, as and when realized, if any. If Silvercrest does not have taxable income, it generally will not be required to make payments under the TRA for that taxable year because no tax savings will have been actually realized.

For the years ended December 31, 2015, 2014 and 2013, the fair value adjustment to the deferred tax assets and liability related to the TRA was \$1,209, \$713 and \$0, respectively, and is included in Other income (expense), net in the Consolidated Statements of Operations.

In addition, the TRA provides that, upon certain mergers, asset sales, other forms of business combinations or other changes of control, Silvercrest's (or its successors') obligations with respect to exchanged or acquired Class B units (whether exchanged or acquired before or after such transaction) would be based on certain assumptions, including that Silvercrest would have sufficient taxable income to fully utilize the deductions arising from the increased tax deductions and tax basis and other benefits related to entering into the TRA.

Decisions made by the continuing partners of SLP in the course of running Silvercrest's business, such as with respect to mergers, asset sales, other forms of business combinations or other changes in control, may influence the timing and amount of payments that are received by an exchanging or selling principal under the TRA. For example, the earlier disposition of assets following an exchange or acquisition transaction will generally accelerate payments under the TRA and increase the present value of such payments, and the disposition of assets before an exchange or acquisition transaction will increase an existing owner's tax liability without giving rise to any rights of a principal to receive payments under the TRA.

Were the IRS to successfully challenge the tax basis increases described above, Silvercrest would not be reimbursed for any payments previously made under the TRA. As a result, in certain circumstances, Silvercrest could make payments under the TRA in excess of its actual cash savings in income tax. For the year ended December 31, 2015, Silvercrest made TRA payments totaling \$689.

IPO and Use of Proceeds

The net proceeds from the IPO were \$47,920. Silvercrest used a portion of the IPO net proceeds to purchase 3,540,684 Class B units of SLP from certain of its partners for \$35,365.

The net proceeds from the underwriters' exercise in full of the over-allotment option that the Company granted to the underwriters in connection with its initial public offering were \$7,379.

Silvercrest intends to use the remaining proceeds from the IPO and underwriters' over-allotment option for general corporate purposes.

Earnings per share and unit

In connection with the reorganization of SLP and the IPO, SLP completed a unit distribution of 19.64 units for each unit outstanding as of the date of the consummation of the IPO.

The Company's basic and diluted average weighted shares outstanding used to determine basic and diluted earnings per share for the year ended December 31, 2013 were determined as follows:

Basic weighted average units outstanding for the six months ended

Year ended December 31, 2013:

Basic weighted average shares/units outstanding:

June 30, 2013	5,167,709
Basic weighted average Class A shares outstanding for the six months ended December 31, 2013	2,977,767
Total shares/units for purposes of calculating basic net income per	
share/unit	8,145,476
Diluted weighted average shares/units outstanding:	
Diluted weighted average units outstanding for the six months ended	
June 30, 2013 (1)	5,396,258
Diluted weighted average Class A shares outstanding for the six months	
ended December 31, 2013	2,977,767
Total shares/ units for purposes of calculating diluted net income per	
share/ unit	8,374,025

(1) Includes 228,549 performance units which are conditionally issuable Class B units that would be issuable if June 30, 2013 was the end of the contingency period.

Diluted weighted average units outstanding for the year ended December 31, 2012 includes 146,452 performance units which are conditionally issuable units that would be issuable if December 31, 2012 was the end of the contingency period.

2. SUMMARY OF SIGNIFICANT ACCOUNTING POLICIES

Basis of Presentation and Principles of Consolidation

The accompanying consolidated financial statements include the accounts of Silvercrest and its wholly-owned subsidiaries, SLP, SAMG LLC, SFS, MCG, Silvercrest Investors LLC and Silvercrest Investors II LLC as of and for the years ended December 31, 2015, 2014 and 2013. All intercompany transactions and balances have been eliminated.

The Company evaluates for consolidation those entities it controls through a majority voting interest or otherwise, including those SLP funds in which the general partner or equivalent is presumed to have control over the fund. The initial step in our determination of whether a fund for which SLP is the general partner is required to be consolidated is assessing whether the fund meets the definition of a variable interest entity ("VIE"). None of funds for which SLP is the general partner met the definition of a VIE during the three years ended December 31, 2015, as (1) the total equity at risk of each fund is sufficient for the fund to finance its activities without additional subordinated financial support provided by any parties, including the equity holders, (2) the equity investors do not have the ability to make decisions about the entities' activity or obligation to absorb the expected losses of the entity or the right to receive the expected residual returns of the entity and (3) the voting rights are not proportional to their obligations to absorb expected losses or receive residual returns of the entity.

SLP then considers whether the fund is a voting interest entity ("VoIE") in which the unaffiliated limited partners have substantive "kick-out" rights that provide the ability to dissolve (liquidate) the limited partnership or otherwise remove the general partner without cause. SLP considers the "kick-out" rights to be substantive if the general partner for the fund can be removed by the vote of a simple majority of the unaffiliated limited partners and there are no significant barriers to the unaffiliated limited partners' ability to exercise these rights in that among other things (1) there are no conditions or timing limits on when the rights can be exercised, (2) there are no financial or operational barriers associated with replacing the general partner, (3) there are a number of qualified replacement investment advisors that would accept appointment at the same fee level, (4) each fund's documents provide for the ability to call and conduct a vote, and (5) the information necessary to exercise the kick-out rights and related vote are available from the fund and its administrator.

As of December 31, 2015 and December 31, 2014 and for the years ended December 31, 2015, 2014 and 2013, all of the funds for which SLP was the general partner have substantive "kick-out" rights and therefore neither SLP nor Silvercrest consolidated any of the Silvercrest Funds.

Non-controlling interest

As of December 31, 2015 and 2014, Silvercrest holds approximately 63% of the economic interests in SLP. Silvercrest is the sole general partner of SLP and, therefore, controls the management of SLP. As a result, Silvercrest consolidates the financial position and the results of operations of SLP and its subsidiaries, and records a non-controlling interest, as a separate component of stockholders' equity on its Consolidated Statement of Financial Condition for the remaining economic interests in SLP. The non-controlling interest in the income or loss of SLP is included in the Consolidated Statement of Operations as a reduction or addition to net income derived from SLP.

Segment Reporting

The Company views its operations as comprising one operating segment. Each of the Company's acquired businesses have similar economic characteristics and have been fully integrated upon acquisition. Furthermore, our chief operating decision maker, which is the Company's Chief Executive Officer, monitors and reviews financial information at a consolidated level for assessing operating results and the allocation of resources.

Use of Estimates

The preparation of the Consolidated Financial Statements requires management to make estimates and assumptions that affect the reported amounts of assets and liabilities, the disclosure of contingent assets and liabilities at the date of the Consolidated Financial Statements and the reported amounts of revenues, expenses and other income reported in the Consolidated Financial Statements and the accompanying notes. Actual results could differ from those estimates. Significant estimates and assumptions made by management include the fair value of acquired assets and liabilities, equity based compensation, accounting for income taxes, the useful lives of long-lived assets and other matters that affect the Consolidated Financial Statements and related disclosures.

Cash and Cash Equivalents

The Company considers all highly liquid securities with original maturities of 90 days or less when purchased to be cash equivalents.

Restricted Certificates of Deposit

Certain certificates of deposit held at a major financial institution are restricted and serve as collateral for letters of credit for the Company's lease obligations as described in Note 10.

Equity Method Investments

Entities and investments over which the Company exercises significant influence over the activities of the entity but which do not meet the requirements for consolidation are accounted for using the equity method of accounting, whereby the Company records its share of the underlying income or losses of these entities. Intercompany profit arising from transactions with affiliates is eliminated to the extent of its beneficial interest. Equity in losses of equity method investments is not recognized after the carrying value of an investment, including advances and loans, has been reduced to zero, unless guarantees or other funding obligations exist.

The Company evaluates its equity method investments for impairment, whenever events or changes in circumstances indicate that the carrying amounts of such investments may not be recoverable. The difference between the carrying value of the equity method investment and its estimated fair value is recognized as an impairment when the loss in value is deemed other than temporary. The Company's equity method investments approximate their fair value at December 31, 2015 and December 31, 2014. The fair value of the equity method investments is estimated based on the Company's share of the fair value of the net assets of the equity method investee. No impairment charges related to equity method investments were recorded during the years ended December 31, 2015, 2014 and 2013.

Receivables and Due from Silvercrest Funds

Receivables consist primarily of amounts for advisory fees due from clients and management fees, and are stated as net realizable value. The Company maintains an allowance for doubtful receivables based on estimates of expected losses and specific identification of uncollectible accounts. The Company charges actual losses to the allowance when incurred.

Furniture, Equipment and Leasehold Improvements

Furniture, equipment and leasehold improvements consist primarily of furniture, fixtures and equipment, computer hardware and software and leasehold improvements and are recorded at cost less accumulated depreciation. Depreciation is calculated using the straight-line method over the assets' estimated useful lives, which for leasehold improvements is the lesser of the lease term or the life of the asset, generally 10 years, and 3 to 7 years for other fixed assets.

Business Combinations

The Company accounts for business combinations using the acquisition method of accounting. The acquisition method of accounting requires that purchase price, including the fair value of contingent consideration, of the acquisition be allocated to the assets acquired and liabilities assumed using the fair values determined by management as of the acquisition date. Contingent consideration is recorded as part of the purchase price when such contingent consideration is not based on continuing employment of the selling shareholders. Contingent consideration that is related to continuing employment is recorded as compensation expense. Payments made for contingent consideration recorded as part of an acquisition's purchase price are reflected as financing activities in the Company's Consolidated Statements of Cash Flows.

For acquisitions completed subsequent to January 1, 2009, the Company remeasures the fair value of contingent consideration at each reporting period using a probability-adjusted discounted cash flow method based on significant inputs not observable in the market and any change in the fair value from either the passage of time or events occurring after the acquisition date, is recorded in earnings. Contingent consideration payments that exceed the acquisition date fair value of the contingent consideration are reflected as an operating activity in the Consolidated Statements of Cash Flows.

Goodwill and Intangible Assets

Goodwill consists of the excess of the purchase price over the fair value of identifiable net assets of businesses acquired. Goodwill is not amortized and is generally evaluated for impairment using a two-step process that is performed at least annually, or whenever events or circumstances indicate that impairment may have occurred.

The Company accounts for Goodwill under Accounting Standard Codification ("ASC") No. 350, "Intangibles - Goodwill and Other," which provides an entity the option to first perform a qualitative assessment of whether a reporting unit's fair value is more likely than not less than its carrying value, including goodwill. In performing its qualitative assessment, an entity considers the extent to which adverse events or circumstances identified, such as changes in economic conditions, industry and market conditions or entity specific events, could affect the comparison of the reporting unit's fair value with its carrying amount. If an entity concludes that the fair value of a reporting unit is more likely than not less than its carrying amount, the entity is required to perform the currently prescribed two-step goodwill impairment test to identify potential goodwill impairment and, accordingly, measure the amount, if any, of goodwill impairment loss to be recognized for that reporting unit. The Company utilized this option when performing its annual impairment assessment in 2015, 2014 and 2013, and concluded that its single reporting unit's fair value was more likely than not greater than its carrying value, including goodwill.

The Company has one reporting unit at December 31, 2015 and 2014. No goodwill impairment charges were recorded during the years ended December 31, 2015, 2014 and 2013.

Identifiable finite-lived intangible assets are amortized over their estimated useful lives ranging from 3 to 20 years. The method of amortization is based on the pattern over which the economic benefits, generally expected undiscounted cash flows, of the intangible asset are consumed. Intangible assets for which no pattern can be reliably determined are amortized using the straight-line method. Intangible assets consist primarily of the contractual right to future management, advisory and performance fees from customer contracts or relationships.

Long-lived Assets

Long-lived assets of the Company are reviewed for impairment whenever events or changes in circumstances indicate that the net carrying amount of the asset may not be recoverable. In connection with such review, the Company also re-evaluates the periods of depreciation and amortization for these assets. Recoverability of assets to be held and used is measured by a comparison of the carrying amount of an asset to undiscounted future net cash flows expected to be generated by the asset. If such assets are considered to be impaired, the impairment to be recognized is measured by the amount by which the carrying amount of the assets exceeds their fair value.

Partner Distributions

Partner incentive allocations, which are determined by the general partner, can be formula-based or discretionary. Prior to the reorganization and consummation of the IPO, incentive allocations were considered distributions of net income as stipulated by SLP's Amended and Restated Limited Partnership Agreement in effect prior to the reorganization and were recognized in the period in which they were paid. Subsequent to the reorganization and consummation of the IPO, partner incentive allocations are treated as compensation expense and recognized in the period in which they are earned. In the event there is insufficient distributable cash flow to make incentive distributions, the general partner in its sole and absolute discretion may determine not to make any distributions called for under the partnership agreement. The remaining net income or loss after partner incentive allocations is generally allocated to unit holders based on their pro rata ownership.

Redeemable Partnership Units

Prior to the reorganization, redeemable partnership units in SLP consisted of units issued to our founders and those purchased by certain of our employees. These capital units entitled the holder to a share of the distributions of SLP. Units were subject to certain redemption features. Upon the termination of employment of the terminated employee, as defined, SLP had a right to call the units. In addition, the terminated employee had a right to put the units to SLP upon termination or death, provided the terminated employee had complied with certain restrictions, as described in SLP's Second Amended and Restated Limited Partnership Agreement. In accordance with the provisions of SLP's Second Amended and Restated Limited Partnership Agreement, the put described above expired upon the consummation of our IPO. Subsequent to the completion of the reorganization and IPO, if a principal of SLP is terminated for cause, SLP has the right to redeem all of the vested Class B units collectively held by the principal and his or her permitted transferees for a purchase price equal to the lesser of (i) the aggregate capital account balance in SLP of the principal and his or her permitted transferees and (ii) the purchase price paid by the terminated principal to first acquire the Class B units.

SLP also makes distributions to its partners of various nature including incentive payments, profit distributions and tax distributions. The profit distributions and tax distributions are accounted for as equity transactions.

Class A Common Stock

The Company's Class A stockholders are entitled to one vote for each share held of record on all matters submitted to a vote of the Company's stockholders. Also, Class A stockholders are entitled to receive dividends, when and if declared by the Company's board of directors, out of funds legally available therefor, subject to any statutory or contractual restrictions on the payment of dividends and to any restrictions on the payment of dividends imposed by the terms of any outstanding preferred stock. Dividends consisting of shares of Class A common stock may be paid only as follows: (i) shares of Class A common stock may be paid only to holders of shares of Class A common stock and (ii) shares will be paid proportionately with respect to each outstanding share of the Company's Class A common stock. Upon the Company's liquidation, dissolution or winding-up, or the sale of all, or substantially all, of the Company's assets, after payment in full of all amounts required to be paid to creditors and to holders of preferred stock having a liquidation preference, if any, the Class A stockholders will be entitled to share ratably in the Company's remaining assets available for distribution to Class A stockholders. Class B units of SLP held by principals will be exchangeable for shares of the Company's Class A common stock, on a one-for-one basis, subject to customary adjustments for share splits, dividends and reclassifications.

Class B Common Stock

Shares of the Company's Class B common stock are issuable only in connection with the issuance of Class B units of SLP. When a vested or unvested Class B unit is issued by SLP, the Company will issue the holder one share of its Class B common stock in exchange for the payment of its par value. Each share of the Company's Class B common stock will be redeemed for its par value and cancelled by the Company if the holder of the corresponding Class B unit exchanges or forfeits its Class B unit pursuant to the terms of the Second Amended and Restated Limited Partnership Agreement of SLP and the terms of the Silvercrest Asset Management Group Inc. 2012 Equity Incentive Plan (the "2012 Equity Incentive Plan"). The Company's Class B stockholders will be entitled to one vote for each share held of record on all matters submitted to a vote of the Company's stockholders. The Company's Class B stockholders will not participate in any dividends declared by the Company's board of directors. Upon the Company's liquidation, dissolution or winding-up, or the sale of all, or substantially all, of its assets, Class B stockholders only will be entitled to receive the par value of the Company's Class B common stock.

Revenue Recognition

Revenue is recognized ratably over the period in which services are performed. Revenue consists primarily of investment advisory fees, family office services fees and fund management fees. Investment advisory fees are typically billed quarterly in advance at the beginning of the quarter or in arrears after the end of the quarter, based on a contractually specified percentage of the assets managed. For investment advisory fees billed in advance, the value of assets managed is determined based on the value of the customer's account as of the last trading day of the preceding quarter. For investment advisory fees billed in arrears the value of assets managed is determined based on the value of the customer's account on the last day of the quarter being billed. Family office services fees are typically billed quarterly in advance at the beginning of the quarter or in arrears after the end of the quarter based on a contractual percentage of the assets managed or based on a fixed fee arrangement. Management fees from proprietary and non-proprietary funds are calculated as a percentage of net asset values measured at the beginning of a month or quarter or at the end of a quarter, depending on the fund.

The Company accounts for performance based revenue in accordance with ASC 605-20-S99, "Accounting for Management Fees Based on a Formula", by recognizing performance fees and allocations as revenue only when it is certain that the fee income is earned and payable pursuant to the relevant agreements, and no contingencies remain. Performance fee contingencies are typically resolved at the end of each annual period. In certain arrangements, the Company is only entitled to receive performance fees and allocations when the return on assets under management exceeds certain benchmark returns or other performance targets.

Equity-Based Compensation

Equity-based compensation cost relating to the issuance of share-based awards to employees is based on the fair value of the award at the date of grant, which is expensed ratably over the requisite service period, net of estimated forfeitures. The forfeiture assumption is ultimately adjusted to the actual forfeiture rate. Therefore, changes in the forfeiture assumptions may affect the timing of the total amount of expense recognized over the vesting period. The service period is the period over which the employee performs the related services, which is normally the same as the vesting period. Equity-based awards that do not require future service are expensed immediately. Equity-based awards that have the potential to be settled in cash at the election of the employee or prior to the reorganization related to redeemable partnership units are classified as liabilities ("Liability Awards") and are adjusted to fair value at the end of each reporting period. Distributions associated with Liability Awards not expected to vest are accounted for as compensation expense in the Consolidated Statements of Operations.

Leases

The Company expenses the net lease payments associated with operating leases on a straight-line basis over the respective lease term including any rent-free periods. Leasehold improvements are recorded at cost and are depreciated using the straight-line method over the lesser of the estimated useful lives of the improvements (generally 10 years) or the remaining lease term.

Income Taxes

Silvercrest and SFS are subject to federal and state corporate income tax, which requires an asset and liability approach to the financial accounting and reporting of income taxes. SLP is not subject to federal and state income taxes, since all income, gains and losses are passed through to its partners. SLP is, however, subject to New York City unincorporated business tax. With respect to the Company's incorporated entities, the annual tax rate is based on the income, statutory tax rates and tax planning opportunities available in the various jurisdictions in which the Company operates. Tax laws are complex and subject to different interpretations by the taxpayer and respective governmental taxing authorities. Judgment is required in determining the tax expense and in evaluating tax positions. The tax effects of an uncertain tax position ("UTP") taken or expected to be taken in income tax returns are recognized only if it is "more likely-than-not" to be sustained on examination by the taxing authorities, based on its technical merits as of the reporting date. The tax benefits recognized in the financial statements from such a position are measured based on the largest benefit that has a greater than fifty percent likelihood of being realized upon ultimate settlement. The Company recognizes estimated accrued interest and penalties related to UTPs in income tax expense.

The Company recognizes the benefit of a UTP in the period when it is effectively settled. Previously recognized tax positions are derecognized in the first period in which it is no longer more likely than not that the tax position would be sustained upon examination.

Recent Accounting Developments

In May 2014, the Financial Accounting Standards Board ("FASB") issued Accounting Standards Update ("ASU") No. 2014-09, "Revenue from Contracts with Customers", which requires an entity to recognize the amount of revenue to which it expects to be entitled for the transfer of promised goods or services to customers." ASU No. 2014-09 will replace most existing revenue recognition guidance in U.S. GAAP. Originally, ASU No. 2014-09 was to become effective on January 1, 2017, but the effective date has been deferred for one year. Early adoption is permitted as of the original effective date. The standard permits the use of either the retrospective or cumulative effect transition method. The Company is evaluating the effect that ASU No. 2014-09 will have on the Consolidated Financial Statements and related disclosures. The Company has not yet selected a transition method nor determined the effect of this standard on its ongoing financial reporting.

In June 2014, the FASB issued ASU No. 2014-12, "Accounting for Share-Based Payments When the Terms of an Award Provide That a Performance Target Could Be Achieved after the Requisite Service Period ("ASU No. 2014-12")." ASU No. 2014-12 applies to all reporting entities that grant their employees share-based payments in which the terms of the award provide that a performance target that affects vesting could be achieved after the requisite service period. That is the case when an employee is eligible to retire or otherwise terminate employment before the end of the period in which a performance target could be achieved and still be eligible to vest in the award if and when the performance target is achieved. The amendments require that a performance target that affects vesting and that could be achieved after the requisite service period to be treated as a performance condition. A reporting entity should apply existing guidance ASC 718 as it relates to awards with performance conditions that affect vesting to account for such awards. As such, the performance target should not be reflected in estimating the grant date fair value of the award. This update further clarifies that compensation cost should be recognized in the period in which it becomes probable that the performance target will be achieved and should represent the compensation cost attributable to the periods for which the requisite service has already been rendered. This guidance is effective for annual periods and interim periods within those annual periods beginning after December 15, 2015. The Company is in the process of evaluating the impact of the adoption of this guidance on its Consolidated Financial Statements.

In January 2015, the FASB issued ASU No. 2015-01, "Income Statement – Extraordinary and Unusual Items (Subtopic 225-20): Simplifying Income Statement Presentation by Eliminating the Concept of Extraordinary Items." ASU No. 2015-01 eliminates from U.S. GAAP the concept of an extraordinary item, which is an event or transaction that is both (1) unusual in nature and (2) infrequently occurring. Under ASU No. 2015-01, an entity will no longer (1) segregate an extraordinary item from the results of ordinary operations; (2) separately present an extraordinary item on its income statement, net of tax, after income from continuing operations; or (3) disclose income taxes and earnings-per-share data applicable to an extraordinary item. ASU No. 2015-01 is effective for annual periods beginning after December 15, 2015, and interim periods within those annual periods. Entities may apply the guidance prospectively or retrospectively to all prior periods presented in the financial statements. The Company is in the process of evaluating the impact of the adoption of this guidance on its Consolidated Financial Statements.

In February 2015, the FASB issued ASU No. 2015-02, "Consolidation (ASC 810): Amendments to the Consolidation Analysis." The amendments in this ASU modify the evaluation of whether limited partnerships and similar legal entities are variable interest entities or voting interest entities, eliminate the presumption that a general partner should consolidate a limited partnership, affect the consolidation analysis of reporting entities that are involved with variable interest entities, and provide a scope exception from consolidation guidance for reporting entities with interest in certain investment funds. The amendments in this ASU are effective for annual periods, and interim periods within those annual periods, beginning after December 15, 2015. Early adoption, including adoption in an interim period, is permitted. The Company is evaluating the impact of the adoption of this guidance on its Consolidated Financial Statements.

In April 2015, the FASB issued ASU No. 2015-05, "Intangibles—Goodwill and Other—Internal-Use Software (Subtopic 350-40): Amendments to Customer's Accounting for Fees Paid in a Cloud Computing Arrangement." The amendments in this ASU provide guidance to customers about whether a cloud computing arrangement includes a software license. If a cloud computing arrangement includes a software license, then the customer should account for the software license element of the arrangement consistent with the acquisition of other software licenses. If a cloud computing arrangement does not include a software license, the customer should account for the arrangement as a service contract. The guidance will not change GAAP for a customer's accounting for service contracts. The amendments in this ASU will be effective for annual periods, including interim periods within those annual periods, beginning after December 15, 2015. The Company is evaluating the impact of adoption of this guidance on its Consolidated Financial Statements.

In June 2015, the FASB issued ASU No. 2015-10, "Technical Corrections and Improvements." The amendments in this ASU will affect a wide variety of topics and represent changes to clarify GAAP, correct unintended application of guidance, or make minor improvements to GAAP that are not expected to have a significant effect on current accounting practice or create a significant administrative cost to most entities. Transition guidance varies based on the amendments in this update. The amendments in this ASU that require transition guidance are effective for all entities for fiscal years, and interim periods within those fiscal years, beginning after December 15, 2015. Early adoption is permitted, including adoption in an interim period. The Company is evaluating the impact of adoption of this guidance on its Consolidated Financial Statements.

In September 2015, the FASB issued ASU No. 2015-16, "Business Combinations (Topic 805): Simplifying the Accounting for Measurement-Period Adjustments". ASU No. 2015-16 would require an acquirer to recognize adjustments to provisional amounts that are identified during the measurement period in the reporting period in which the adjustment amounts are determined. The acquirer must record in the financial statements for the same period, the effect on earnings of changes in depreciation, amortization or other income effects, if any, as a result of the change to the provisional amounts, calculated as if the accounting had been completed at the acquisition date. Entities must also present separately on the face of the income statement or disclose in the notes the portion of the amount recorded in current-period earnings by line item that would have been recorded in previous reporting periods if the adjustment to the provisional amounts had been recognized as of the acquisition date. This guidance is effective for annual periods and interim periods within those annual periods beginning after December 15, 2015. The Company is evaluating the impact of the adoption of this guidance on its Consolidated Financial Statements.

3. ACQUISITIONS

Jamison:

On March 30, 2015, the Company executed an Asset Purchase Agreement (the "Asset Purchase Agreement"), by and among the Company, SLP, SAMG LLC (the "Buyer") and Jamison Eaton & Wood, Inc., a New Jersey corporation ("Jamison" or the "Seller"), and Keith Wood, Ernest Cruikshank, III, William F. Gadsden and Frederick E. Thalmann, Jr., each such individual a principal of Jamison (together, the "Principals of Jamison"), to acquire certain assets of Jamison. The transaction contemplated by the Asset Purchase Agreement closed on June 30, 2015 and is referred to herein as the "Jamison Acquisition".

Pursuant to the terms of the Asset Purchase Agreement, SAMG LLC acquired (i) substantially all of the business and assets of the Seller, an investment adviser, including goodwill and the benefit of the amortization of goodwill related to such assets and (ii) the personal goodwill of the Principals of Jamison. In consideration of the purchased assets and goodwill, SAMG LLC paid to the Seller and the Principals of Jamison an aggregate purchase price consisting of (1) cash payments in the aggregate amount of \$3,550 (the "Closing Cash Payment"), (2) a promissory note issued to the Seller in the principal amount of \$394, with an interest rate of 5% per annum (the "Seller Note"), (3) promissory notes in varying amounts issued to each of the Principals of Jamison for an aggregated total amount of \$1,771, each with an interest rate of 5% per annum (together, the "Principals of Jamison Notes") and (4) Class B units of SLP (the "Class B Units") issued to the Principals of Jamison with a value equal to \$3,562 and an equal number of shares of Class B common stock of the Company, having voting rights but no economic interest (together, the "Equity Consideration"). The Company determined that the acquisition-date fair value of the contingent consideration was \$1,429, based on the likelihood that the financial and performance targets described in the Asset Purchase Agreement will be achieved. SAMG LLC will make earnout payments to the Principals of Jamison as soon as practicable following December 31, 2015, 2016, 2017, 2018, 2019 and during 2020, in an amount equal to 20% of the EBITDA attributable to the business and assets of Jamison (the "Jamison Business"), based on revenue gained or lost post-transaction during the twelve months ended on the applicable determination date, except that the earnout payment for 2015 shall be equal to 20% of the EBITDA attributable to the Jamison Business for the period between the closing date of the Jamison Acquisition and December 31, 2015 and the earnout payment for 2020 shall be equal to 20% of the EBITDA attributable to the Jamison Business for the period between January 1, 2020 and the fifth anniversary of the closing date of the Jamison Acquisition. The estimated fair value of contingent consideration is recognized at the date of acquisition, and adjusted for changes in facts and circumstances until the ultimate resolution of the contingency. Changes in the fair value of contingent consideration are reflected as a component of general and administrative expenses in the Consolidated Statement of Operations. The fair value of the contingent consideration was based on discounted cash flow models using projected EBITDA for each earnout period. The discount rate applied to the to the projected EBITDA was determined based on the weighted average cost of capital for the Company and took into account that the overall risk associated with the payments was similar to the overall risks of the Company as there is no target, floor or cap associated the contingent payments. The Company has a liability of \$1,342 related to earnout payments to be made in conjunction with the Jamison Acquisition which is included in accounts payable and accrued expenses in the Consolidated Statement of Financial Condition as of December 31, 2015 for contingent consideration.

In connection with their receipt of the Equity Consideration, the Principals of Jamison became subject to the rights and obligations set forth in the limited partnership agreement of SLP and are entitled to distributions consistent with SLP's distribution policy. In addition, the Principals of Jamison became parties to the Exchange Agreement, which governs the exchange of Class B Units for Class A common stock of the Company, the Resale and Registration Rights Agreement, which provides the Principals of Jamison with liquidity with respect to shares of Class A common stock of the Company received in exchange for Class B Units, and the TRA of the Company, which entitles the Principals of Jamison to share in a portion of the tax benefit received by the Company upon the exchange of Class B Units for Class A common stock of the Company.

The Asset Purchase Agreement includes customary representations, warranties and covenants.

The strategic acquisition of Jamison, a long-standing and highly regarded investment boutique, strengthens the Company's presence in the greater New York market and the Company obtains investment managers that have significant experience and knowledge of the industry. Jamison's clients will gain access to the Company's complete investment management, wealth planning and reporting capabilities, including proprietary value equity and fixed income disciplines and alternative investment advisory services.

Jamison revenue and income before provision for income taxes for the six months ended December 31, 2015 that are included in the Consolidated Statement of Operations are \$2,568 and \$407, respectively.

During the year ended December 31, 2015, the Company incurred \$245 in costs related to the Jamison Acquisition, and has included these in general, administrative and other in the Consolidated Statement of Operations.

Cash paid on date of acquisition	\$ 3,550
Notes payable to Jamison and Principals of Jamison	2,165
Units issued	3,562
Contingent consideration	1,429
Total purchase consideration	\$ 10,706

The following table summarizes the final amounts allocated to acquired assets and assumed liabilities. The excess of the purchase price over the fair values of the assets acquired and liabilities assumed was allocated to goodwill and intangible assets.

Prepaid expense	\$ 135
Furniture and equipment	335
Security deposits	30
Capital leases	(253)
Deferred rent	(19)
Total fair value of net tangible assets acquired	228
Goodwill	4,674
Customer relationships (10 years)	5,000
Non-compete agreements (5 years)	804
Total purchase consideration	\$ 10,706

The purchase price allocations have been finalized as of December 31, 2015.

The Company believes the recorded goodwill is supported by the anticipated revenues and expected synergies of integrating the operations of Jamison into the Company. The goodwill is expected to be deductible for tax purposes.

The unaudited pro forma information below represents consolidated results of operations as if the acquisition of Jamison occurred on January 1, 2015 and January 1, 2014. The pro forma information has been included for comparative purposes and is not indicative of results of operations of the Company had the acquisitions occurred as of January 1, 2015 and 2014, nor is it necessarily indicative of future results.

A fair value adjustment to contingent purchase price consideration of (\$87) was recorded at December 31, 2015, and is included in general, and administrative expenses in the Consolidated Statement of Operations for the year then ended. The Company has a liability of \$1,342 related to Jamison included in accounts payable and accrued expenses in the Consolidated Statement of Financial Condition as of December 31, 2015 for contingent consideration.

	Pro	Forma	Pr	o Forma
	Yea	r Ended	Ye	ar Ended
	Decemb	ber 31, 2015	Decen	nber 31, 2014
Total Revenue	\$	77,812	\$	75,581
Net Income	\$	11,401	\$	10,921

Milbank:

On November 1, 2011, the Company acquired certain assets of Milbank. A fair value adjustment to contingent purchase price consideration of (\$82), \$541 and \$148 was recorded at December 31, 2015, 2014 and December 31, 2013, respectively, and is included in general, and administrative expenses in the Consolidated Statement of Operations for the years then ended. The Company has a liability of \$673 and \$1,325 related to Milbank included in accounts payable and accrued expenses in the Consolidated Statement of Financial Condition as of December 31, 2015 and December 31, 2014, respectively, for contingent consideration. During the years ended December 31, 2015, 2014 and 2013, the Company made contingent purchase price payments to Milbank of \$570, \$511 and \$462, respectively.

Ten-Sixty:

On March 28, 2013, SLP executed an Asset Purchase Agreement with and closed the related transaction to acquire certain assets of Ten-Sixty. Ten-Sixty is a registered investment adviser that advises on approximately \$1.9 billion of assets primarily on behalf of institutional clients. This strategic acquisition enhances the Company's hedge fund and investment manager due diligence capabilities, risk management analysis and reporting, and enhances its institutional business. Under the terms of the Asset Purchase Agreement, SLP paid cash consideration at closing of \$2,500 and issued a promissory note to Ten-Sixty in the principal amount of \$1,479 subject to adjustment. The principal amount of the promissory note was paid in two initial installments of \$218 each on April 30, 2013 and December 31, 2013 and then quarterly installments from June 30, 2014 through March 31, 2017 of \$87 each. The principal amount outstanding under this note bears interest at the rate of five percent per annum. During the year ended December 31, 2013, SLP incurred \$51 in costs related to the acquisition of Ten-Sixty, and has included these in general and administrative in the Consolidated Statement of Operations.

The unaudited pro forma information below represents consolidated results of operations as if the acquisition of Ten-Sixty occurred on January 1, 2013. The pro forma information has been included for comparative purposes and is not indicative of results of operations of the Company had the acquisition occurred as of January 1, 2013, nor is it necessarily indicative of future results.

	Pro	Forma Year		
		Ended		
	Dece	mber 31, 2013		
Total Revenue	\$	60,279		
Net Income	\$	17,220		

Revenue and net income of Ten-Sixty for the nine months ended December 31, 2013 which are included in the Consolidated Statement of Operations were \$1,020 and \$126, respectively.

4. INVESTMENTS AND FAIR VALUE MEASUREMENTS

Investments include \$32 and \$1,307 as of December 31, 2015 and December 31, 2014, respectively, representing the Company's equity method investments in affiliated investment funds which have been established and managed by the Company and its affiliates. The Company's financial interest in these funds can range up to 2%. Despite the Company's insignificant financial interest, the Company exercises significant influence over these funds as the Company typically serves as the general partner, managing member or equivalent for these funds. During 2007, the Silvercrest Funds granted rights to the unaffiliated investors in each respective fund to provide that a simple majority of the fund's unaffiliated investors will have the right, without cause, to remove the general partner or equivalent of that fund or to accelerate the liquidation date of that fund in accordance with certain procedures. At December 31, 2015 and 2014, the Company determined that none of the Silvercrest Funds were required to be consolidated. The Company's involvement with these entities began on the dates that they were formed, which range from July 2003 to July 2014.

Fair Value Measurements

GAAP establishes a hierarchal disclosure framework which prioritizes and ranks the level of market price observability used in measuring investments at fair value. Market price observability is affected by a number of factors, including the type of investment, the characteristics specific to the investment and the state of the marketplace including the existence and transparency of transactions between market participants. Investments with readily available active quoted prices or for which fair value can be measured from actively quoted prices in an orderly market generally will have a higher degree of market price observability and a lesser degree of judgment used in measuring fair value.

- · Level I: Quoted prices are available in active markets for identic al investments as of the reporting date. The type of investments in Level I include listed equities and listed derivatives.
- Level II: Pricing inputs are other than quoted prices in active markets, which are either directly or indirectly observable as of the reporting date, and fair value is determined through the use of models or other valuation methodologies. Investments which are generally included in Level II include corporate bonds and loans, less liquid and restricted equity securities, certain over-the counter derivatives, and certain fund of hedge funds investments in which the Company has the ability to redeem its investment at net asset value at, or within three months of, the reporting date.
- Level III: Pricing inputs are unobservable for the investment and includes situations where there is little, if any, market activity for the investment. The inputs into the determination of fair value require significant management judgment or estimation. Investments that are included in Level III generally include general and limited partnership interests in private equity and real estate funds, credit-oriented funds, certain over-the-counter derivatives, funds of hedge funds which use net asset value per share to determine fair value in which the Company may not have the ability to redeem its investment at net asset value at, or within three months of, the reporting date, distressed debt and non-investment grade residual interests in securitizations and collateralized debt obligations.

In certain cases, the inputs used to measure fair value may fall into different levels of the fair value hierarchy. In such cases, the determination of which category within the fair value hierarchy is appropriate for any given investment is based on the lowest level of input that is significant to the fair value measurement. The Company's assessment of the significance of a particular input to the fair value measurement in its entirety requires judgment and considers factors specific to the investment.

At December 31, 2015 and 2014, the Company did not have any financial assets or liabilities that are recorded at fair value on a recurring basis.

At December 31, 2015 and December 31, 2014, financial instruments that are not held at fair value are categorized in the table below:

	December 31, 2015				December	2014			
		Carrying Amount		Fair Value		Carrying Amount		Fair Value	Fair Value Hierarchy
Financial Assets: Cash Restricted Certificates of Deposit and Escrow	\$ \$	31,562 587	\$ \$	31,562 587	\$ \$	30,820 586	\$ \$	30,820 586	Level 1(1)
Financial liabilities: Notes Payable	\$	4,514	\$	4,514	\$	4,124	\$	4,124	Level 2(2)

⁽¹⁾ Restricted certificates of deposit and escrow consists of money market funds that are carried at either cost or amortized cost that approximates fair value due to their short-term maturities. The money market funds are valued through the use of quoted market prices, or \$1.00, which is generally the net asset value of the funds.

5. RECEIVABLES, NET

The following is a summary of receivables as of December 31, 2015 and December 31, 2014:

		2015		2014
Management and advisory fees receivable	\$	2,327	\$	2,705
Unbilled receivables		2,532		2,229
Other receivables		2		2
Receivables	·	4,861		4,936
Allowance for doubtful receivables		(359)		(402)
Receivables, net	\$	4,502	\$	4,534

6. FURNITURE, EQUIPMENT AND LEASEHOLD IMPROVEMENTS, NET

The following is a summary of furniture, equipment and leasehold improvements, net as of December 31, 2015 and December 31, 2014:

	2015		2014
Leasehold improvements	\$	3,874	\$ 3,766
Furniture and equipment		5,157	4,496
Artwork		429	 421
Total cost		9,460	 8,683
Accumulated depreciation and amortization		(7,035)	(6,329)
Furniture, equipment and leasehold improvements, net	\$	2,425	\$ 2,354

Depreciation expense for the years ended December 31, 2015, 2014 and 2013 was \$719, \$546, and \$423, respectively.

⁽²⁾ The carrying value of notes payable approximates fair value, which is determined based on interest rates currently available to the Company for similar debt.

7. GOODWILL

The following is a summary of the changes to the carrying amount of goodwill as of December 31, 2015 and December 31, 2014:

	 2015	2014
Beginning	 	
Gross balance	\$ 37,423	\$ 37,446
Accumulated impairment losses	(17,415)	(17,415)
Net balance	20,008	20,031
Purchase price adjustments from earnouts	_	(23)
Acquisition of Jamison	4,674	_
Ending		
Gross balance	42,097	37,423
Accumulated impairment losses	(17,415)	(17,415)
Net balance	\$ 24,682	\$ 20,008

8. INTANGIBLE ASSETS

The following is a summary of intangible assets as of December 31, 2015 and December 31, 2014:

		ustomer ationships	In	Other tangible Assets	Total
Cost					
Balance, January 1, 2015	\$	17,560	\$	1,663	\$ 19,223
Acquisition of certain assets of Jamison		5,000		804	 5,804
Balance, December 31, 2015		22,560		2,467	 25,027
Useful lives	10	0-20 years	3	3-5 years	
Accumulated amortization					
Balance, January 1, 2015		(6,627)		(1,429)	(8,056)
Amortization expense		(1,435)		(205)	(1,640)
Balance, December 31, 2015		(8,062)		(1,634)	 (9,696)
Net book value	\$	14,498	\$	833	\$ 15,331
Cost					
Balance, January 1, 2014	\$	17,560	\$	1,663	\$ 19,223
Balance, December 31, 2014		17,560		1,663	 19,223
Useful lives	10	0-20 years	3	3-5 years	
Accumulated amortization		•		•	
Balance, January 1, 2014		(5,410)		(1,224)	(6,634)
Amortization expense		(1,217)		(205)	(1,422)
Balance, December 31, 2014		(6,627)		(1,429)	(8,056)
Net book value	\$	10,933	\$	234	\$ 11,167

Amortization expense related to intangible assets was \$1,640, \$1,422 and \$1,521 for the years ended December 31, 2015, 2014 and 2013, respectively.

Amortization related to the Company's finite life intangible assets is scheduled to be expensed over the next five years and thereafter as follows:

2016	\$ 1,928
2017	1,826
2018	1,685
2019	1,390
2020	1,299
Thereafter	 7,203
Total	\$ 15,331

9. DEBT

Credit Facility

On June 24, 2013, the subsidiaries of SLP entered into a \$15,000 credit facility with City National Bank. The subsidiaries of SLP are the borrowers under such facility and SLP guarantees the obligations of its subsidiaries under the credit facility. The credit facility is secured by certain assets of SLP and its subsidiaries. The credit facility consists of a \$7,500 delayed draw term loan that matures on June 24, 2020 and a \$7,500 revolving credit facility that matures on December 24, 2016. The loan bears interest at either (a) the higher of the prime rate plus a margin of 0.05 percentage points and 2.5% or (b) the LIBOR rate plus 3 percentage points, at the borrowers' option. On June 28, 2013, the borrowers borrowed \$7,000 on the revolving credit loan. As of December 31, 2015 and 2014, no amount has been drawn on the term loan credit facility and the borrowers may draw up to the full amount of the term loan through June 25, 2018. Borrowings under the term loan on or prior to June 24, 2015 will be payable in 20 equal quarterly installments. Borrowings under the term loan after June 24, 2015 will be payable in equal quarterly installments through the maturity date. The credit facility contains restrictions on, among other things, (i) incurrence of additional debt, (ii) creating liens on certain assets, (iii) making certain investments, (iv) consolidating, merging or otherwise disposing of substantially all of our assets, (v) the sale of certain assets, and (vi) entering into transactions with affiliates. In addition, the credit facility contains certain financial covenants including a test on discretionary assets under management, maximum debt to EBITDA and a fixed charge coverage ratio. The credit facility contains customary events of default, including the occurrence of a change in control which includes a person or group of persons acting together acquiring more than 30% of the total voting securities of Silvercrest.

As of December 31, 2015 and 2014, the Company did not have any outstanding borrowings under the revolving credit loan.

The interest rate on the revolving credit loan as of December 31, 2014 was 3.75%. Interest expense, which also includes amortization of deferred financing fees, incurred on the revolving credit and term loans was \$40, \$148 and \$152 for the years ended December 31, 2015, 2014 and 2013.

Notes Payable

The following is a summary of notes payable:

Interest Rate	Amount		
5.0%	\$ 2,639		
Prime plus 1%	1,789		
-	86		
	\$ 4,514		
December 31, Interest Rate	2014 Amount		
5.0%	\$ 1,417		
Prime plus 1%	2,683		
	- 4		
_	24		
	December 31, Interest Rate 5.0%		

December 31, 2015

The carrying value of notes payable approximates fair value. The fixed rate notes, which are related to the Jamison, Ten-Sixty and Milbank acquisitions, approximate fair value based on interest rates currently available to the Company for similar debt. The variable rate notes are based on the U.S. Prime Rate.

As of December 31, 2015, future principal amounts payable under the fixed and variable rate notes are as follows:

2016	\$ 1,995
2017	1,711
2018	722
Total	\$ 4,428

On June 3, 2013, Silvercrest redeemed units from two of our former principals. In conjunction with this redemption, Silvercrest issued promissory notes with an aggregate principal amount of approximately \$5,300, subject to downward adjustments to the extent of any breach by the holders of such notes. The principal amounts of the notes were originally payable in four equal annual installments on each of June 3, 2014, 2015, 2016 and 2017. The principal amount outstanding under these notes bear interest at the U.S. Prime Rate plus 1% in effect at the time payments are due. Silvercrest elected not to make the June 3, 2014 payment as it was being assessed as to whether the former principals had complied with the note covenants and whether any reduction to these notes should be made. In October 2014, certain reductions totaling \$1,722 were agreed to, based upon a review of the note covenants. As a result, the principal amounts of the notes of \$3,578 are payable in four equal installments of approximately \$900 on November 1, 2014, and on each of August 1, 2015, 2016 and 2017. As of December 31, 2015 and 2014, \$1,789 and \$2,683, respectively, remained outstanding on the notes issued to the two former principals. Accrued but unpaid interest on these notes issued to the two former principals was approximately \$32 and \$19 as of December 31, 2015 and 2014, respectively.

On June 30, 2015, Silvercrest issued promissory notes in an aggregate principal amount of approximately \$2,165 in connection with the Jamison Acquisition. The principal amount outstanding under the notes bears interest at 5% per annum. The principal amounts of the notes are payable in three equal installments of approximately \$722 on each of June 30, 2016, 2017 and 2018. Accrued but unpaid interest on the notes was approximately \$55 as of December 31, 2015.

10. COMMITMENTS AND CONTINGENCIES

Lease Commitments

The Company leases office space pursuant to operating leases that are subject to specific escalation clauses. Rent expense charged to operations for the years ended December 31, 2015, 2014 and 2013 amounted to \$3,766, \$3,667, and \$3,558, respectively. The Company received sub-lease income from subtenants during the years ended December 31, 2015, 2014 and 2013 of \$433, \$379, and \$805, respectively. Therefore, for the years ended December 31, 2015, 2014 and 2013, net rent expense amounted to \$3,333, \$3,288, and \$2,753, respectively, and is included in general and administrative expenses in the Consolidated Statement of Operations.

As security for performance under the leases, the Company is required to maintain letters of credit in favor of the landlord totaling \$587 as of December 31, 2015 and 2014. The letter of credit is collateralized by a certificate of deposit in an equal amount. Furthermore, the Company maintains an \$80 letter of credit in favor of its Boston landlord that is collateralized by the Company's revolving credit facility with City National Bank.

In March 2014, the Company entered into a lease agreement for additional office space. The lease commenced on May 1, 2014 and expires July 31, 2019. The lease is subject to escalation clauses and provides for a rent-free period of three months. Monthly rent expense is \$5. The Company paid a refundable security deposit of \$3.

In June 2015, the Company entered into a lease agreement for office space in Charlottesville, VA. The lease commenced on June 30, 2015 and expires on June 30, 2018. The lease is subject to escalation clauses and provides for a rent-free period of two months. Monthly rent expense is \$2. The Company paid a refundable security deposit of \$2.

With the Jamison Acquisition, the Company assumed lease agreements for office space in Bedminster and Princeton, NJ. The Bedminster lease, as extended, expires on March 31, 2022. Monthly rent expense on this lease is \$11. The Princeton lease, as extended, expires on August 31, 2022. Monthly rent expense on this lease is \$6. Both leases are subject to escalation clauses, and the Bedminster lease provides for a rent-fee period of four months.

In December 2015, the Company extended its lease related to its New York City office space. The amended lease commences on October 1, 2017 and expires on September 30, 2028. The lease is subject to escalation clauses, and provides for a rent-free period of twelve months and for tenant improvements of up to \$2,080. Monthly rent expense under this extension will be \$446.

Future minimum lease payments and rentals under lease agreements which expire through 2028 are as follows:

	Minimum Lease Commitments		ancellable bleases	mum Net entals
2016	\$ 3,854	\$	(427)	\$ 3,427
2017	3,057		(328)	2,729
2018	1,632		_	1,632
2019	5,654		_	5,654
2020	5,621		_	5,621
Thereafter	 43,669			43,669
Total	\$ 63,487	\$	(755)	\$ 62,732

The Company has capital leases for certain office equipment. The Company entered into a new capital lease agreement for a telephone system during the year ended December 31, 2014. The amount financed was \$321 and the lease has a term of five years, which began on March 1, 2014. Monthly minimum lease payments are \$5, and continue through November 30, 2018. On June 30, 2015, the Company assumed certain capital leases for equipment totaling \$253 as part of the Jamison Acquisition. In July 2015, the Company entered into a new capital lease for a copier. The amount financed was \$21 and the lease has a term of three years, which began on July 1, 2015. Monthly minimum lease payments are \$1, and continue through June 30, 2018. In October 2015, the Company entered into a new capital lease for a copier. The amount financed was \$18 and the lease has a term of three years, which began on November 1, 2015. Monthly minimum lease payments are \$1, and continue through October 31, 2018. The aggregate principal balance of capital leases was \$440 and \$282 as of December 31, 2015 and December 31, 2014, respectively.

The assets relating to capital leases that are included in equipment are as follows:

	2	2015	- 2	2014
Capital lease assets included in furniture and equipment	\$	648	\$	345
Capital lease assets included in software		58		58
Less: Accumulated depreciation and amortization		(250)		(127)
	\$	456	\$	276

Depreciation expense relating to capital lease assets was \$123, \$81 and \$19 for the years ended December 31, 2015, 2014 and 2013, respectively.

Future minimum lease payments under capital leases are as follows:

	Commitments		
2016	\$ 173		
2017	149		
2018	107		
2019	11		
Total	\$ 440		

Futura Minimum I aasa

Contingent Consideration

In connection with its acquisition of MCG in October 2008, SLP entered into a contingent consideration agreement whereby the former members of MCG were entitled to contingent consideration equal to 22% of adjusted annual EBITDA in addition to any performance fee payments for each of the five years subsequent to the date of acquisition. As the acquisition was completed prior to January 1, 2009, contingent consideration is recognized when the contingency is resolved pursuant to the authoritative guidance on business combinations in effect at the date of the closing of the acquisition. The contingent consideration related to the MCG acquisition is recorded on the date when the contingency is resolved. Contingent consideration payments of \$0, \$1,805 and \$703 were made during the years ended December 31, 2015, 2014 and 2013, respectively, related to MCG and are reflected in investing activities in the Consolidated Statements of Cash Flows.

Quarterly contingent payments related to the Commodity Advisors acquisition, completed on April 1, 2012, were accrued when the contingency was resolved. The total accrual for these payments for the years ended December 31, 2015 and 2014 were \$3 and \$0, respectively, which was recorded as compensation expense in the Consolidated Statements of Operations.

11. STOCKHOLDERS' EQUITY

Prior to the reorganization described in Note 1, Silvercrest was a private company. SLP historically made, and will continue to make, distributions of its net income to the holders of its partnership units for income tax purposes as required under the terms of its Second Amended and Restated Limited Partnership Agreement and also made, and will continue to make, additional distributions of net income under the terms of its Second Amended and Restated Limited Partnership Agreement. Prior to the reorganization, distributions were treated as equity transactions and recorded in the consolidated financial statements on the payment date. Partnership distributions totaled \$5,546, \$5,242 and \$29,317 for the years ended December 31, 2015, 2014 and 2013, respectively. Distributions paid or accrued prior to June 30, 2013 are included in partners' capital and excess of liabilities, redeemable partners' capital and partners' capital over assets, respectively, in the Consolidated Statements of Financial Condition. Distributions accrued and paid subsequent to June 30, 2013 are included in non-controlling interests in the Consolidated Statements of Financial Condition.

SLP distributed \$10,000 to its existing partners prior to the consummation of the IPO.

Prior to the reorganization and pursuant to SLP's Second Amended and Restated Limited Partnership Agreement, as amended and restated, partner incentive allocations were treated as distributions of net income. The remaining net income or loss after partner incentive allocations was generally allocated to the partners based on their pro rata ownership. Net income allocation is subject to the recovery of the allocated losses of prior periods. Distributions of partner incentive allocations of net income for the years ended December 31, 2015, 2014 and 2013 amounted to \$18,568, \$14,266 and \$12,104, respectively, and are included in non-controlling interests as of December 31, 2015, 2014 and 2013. As part of the reorganization, partner incentive distributions for the six months ended June 30, 2013 were treated as an equity transaction and accrued and recorded in accrued compensation in the Consolidated Statements of Financial Condition. Subsequent to the consummation of the IPO, Silvercrest treats SLP's partner incentive allocations as compensation expense and accrues such amounts when earned. During the years ended December 31, 2015, 2014 and 2013, SLP accrued partner incentive allocations of \$18,535, \$18,653 and \$14,196, respectively.

The pre-IPO partners of SLP received Silvercrest shares in connection with the reorganization and IPO, as described below.

Silvercrest—Stockholders' Equity

As described in Note 1, Silvercrest's equity structure was modified in connection with the IPO-related reorganization.

Silvercrest has the following authorized and outstanding equity:

	Shares at December 31, 2015					
	Authorized	Outstanding	Voting Rights	Economic Rights		
Common shares						
Class A, par value \$0.01 per share	50,000,000	7,989,749	1 vote per share (1)	All (1)		
Class B, par value \$0.01 per share	25,000,000	4,695,014	1 vote per share (2),(3)	None (2), (3)		
Preferred shares						
Preferred stock, par value \$0.01 per share	10,000,000	_	See footnote (4) below	See footnote (4) below		

Change at December 21 2015

- (1) Each share of Class A common stock is entitled to one vote per share. Class A common stockholders have 100% of the rights of all classes of Silvercrest's capital stock to receive dividends.
- (2) Each share of Class B common stock is entitled to one vote per share.
- (3) Each Class B unit of SLP held by a principal is exchangeable for one share of the Company's Class A common stock. The principals collectively hold 4,695,014 Class B units, which represents the right to receive their proportionate share of the distributions made by SLP and 4,911 deferred equity units exercisable for Class B units of SLP, which represents the right to receive additional proportions of the distributions made by SLP and 966,510 restricted stock units which will vest and settle in the form of Class B units of SLP. The 4,911 deferred equity units and 966,510 restricted stock units which have been issued to our principals entitle the holders thereof to participate in distributions from SLP as if the underlying Class B units are outstanding and thus are taken into account to determine the economic interest of each holder of units in SLP. However, because the Class B units underlying the deferred equity units have not been issued and are not deemed outstanding, the holders of deferred equity units have no voting rights with respect to those Class B units. Silvercrest will not issue shares of Class B common stock in respect of deferred equity units of SLP until such time that the underlying Class B units are issued.

(4) Silvercrest's board of directors has the authority to issue preferred stock in one or more classes or series and to fix the rights, preferences, privileges and related restrictions, including dividend rights, dividend rates, conversion rights, voting rights, terms of redemption, redemption prices, liquidation preferences and the number of shares constituting any class or series, or the designation of the class or series, without the approval of its stockholders.

Silvercrest is dependent on cash generated by SLP to fund any dividends. Generally, SLP will distribute its profits to all of its partners, including Silvercrest, based on the proportionate ownership each holds in SLP. Silvercrest will fund dividends to its stockholders from its proportionate share of those distributions after provision for income taxes and other obligations.

In connection with the reorganization and IPO described in Note 1, "Reorganization and Initial Public Offering", Silvercrest issued the following shares on the date of the reorganization:

Class A Common Stock

Silvercrest issued 4,790,684 shares of Class A common stock in the IPO. Each Class B unit of SLP acquired by the Company with proceeds from the IPO immediately converted to a Class A unit. Class A units have the same rights as Class B units. During July 2013, the Company issued 718,603 shares of Class A common stock pursuant to the underwriters' exercise in full of the over-allotment option that the Company granted to the underwriters in connection with its IPO. During November 2013, 2,013,677 shares of Class B common stock automatically converted to Class A common stock upon the death of the Company's former Chief Executive Officer as per the terms of an exchange agreement entered into with the Company's principal, a corresponding amount of Class B common stock was redeemed by the Company.

Transaction	# of
Date	Shares
Class A common stock outstanding - January 1, 2015	7,768,010
Issuance of Class A common stock upon conversion of Class B units to Class A common stock March 2015	18,000
Issuance of Class A common stock upon conversion of Class B units to Class A common stock April 2015	11,246
Issuance of Class A common stock upon conversion of Class B units to Class A common stock May 2015	50,000
Issuance of Class A common stock upon conversion of Class B units to Class A common stock August 2015	65,377
Issuance of Class A common stock upon conversion of Class B units to Class A common stock November 2015	77,116
Class B common shares outstanding - December 31, 2015	7,989,749

Class B Common Stock

Transaction Date	# of Shares
Class B common stock outstanding - January 1, 2015	4,520,413
Class B common stock issued upon vesting of deferred equity units February 2015	126,616
Cancellation of Class B common stock upon conversion of Class B units to Class A common stock March 2015	(18,000)
Cancellation of Class B common stock upon conversion of Class B units to Class A common stock May 2015	(50,000)
Issuance of Class B common stock in connection with the Jamison Acquisition June 2015	258,578
Cancellation of Class B common stock upon conversion of Class B units to Class A common stock August 2015	(65,477)
Cancellation of Class B common stock upon conversion of Class B units to Class A common stock November 2015	(77,116)
Class B common shares outstanding - December 31, 2015	4,695,014

In February 2015, the Company issued 126,616 shares of Class B common stock upon the vesting of deferred equity units which resulted in the issuance of a like number of Class B units of Silvercrest L.P. The shares of Class B common stock were issued pursuant to the terms of the Certificate of Incorporation of the Company which requires the Company to issue at the par value per share of Class B common stock, one share of Class B common stock for each Class B Unit of Silvercrest L.P. issued.

In March 2015, the Company redeemed from certain existing partners 18,000 shares of Class B common stock in connection with the exchange of a like number of Class B units to Class A common stock pursuant to the resale and registration rights agreement between the Company and its principals.

In May 2015, the Company redeemed from certain existing partners 50,000 shares of Class B common stock in connection with the exchange of a like number of Class B units to Class A common stock pursuant to the resale and registration rights agreement between the Company and its principals.

In June 2015, the Company issued 258,578 shares of Class B common stock to certain Principals of Jamison in connection with the Jamison Acquisition.

In August 2015, the Company redeemed from certain existing partners 65,477 shares of Class B common stock in connection with the exchange of a like number of Class B units to Class A common stock pursuant to the resale and registration rights agreement between the Company and its principals.

In November 2015, the Company redeemed from certain existing partners 77,116 shares of Class B common stock in connection with the exchange of a like number of Class B units to Class A common stock pursuant to the resale and registration rights agreement between the Company and its principals.

In August 2015, the Company granted 966,510 restricted stock units under the 2012 Equity Incentive Plan to existing Class B unit holders which will vest and settle in the form of Class B units of SLP. Twenty-five percent of the restricted stock units granted vest and settle on each of the first, second, third and fourth anniversaries of the grant date.

The total number of shares of Class B common stock outstanding and held by employee-principals equals the number of Class B units those individuals hold in SLP. Shares of Silvercrest's Class B common stock are issuable only in connection with the issuance of Class B units of SLP. When a vested or unvested Class B unit is issued by SLP, Silvercrest will issue to the holder one share of its Class B common stock in exchange for the payment of its par value, subject to the holder's agreement to be bound by the terms of a stockholders' agreement amongst the Class B stockholders of the Company. Each share of Silvercrest's Class B common stock will be redeemed for its par value and cancelled by Silvercrest if the holder of the corresponding Class B unit exchanges or forfeits its Class B unit pursuant to the terms of the Second Amended and Restated Limited Partnership Agreement of SLP, the terms of the 2012 Equity Incentive Plan of Silvercrest, or otherwise.

12. NOTES RECEIVABLE FROM PARTNERS

Partner contributions to SLP are made in cash, in the form of five or six year interest-bearing promissory notes and/or in the form of nine year interest-bearing limited recourse promissory notes. Limited recourse promissory notes were issued in January 2008 and August 2009 with interest rates of 3.53% and 2.77%, respectively. The recourse limitation includes a stated percentage of the initial principal amount of the limited recourse note plus a stated percentage of the accreted principal amount as of the date upon which all amounts due are paid in full plus all costs and expenses required to be paid by the borrower and all amounts required to be paid pursuant to a pledge agreement associated with each note issued. Certain notes receivable are payable in annual installments and are collateralized by SLP's units that are purchased with the note. Notes receivable from partners are reflected as a reduction of non-controlling interests in the Consolidated Statements of Financial Condition subsequent to the reorganization and IPO.

Notes receivable from partners are as follows:

	 2015		2014	
Beginning balance	\$ 3,212	\$	3,052	
Repayment of notes	(489)		(841)	
Interest accrued and capitalized on notes receivable	66		61	
New notes receivable issued to partners	 		940	
Ending balance	\$ 2,789	\$	3,212	

December 31.

December 31.

Full recourse notes receivable from partners as of December 31, 2015 and December 31, 2014 are \$1,575 and \$1,912, respectively. Limited recourse notes receivable from partners as of December 31, 2015 and December 31, 2014 are \$1,214 and \$1,300, respectively. There is no allowance for credit losses on notes receivable from partners as of December 31, 2015 and December 31, 2014.

13. RELATED PARTY TRANSACTIONS

During 2015 and 2014, the Company provided services to the following, which operate as feeder funds investing through master-feeder or mini-master feeder structures:

- the domesticated Silvercrest Hedged Equity Fund, L.P. (formed in 2011 and formerly Silvercrest Hedged Equity Fund),
- · Silvercrest Hedged Equity Fund (International), Ltd. (which invests through Silvercrest Hedged Equity Fund, L.P.),
- the domesticated Silvercrest Emerging Markets Fund, L.P. (formed in 2011 and formerly Silvercrest Emerging Markets Fund),
- · Silvercrest Emerging Markets Fund (International), Ltd. (which invests through Silvercrest Emerging Markets Fund L.P.),
- · Silvercrest Market Neutral Fund (currently in liquidation),
- · Silvercrest Market Neutral Fund (International) (currently in liquidation),
- · Silvercrest Municipal Advantage Portfolio A LLC,
- · Silvercrest Municipal Advantage Portfolio P LLC,
- · Silvercrest Municipal Advantage Portfolio S LLC (formed in 2015),
- the domesticated Silvercrest Strategic Opportunities Fund LP (formed in 2011 and formerly Silvercrest Strategic Opportunities Fund, and terminated in 2013),
- the Silvercrest Strategic Opportunities Fund (International) (terminated in 2011),
- the Silvercrest Jefferson Fund, L.P. (formed in 2014), and
- the Silvercrest Jefferson Fund, Ltd. (the Company took over as investment manager in 2014, formerly known as the Jefferson Global Growth Fund, Ltd.), which invests in Silvercrest Jefferson Master Fund, L.P. (formed in 2014).

The Company also provides services to the following, which operate and invest separately as stand-alone funds:

- the Silvercrest Global Opportunities Fund, L.P. (currently in liquidation),
- Silvercrest Global Opportunities Fund (International), Ltd. (currently in liquidation),
- · Silvercrest Capital Appreciation Fund LLC (currently in liquidation),
- · Silvercrest International Equity Fund, L.P. (merged into Silvercrest International Fund, L.P. in October 2013),
- · Silvercrest Municipal Special Situations Fund LLC (merged into Silvercrest Municipal Advantage Portfolio S LLC in 2015),
- Silvercrest Municipal Special Situations Fund II LLC (merged into Silvercrest Municipal Advantage Portfolio S LLC in 2015),
- Silvercrest Select Growth Equity Fund, L.P. (liquidated as of December 31, 2015),
- · Silvercrest International Fund, L.P. (previously known as Silvercrest Global Fund, L.P. Silvercrest International Equity Fund, L.P. merged into this fund in October 2013),
- · Silvercrest Small Cap Fund, L.P. (currently in liquidation),
- · Silvercrest Special Situations Fund, L.P., and
- · Silvercrest Commodity Strategies Fund, L.P.

Pursuant to agreements with the above entities, the Company provides investment advisory services and receives an annual management fee of 0% to 1.75% of assets under management and a performance fee or allocation of 0% to 10% of the above entities' net appreciation over a high-water mark.

For the years ended December 31, 2015, 2014 and 2013 the Company earned management fee income from the funds listed above, which is included in "Management and advisory fees" in the Consolidated Statement of Operations, of \$7,503, \$8,974, and \$8,994, respectively, and performance fees and allocations of \$13, \$1,417, and \$14, respectively, of which \$2, \$1,196 and \$14, respectively, is included in equity income from investments and \$11, \$221 and \$0, respectively, is included in performance fees in the Consolidated Statements of Operations. As of December 31, 2015 and December 31, 2014, the Company was owed \$4,330 and \$3,797, respectively, from its various funds, which is included in the Due from Silvercrest Funds on the Consolidated Statements of Financial Condition.

For the years ended December 31, 2015, 2014 and 2013, the Company earned advisory fees of \$525, \$592 and \$479, respectively, from assets managed on behalf of certain of its partners. As of December 31, 2015 and December 31, 2014, the Company is owed approximately \$3 and \$2, respectively, from certain of its partners, which is included in receivables, net on the Consolidated Statements of Financial Condition.

14. INCOME TAXES

	Year Ended December 31,									
		2015		2014		2013				
Current Provision:										
Federal	\$	1,479	\$	896	\$	435				
State and local		1,957		1,890		1,430				
Total Current Provision	•	3,436		2,786		1,865				
Deferred Provision:										
Federal		1,151		2,200		176				
State and local		2,382		1,400		107				
Total Deferred Provision		3,533		3,600		283				
Total Provision for Income Taxes	\$	6,969	\$	6,386	\$	2,148				

Deferred taxes reflect the net tax effects of temporary differences between the carrying amounts of assets and liabilities for financial reporting purposes and their bases for income tax purposes. The deferred tax expense for the years ended December 31, 2015 and 2014, also includes additional deferred tax expense of \$1,694 and \$1,147 for discrete items. There was no deferred tax expense for discrete items during the year ended December 31, 2013. The discrete items are primarily attributable to the decrease of deferred tax assets at Silvercrest due to a reduction in the future statutory corporate tax rates and changes in methods of apportioning income in New York City.

As of December 31, 2015 and 2014, the Company had a net deferred tax asset of \$21,269 and \$22,835, respectively. As of December 31, 2015, the net deferred tax asset of \$21,269, which is recorded as a net non-current deferred tax asset of \$21,498 specific to Silvercrest, consists primarily of assets related to temporary differences between the financial statement and tax bases of intangibles related to its acquisition of partnership units of SLP, a net non-current deferred tax liability of \$108 specific to SLP which consists primarily of liabilities related to differences between the financial statement and tax bases of intangible assets, and a non-current deferred tax liability of \$121 related to the corporate activity of SFS which is primarily related to temporary differences between the financial statement and tax bases of intangible assets. As of December 31, 2014, the net deferred tax asset of \$22,835, which is recorded as a net non-current deferred tax asset of \$23,000 specific to Silvercrest, consists primarily of assets related to temporary differences between the financial statement and tax bases of intangibles related to its acquisition of partnership units of SLP, a net non-current deferred tax liability of \$64 specific to SLP which consists primarily of liabilities related to differences between the financial statement and tax bases of intangible assets, and a non-current deferred tax liability of \$101 related to the corporate activity of SFS which is primarily related to temporary differences between the financial statement and tax bases of intangible assets, and a non-current deferred tax liability of \$101 related to the corporate activity of SFS which is primarily related to temporary differences between the financial statement and tax bases of intangible assets.

A summary of deferred tax assets and liabilities as follows:

	As of December 31,							
		2015						
Deferred tax assets								
Intangible assets	\$	22,880	\$	24,170				
Other		12		37				
Total deferred tax assets	\$	22,892	\$	24,207				
Deferred tax liabilities								
Intangible assets	\$	241	\$	202				
Investment on underlying SLP partnership		1,382		1,170				
Total deferred tax liabilities	\$	1,623	\$	1,372				
Net deferred tax assets (liabilities)	\$	21,269	\$	22,835				

The following table reconciles the provision for income taxes to the U.S. Federal statutory tax rate:

	Year E	Year Ended December 31,						
	2015	2014	2013					
Statutory U.S. federal income tax rate	35.00%	35.00%	35.00%					
Income passed through to Partners	(12.43)%	(12.43)%	(25.57)%					
State and local income taxes	18.50%	15.60%	6.92%					
Permanent items	(2.18)%	(3.69)%	0.00%					
Life insurance proceeds	0.00%	0.00%	(5.41) %					
Other	(0.29)%	2.87%	0.13%					
Effective income tax rate	38.60%	37.35%	11.07%					

As of December 31, 2015, the Company had tax refunds receivable of \$1,611 which consisted of federal and state and local tax refunds of \$1,063 and \$548, respectively. At December 31, 2014, the Company had tax refunds receivable of \$1,073, which consisted of federal and state and local tax refunds of \$930 and \$143, respectively.

Of the total net deferred taxes at December 31, 2015 and 2014, \$95 and \$61, respectively, of the net deferred tax liabilities relate to non-controlling interests. These amounts are included in deferred tax and other liabilities on the Consolidated Statement of Financial Position, respectively.

In the normal course of business, the Company is subject to examination by federal, state, and local tax regulators. As of December 31, 2015, the Company's U.S. federal income tax returns for the years 2012 through 2014 are open under the normal three-year statute of limitations and therefore subject to examination.

The guidance for accounting for uncertainty in income taxes prescribes a recognition threshold and a measurement attribute for the financial statement recognition and measurement of tax positions taken or expected to be taken in a tax return. For those benefits to be recognized, a tax position must be more likely than not to be sustained upon examination by taxing authorities. The amount recognized is measured as the largest amount of benefit that is greater than 50% likely of being realized upon ultimate settlement. The Company does not believe that it has any tax positions for which it is reasonably possible that the total amounts of unrecognized tax benefits will significantly increase or decrease within the next twelve months. Furthermore, the Company does not have any material uncertain tax positions at December 31, 2015 and 2014.

15. REDEEMABLE PARTNERSHIP UNITS

Before the reorganization and consummation of our IPO, upon the termination of employment, SLP had a right to call the terminated employee's partnership units. In addition, the terminated employee also had a right to put the partnership units back to SLP upon termination or death, provided the terminated employee had complied with certain restrictions as described in SLP's Second Amended and Restated Limited Partnership Agreement. With respect to the two founders of SLP, their estate, heirs or other permitted related parties could not require SLP to redeem their units prior to April 1, 2013. In accordance with the provisions of SLP's Second Amended and Restated Limited Partnership Agreement, the put described above expired upon the consummation of the Company's reorganization.

Subsequent to the completion of the Company's initial public offering, if a principal of SLP is terminated for cause, SLP would have the right to redeem all of the vested Class B units collectively held by the principal and his or her permitted transferees for a purchase price equal to the lesser of (i) the aggregate capital account balance in SLP of the principal and his or her permitted transferees and (ii) the purchase price paid by the terminated principal to first acquire the Class B units.

16. EQUITY-BASED COMPENSATION

Deferred Equity Units

Determining the appropriate fair value model and calculating the fair value of equity compensation awards requires the input of complex and subjective assumptions, including the expected life of the equity compensation awards and the stock price volatility. In addition, determining the appropriate amount of associated periodic expense requires management to estimate the amount of employee forfeitures and the likelihood of the achievement of certain performance targets. The assumptions used in calculating the fair value of equity compensation awards and the associated periodic expense represent management's best estimates, but these estimates involve inherent uncertainties and the application of judgment. As a result, if factors change and the Company deems it necessary in the future to modify the assumptions it made or to use different assumptions, or if the quantity and nature of the Company's equity-based compensation awards changes, then the amount of expense may need to be adjusted and future equity compensation expense could be materially different from what has been recorded in the current period.

SLP has granted equity-based compensation awards to certain partners under SLP's 2010, 2011 and 2012 Deferred Equity programs (the "Equity Programs"). The Equity Programs allow for the granting of deferred equity units based on the fair value of the Company's units. These deferred equity units contain both service and performance requirements.

Each grant includes a deferred equity unit ("Deferred Equity Unit") and performance unit ("Performance Unit") subject to various terms including terms of forfeiture and acceleration of vesting. The Deferred Equity Unit represents the unsecured right to receive one unit of SLP or the equivalent cash value of up to 50% (or such other percentage as may be determined by the Company's Executive Committee) of SLP's units issuable upon the vesting of any such Deferred Equity Units and the remaining 50% in units upon the vesting of any such Deferred Equity Units. Such cash amount is to be calculated using the equivalent share price of the Silvercrest's Class A Common Stock as of the applicable vesting date. The Performance Unit represents the unsecured right to receive one unit of SLP for every two units of SLP issuable upon the vesting of any such Deferred Equity Units.

Twenty-five percent of the Deferred Equity Units vest on each of the first, second, third, and fourth anniversaries of the grant date until the Deferred Equity Units are fully vested. The Performance Units are subject to forfeiture and subject to the satisfaction of a predetermined performance target at the end of the four-year vesting period. If the performance target is achieved, then the Performance Units vest at the end of the four-year vesting period. The rights of the partners with respect to the Performance Units remain subject to forfeiture at all times prior to the date on which such rights become vested and will be forfeited if the performance target is not achieved.

Distributions related to Deferred Equity Units that are paid to partners are charged to non-controlling interests. Distributions related to the unvested portion of Deferred Equity Units that are assumed to be forfeited are recognized as compensation expense because these distributions are not required to be returned by partners to SLP upon forfeiture.

The grant date fair values of Performance Units were determined by applying a performance probability factor to the Deferred Equity Unit Value. These methodologies included the use of third party data and discounts for lack of control and marketability.

Only the portion of Deferred Equity Units that can be settled in cash are considered to be liability awards and are adjusted to fair value at the end of each reporting period.

For the years ended December 31, 2015, 2014 and 2013, the Company recorded compensation expense related to such units of \$248, \$1,043 and \$2,222, respectively, of which \$81, \$109 and \$245, respectively, relates to the Performance Units given that there is an explicit service period associated with the Deferred Equity Units, and the likelihood that the performance target will be met is considered probable. Distributions include cash distributions paid on liability awards. Cash distributions paid on awards expected to be forfeited were \$0, \$1, and \$13 for the years ended December 31, 2015, 2014 and 2013, respectively, and are part of total compensation expense in the Consolidated Statement of Operations for the years then ended.

During the years ended December 31, 2015, 2014 and 2013, \$0, \$30 and \$260, respectively, of vested Deferred Equity Units were settled in cash. As of December 31, 2015 and December 31, 2014, there was \$21 and \$168, respectively, of estimated unrecognized compensation expense related to unvested awards. As of December 31, 2015 and December 31, 2014, the unrecognized compensation expense related to unvested awards is expected to be recognized over a period of 0.13 and 0.65 years, respectively.

A summary of these equity grants by the Company as of December 31, 2015, 2014 and 2013 during the periods then ended is presented below:

	Def	Equity Units		Performance Units				
			Fair Val	ue		Fair Value		
	Units		per uni	<u>t</u>	Units	pe	r unit	
Balance at January 1, 2013	329,757	\$		10.47	257,757	\$	3.27	
Vested	(150,398)			(17.05)	_		_	
Forfeited	(4,066)			(17.05)	(19,386)		(3.75)	
Balance at December 31, 2013	175,298	\$	12.00	17.05	238,371	\$	3.75	
Vested	(123,110)		(12.00)	(16.81)	(140,549)		(3.75)	
Forfeited	_		_	_	(851)		_	
Balance at December 31, 2014	52,188	\$	12.00 \$	15.65	96,971	\$	3.75	
Vested	(47,277)		(12.00)	(13.97)	(90,585)		(3.75)	
Forfeited	_			_	_		_	
Balance at December 31, 2015	4,911	\$	12.00 \$	11.89	6,386	\$	3.75	

The Company estimates 10% of all awards to be forfeited and the related service period is four years.

Restricted Stock Units

On November 2, 2012, the Company's board of directors adopted the 2012 Equity Incentive Plan.

A total of 1,687,500 shares were originally reserved and available for issuance under the 2012 Equity Incentive Plan. As of December 31, 2015, 704,450 shares are available for grant. The equity interests may be issued in the form of shares of the Company's Class A common stock and Class B units of SLP. (All references to units or interests of SLP refer to Class B units of SLP and accompanying shares of Class B common stock of Silvercrest.)

The purposes of the 2012 Equity Incentive Plan are to (i) align the long-term financial interests of our employees, directors, consultants and advisers with those of our stockholders; (ii) attract and retain those individuals by providing compensation opportunities that are consistent with our compensation philosophy; and (iii) provide incentives to those individuals who contribute significantly to our long-term performance and growth. To accomplish these purposes, the 2012 Equity Incentive Plan provides for the grant of units of SLP. The 2012 Equity Incentive Plan also provides for the grant of stock options, stock appreciation rights, or SARs, restricted stock awards, restricted stock units, performance-based stock awards and other stock-based awards (collectively, stock awards) based on our Class A common stock. Awards may be granted to employees, including officers, members, limited partners or partners who are engaged in the business of one or more of our subsidiaries, as well as non-employee directors and consultants.

It is initially anticipated that awards under the 2012 Equity Incentive Plan granted to our employees will be in the form of units of SLP that will not vest until a specified period of time has elapsed, or other vesting conditions have been satisfied as determined by the Compensation Committee of the Company's board of directors, and which may be forfeited if the vesting conditions are not met. During the period that any vesting restrictions apply, unless otherwise determined by the Compensation Committee, the recipient of the award will be eligible to participate in distributions of income from SLP. In addition, before the vesting conditions have been satisfied, the transferability of such units is generally prohibited and such units will not be eligible to be exchanged for cash or shares of our Class A common stock.

In August 2015, the Company granted 966,510 restricted stock units ("RSUs") under the 2012 Equity Incentive Plan at a fair value of \$13.23 per share to existing Class B unit holders. These RSUs will vest and settle in the form of Class B units of SLP. Twenty-five percent of the RSUs granted vest and settle on each of the first, second, third and fourth anniversaries of the grant date.

For the year ended December 31, 2015, the Company recorded compensation expense related to such RSUs of \$1,276 as part of total compensation expense in the Consolidated Statements of Operations for the year then ended. As of December 31, 2015, there was \$11,383 of unrecognized compensation expense related to unvested awards. As of December 31, 2015, the unrecognized compensation expense related to unvested awards is expected to be recognized over a period of 3.60 years.

A summary of these RSU grants by the Company as of December 31, 2015 is presented below:

Total granted at January 1, 2015 Granted on August 6, 2015 Total granted at December 31, 2015

Granted							
Units Fair Value per uni							
_	_						
966,510	13.23						
966,510	13.23						

2015

Restricted Stock Units

For the years ended December 31, 2015 and 2014, the Company recorded total compensation expense related to such Deferred Equity Units and Restricted Stock Units of \$1,524 and \$1,043, respectively, of which \$81 and \$109, respectively, relates to the Performance Units given that there is an explicit service period associated with the Deferred Equity Units, and the likelihood that the performance target will be met is considered probable.

17. DEFINED CONTRIBUTION AND DEFERRED COMPENSATION PLANS

SAMG LLC has a defined contribution 401(k) savings plan (the "Plan") for all eligible employees who meet the minimum age and service requirements as defined in the Plan. The Plan is designed to be a qualified plan under sections 401(a) and 401(k) of the Internal Revenue Code. For employees who qualify under the terms of the Plan, on an annual basis Silvercrest matches dollar for dollar an employee's contributions up to the first 4% of compensation. For the years ended December 31, 2015, 2014 and 2013, Silvercrest made matching contributions of \$86, \$79 and \$60, respectively, for the benefit of employees.

18. SOFT DOLLAR ARRANGEMENTS

The Company obtains research and other services through "soft dollar" arrangements. The Company receives credits from broker-dealers whereby technology-based research, market quotation and/or market survey services are effectively paid for in whole or in part by "soft dollar" brokerage arrangements. Section 28(e) of the Securities Exchange Act of 1934, as amended, provides a "safe harbor" to an investment adviser against claims that it breached its fiduciary duty under state or federal law (including ERISA) solely because the adviser caused its clients' accounts to pay more than the lowest available commission for executing a securities trade in return for brokerage and research services. To rely on the safe harbor offered by Section 28(e), (i) the Company must make a good-faith determination that the amount of commissions is reasonable in relation to the value of the brokerage and research services being received and (ii) the brokerage and research services must provide lawful and appropriate assistance to the Company in carrying out its investment decision-making responsibilities. If the use of soft dollars is limited or prohibited in the future by regulation, the Company may have to bear the costs of such research and other services. For the years ended December 31, 2015, 2014 and 2013, the Company utilized "soft dollar" credits of \$940, \$1,053 and \$992, respectively.

19. SELECTED QUARTERLY FINANCIAL DATA (UNAUDITED)

The following is a summary of the quarterly results of operations of the Company for the years ended December 31, 2015 and 2014.

	First Quarter		Second Quarter		Third Quarter		Fo	urth Quarter
Revenue	\$	17,428	\$	18,546	\$	19,953	\$	19,211
Income before other income (expense), net	\$	4,138	\$	4,603	\$	4,269	\$	3,947
Net income	\$	2,810	\$	3,327	\$	2,783	\$	2,165
Net income attributable to Silvercrest	\$	1,403	\$	1,721	\$	1,326	\$	874
Net income per share/unit - basic	\$	0.18	\$	0.22	\$	0.17	\$	0.11
Net income per share/unit - diluted	\$	0.18	\$	0.22	\$	0.17	\$	0.11
Weighted average shares/units outstanding - basic	7	7,770,610		7,822,394		7,876,930		7,948,273
Weighted average shares/units outstanding - diluted	7	,770,610		7,822,394		7,876,930		7,948,273

	First Quarter		Second Quarter		Third Quarter		Fourth Quarter	
Revenue	\$	16,720	\$	17,226	\$	17,817	\$	17,709
Income before other income (expense), net	\$	3,795	\$	4,243	\$	4,476	\$	2,808
Net income	\$	2,241	\$	2,798	\$	2,923	\$	2,746
Net income attributable to Silvercrest	\$	944	\$	1,351	\$	1,358	\$	1,122
Net income per share/unit - basic	\$	0.13	\$	0.18	\$	0.18	\$	0.15
Net income per share/unit – diluted	\$	0.13	\$	0.18	\$	0.18	\$	0.15
Weighted average shares/units outstanding - basic	7,522,974		7,523,464		7,583,911			7,600,739
Weighted average shares/units outstanding - diluted	7,522,974		7,523,464		7,583,911			7,600,739

2014

FIRST AMENDMENT TO LEASE

FIRST AMENDMENT TO LEASE, dated as of December 23, 2015 (this "<u>Amendment</u>"), by and between RXR 1330 OWNER LLC, a Delaware limited liability company, having an office c/o RXR Realty, 1330 Avenue of the Americas, New York, New York 10019 ("<u>Landlord</u>") and SILVERCREST ASSET MANAGEMENT GROUP LLC, a Delaware limited liability company, having an office at 1330 Avenue of the Americas, New York, New York 10019 ("<u>Tenant</u>").

WITNESSETH:

WHEREAS, pursuant to a Lease, dated December 15, 2005, by and between Landlord (as successor-in-interest to Deka First Real Estate USA L.P.) and Tenant (the "Lease"), Tenant is leasing from Landlord the entire 37th, 38th, 39th and 40th floors (the "Demised Premises") of the office building known as 1330 Avenue of the Americas, New York, New York (the "Building"), as is more particularly described in the Lease;

WHEREAS, the term of the Lease is scheduled to expire on September 30, 2017; and

WHEREAS, Landlord and Tenant desire to amend the Lease to extend the term thereof, on the terms and conditions hereinafter set forth.

NOW, THEREFORE, Landlord and Tenant agree as follows:

- 1. <u>Defined Terms</u>. All capitalized terms used herein but not defined shall have the meanings ascribed to them in the Lease.
- 2. Extension of Term. (a) The term of the Lease is hereby extended for an additional period of 11 years (the "Extension Term") commencing on October 1, 2017 (the "Extension Commencement Date") and expiring on September 30, 2028, which date shall be deemed the Expiration Date for all purposes under the Lease, unless sooner terminated in accordance with the terms of the Lease or pursuant to law.
- (b) Tenant's leasing of the Demised Premises during the Extension Term shall be on all of the terms and conditions of the Lease (as amended hereby), except that, from and after the Extension Commencement Date:

(i) fixed rent for the entire Demised Premises shall be payable at the times and in the manner set forth in the Lease, as follows:

(A) for the period commencing on the Extension Commencement Date and ending on the day immediately preceding the 6th anniversary of the Extension Commencement Date at the rate of \$5,408,000.00 per annum payable in equal monthly installments of \$450,666.67; and

(B) for the period commencing on the 6th anniversary of the Extension Commencement Date and ending on the Expiration Date \$5,699,200.00 per annum, payable in equal monthly installments of \$474,933.33.

(ii) Notwithstanding anything to the contrary contained in this Amendment, provided Tenant is not then in default under the Lease beyond the expiration of any applicable notice and cure period, Tenant shall be entitled to receive a credit in the amount of \$5,408,000.00, which credit shall be applied against the first monthly installment of fixed rent due and payable on the Extension Commencement Date and each succeeding monthly installment of fixed rent due and payable until the entire credit has been so applied. At Landlord's option, Landlord may pay to Tenant, no later than the first day of any calendar month in respect of which Tenant would otherwise be entitled to a credit against fixed rent under the preceding sentence, an amount equal to the credit to which Tenant would have otherwise been entitled for such month, and in such event Tenant shall not receive any credit against fixed rent for such calendar month under the preceding sentence and shall be obligated to pay in full the installment of fixed rent due for such month.

(iii) Tenant shall pay Tenant's Share of Taxes in accordance with the provisions of Article 4 of the Lease, except that "Real Estate Tax Base" shall mean the Real Estate Taxes for the Tax Year commencing on July 1, 2017 and ending on June 30, 2018.

(iv) Tenant shall pay Tenant's Share of Operating Expenses pursuant to the provisions of Article 4 of the Lease, except that "Base Year" shall mean calendar year 2017.

(v) Landlord shall not be required to perform any work, to pay any amount, to install any fixtures or equipment or to render any services to make the Building or the Demised Premises ready or suitable for Tenant's use or occupancy, and Tenant shall accept the Demised Premises in its "as is" condition on the Extension Commencement Date. For the avoidance of doubt, nothing contained in this Section 2(b)(v) shall limit or otherwise modify any of Landlord's repair and/or maintenance obligations under the Lease.

3. Extension Work Allowance. (a) During the period commencing on the Extension Commencement Date and continuing through the first anniversary of the Extension Commencement Date, Landlord shall reimburse Tenant for the cost of Initial Tenant Extension Work in an amount equal to the lesser of (i) \$2,080,000.00 (the "Extension Work Allowance") and (ii) the actual cost of Initial Tenant Extension Work, upon the following terms and conditions:

(A) The Extension Work Allowance shall be payable to Tenant (or to Tenant's general contractor or construction manager, as directed by Tenant) in installments as Initial Tenant Extension Work progresses, but in no event more frequently than monthly. Installments of the Extension Work Allowance shall be payable by Landlord within 30 days following Tenant's satisfaction of each of the conditions required for disbursement set forth in this Section.

(B) Prior to the payment of any installment, Tenant shall deliver to Landlord a request for disbursement which shall be accompanied by (1) paid invoices (or invoices if Tenant shall be directing Landlord to pay Tenant's general contractor or construction manager) for the Initial Tenant Extension Work performed or incurred since the last disbursement of the Extension Work Allowance, (2) a certificate signed by Tenant's architect and an officer of Tenant certifying that the Initial Tenant Extension Work and services represented by the aforesaid invoices have been satisfactorily completed in accordance with the plans and specifications therefor approved by Landlord and have not been the subject of a prior disbursement of the Extension Work Allowance, and (3) lien waivers by architects, contractors, subcontractors and all materialmen for all such work and services. Each installment payment of the Extension Work Allowance shall be limited to an amount equal to the amount requested by Tenant pursuant to clause (1) above, multiplied by a fraction, the numerator of which is the amount of the Extension Work Allowance, and the denominator of which is the total contract price (or, if there is no specified or fixed contract price for the Initial Tenant Extension Work, then a reasonable estimate thereof in the opinion of Tenant's architect, construction manager or general contractor) for the performance of all of the Initial Tenant Extension Work shown on all plans and specifications approved by Landlord. In addition, Landlord shall be permitted to retain from each disbursement an amount equal to 10% of the amount requested to be disbursed by Tenant. The aggregate amount of the retainages shall be paid by Landlord to Tenant upon the completion of all Initial Tenant Extension Work and upon receipt from Tenant of (A) a certificate signed by Tenant's architect and an officer of Tenant certifying that all of the Initial Tenant Extension Work has been satisfactorily completed in accordance with the plans and specifications therefor approved by Landlord, (B) all Building Department sign-offs and inspection certificates and any permits required to be issued by the Building Department or any other governmental entities having jurisdiction thereover, and (C) a general release from all contractors and subcontractors performing the Initial Tenant Extension Work releasing Landlord and Tenant from all liability for any of the Initial Tenant Extension Work.

(b) "<u>Initial Tenant Extension Work</u>" means the installation of fixtures, improvements and appurtenances attached to or built into the Demised Premises and/or refurbishment of the Demised Premises in accordance with <u>Article 12</u> of the Lease, and shall not include movable partitions, business and trade fixtures, machinery, equipment, furniture,

furnishings and other articles of personal property, whether such work is performed prior to or after the Extension Commencement Date.

(c) The right to receive reimbursement for the cost of Initial Tenant Extension Work as set forth in this Section shall be for the exclusive benefit of Tenant, it being the express intent of the parties hereto that in no event shall such right be conferred upon or for the benefit of any third party, including, without limitation, any contractor, subcontractor, materialman, laborer, architect, engineer, attorney or any other person, firm or entity. Without in any way limiting the provisions of <u>Article 20</u> of the Lease, Tenant shall indemnify and hold harmless Landlord and its agents from and against any and all liability, damages, claims, costs or expenses arising out of or relating to Landlord's payment of any installment of the Extension Work Allowance directly to Tenant's general contractor or construction manager, together with all costs, expenses and liabilities incurred in or in connection with each such claim or action or proceeding brought thereon, including, without limitation, all reasonable attorneys' fees and expenses.

(d) Notwithstanding anything to the contrary contained in this Section, in no event shall more than \$312,000.00 of the Extension Work Allowance be made available to Tenant for soft costs of construction (including, without limitation, filing and permit fees and expenses, architecture, engineering and other consulting fees and expenses and moving expenses).

(e) If any portion of the Extension Work Allowance remains after the 1st anniversary of the Extension Commencement Date, such remaining portion (*i.e.*, any portion of the Extension Work Allowance for which Tenant has not timely and properly submitted a request for disbursement as set forth in this Section 3 on or before the first anniversary of the Extension Commencement Date) shall be retained by and belong to Landlord; provided, however, if Tenant is not then in default under the Lease (as amended hereby) beyond any applicable notice and cure period, Tenant shall be entitled to apply up to \$1,040,000.00 of such remaining portion of the Extension Work Allowance as a credit toward fixed rent, which credit shall be applied against the first monthly installment of fixed rent due and payable on the 1st anniversary of the Extension Commencement Date and each succeeding monthly installment of fixed rent due and payable until the entire credit has been so applied. At Landlord's option, Landlord may pay to Tenant, no later than the first day of any calendar month in respect of which Tenant would otherwise be entitled to a credit against fixed rent under the preceding sentence, an amount equal to the credit to which Tenant would have otherwise been entitled for such month, and in such event Tenant shall not receive any credit against fixed rent due for such month.

(f) During the Initial Tenant Extension Work, Landlord shall provide Tenant with not more than 40 hours of overtime use of the freight elevator at no charge, which use shall be in four (4) hour increments.

4. <u>Additional Lease Modifications</u>. Effective as of the date of this Amendment, all notices, consents, demands and other communications to Landlord shall be addressed to RXR 1330 Owner LLC, 1330 Avenue of the Americas, New York, New York 10019, Attention:

Building Management, with a copy to (A) RXR Realty, 625 RXR Plaza, Uniondale, New York 11556, Attention: Jason Barnett, Esq., Office of General Counsel and (B) RXR Realty, 1330 Avenue of the Americas, New York, New York 10019, Attention: William Elder.

5. Security Deposit. Landlord is currently in possession of a Letter of Credit in the amount of \$505,667.00 held as a security deposit. Simultaneously with the execution of this Amendment, Tenant shall deliver to Landlord an amendment to the Letter of Credit in a form acceptable to Landlord extending the term of the Letter of Credit to an expiration date not earlier than 60 days after the Expiration Date (as extended by this Amendment). Provided that on the Reduction Date (i) Tenant is not then in default under the Lease and (ii) Landlord has not theretofore drawn on the Letter of Credit by reason of any default on the part of Tenant, Tenant shall be entitled to a reduction in the amount of the Letter of Credit of \$252,833.50 (the "Reduction Amount") on 5th anniversary of the Extension Commencement Date (the "Reduction Date"). In no event shall the Letter of Credit be reduced to less than \$252,833.50. Tenant shall deliver to Landlord an amendment to the Letter of Credit (the form and substance of such amendment to be reasonably satisfactory to Landlord), reducing the amount of the Letter of Credit by the Reduction Amount, and Landlord shall execute the amendment and such other documents as are reasonably necessary to reduce the amount of the Letter of Credit in accordance with the terms hereof.

6. <u>Landlord Access and Service Interruption</u>.

(a) Access. In connection with Landlord's access to the Demised Premises, Landlord shall use reasonable efforts to minimize interference with the operation of Tenant's business within the Demised Premises and to exercise due care in entering and exiting the Demised Premises. Except during the performance of any work by Landlord in any portion of the Demised Premises, Landlord shall not store materials and equipment in the Demised Premises. During such work, (i) Landlord may store same only in the portion of the Demised Premises where such work is being performed and in a manner intended to minimize any interference with Tenant's access, use and occupancy of the Demised Premises and any adverse effect upon the appearance of the Demised Premises and (ii) Landlord shall clean all work areas at the end of each day or block off such work areas in a manner that does not unreasonably interfere with Tenant's ordinary conduct of business in the Demised Premises.

(b) <u>Service Interruption</u>. In any instance in which a Substantial Portion of the Demised Premises is Untenantable solely by reason of (x) the failure of Landlord to perform any of Landlord's maintenance and repair obligations in accordance with the provisions of the Lease or (y) the interruption, curtailment or suspension of any of Landlord's services set forth in Articles 16 and 17 of the Lease without the fault or neglect of Tenant or any persons claiming through or under Tenant, and such period of Untenantability shall continue for 6 consecutive Business Days after Tenant shall have notified Landlord of such Untenantability, and provided Tenant is not then in default under this Lease beyond any applicable notice and grace period, then for the period commencing on the 7th Business Day after Tenant's giving notice to Landlord that such Substantial Portion of the Demised Premises is so Untenantable until such Substantial Portion of the Demised Premises is no longer Untenantable, fixed rent shall be appropriately abated with respect only to such Substantial Portion. The abatement set forth in this Section shall not apply during the occurrence of Force Majeure. "Untenantable" means that

Tenant shall be unable to use, and shall not be using, the Demised Premises or the applicable portion thereof for the conduct of Tenant's business in the manner in which such business is ordinarily conducted in such portion of the Demised Premises. "Substantial Portion" shall mean any portion of the Demised Premises consisting of 5,000 or more contiguous rentable square feet. "Force Majeure" shall mean any delays resulting from any causes beyond the reasonable control of Landlord, including governmental regulation, governmental restriction, strike, accident, labor dispute, riot, insurrection, terrorism, emergency, inability to obtain materials, acts of God or of a public enemy, acts of the United States of America, fires or other casualties, floods, epidemics, quarantine restrictions, freight embargoes, unusually severe weather, delays of subcontractors or suppliers at any tier arising from unforeseeable causes beyond the control and without the fault or negligence of Landlord and other like circumstances.

7. <u>Renewal Option</u>. Article 42-Renewal Option of the Lease is hereby deleted in its entirety and the following inserted in place thereof:

ARTICLE 42

RENEWAL OPTION

- 42.01. <u>Renewal Right</u>. (a) Provided that on the date Tenant exercises the Renewal Option and at the commencement of the Renewal Term (i) the Lease shall not have been terminated, (ii) Tenant shall not be in default under the Lease and (iii) Tenant shall occupy at least 50% of the Demised Premises, Tenant shall have the option (the "<u>Renewal Option</u>") to extend the term of the Lease for an additional 5 year period (the "<u>Renewal Term</u>"), to commence on the date immediately following the Expiration Date.
- (b) The Renewal Option shall be exercised with respect to the entire Demised Premises only and shall be exercisable by Tenant giving notice to Landlord (the "Renewal Notice") at least 18 months before the Expiration Date. Time is of the essence with respect to the giving of the Renewal Notice.
- 42.02. Renewal Rent and Other Terms. (a) The Renewal Term shall be upon all of the terms and conditions set forth in the Lease, except that (i) the fixed rent shall be as determined pursuant to the further provisions of this Section 42.02; (ii) Tenant shall accept the Demised Premises in its "as is" condition at the commencement of the Renewal Term, and Landlord shall not be required to perform any work, to pay any amount or to render any services to make the Demised Premises ready for Tenant's use and occupancy or to provide any abatement of fixed rent or additional rent, in each case with respect to the Renewal Term; (iii) Tenant shall have no option to renew the Lease beyond the expiration of the Renewal Term; and (iv) the Real Estate Tax Base shall be the Real Estate Taxes for the Tax Year ending immediately before the commencement of the Renewal Term and the Base Year shall be the Operation Year ending immediately before the commencement of the Renewal Term.

(b) The annual fixed rent for the Demised Premises for the Renewal Term shall be Fair Market Rent. "Fair Market Rent" means the fixed annual rent that a willing lessee would pay and a willing lessor would accept for the Demised Premises during the Renewal Term, each party acting prudently and under no compulsion to lease, and taking into account all relevant factors.

(c) If Tenant timely exercises the Renewal Option, Landlord shall notify Tenant (the "Rent Notice") at least 120 days before the Expiration Date (as extended by this Amendment) of Landlord's determination of the Fair Market Rent ("Landlord's Initial Determination"). If Landlord's Initial Determination exceeds the aggregate of (the "Annual Rent") (A) the fixed rent payable by Tenant for the 12 month period ending on the Expiration Date, (B) Tenant's Share of Taxes payable with respect to the Tax Year ending immediately before the commencement of the Renewal Term and (C) Tenant's Share of Operating Expenses payable with respect to the Operation Year ending immediately before the commencement of the Renewal Term, then Tenant shall notify Landlord ("Tenant's Notice"), within 20 days after Tenant's receipt of the Rent Notice, whether Tenant accepts or disputes Landlord's Initial Determination, and if Tenant disputes Landlord's Initial Determination, Tenant's Notice shall set forth Tenant's determination of the Fair Market Rent, which shall not be less than the Annual Rent ("Tenant's Initial Determination"). If Tenant fails to give Tenant's Notice within such 20 day period, or if Tenant gives Tenant's Notice within such 20 day period but fails to set forth therein Tenant's Initial Determination, then Tenant shall be deemed to have accepted Landlord's Initial Determination.

(d) (i) If Tenant timely disputes Landlord's Initial Determination and Landlord and Tenant fail to agree as to the Fair Market Rent within 20 days after the giving of Tenant's Notice, then the Fair Market Rent shall be determined by arbitration in the City of New York, as set forth in this Section 42.02(d). Tenant shall initiate the arbitration process by giving notice to that effect to Landlord within 20 days after the giving of Tenant's Notice, which notice shall include the name and address of Tenant's designated arbitrator. If Tenant fails to give such notice within such 20 day period, then Tenant shall be deemed to have accepted Landlord's Initial Determination. Within 30 days after the designation of Tenant's arbitrator, Landlord shall give notice to Tenant of the name and address of Landlord's designated arbitrator. If Landlord shall fail timely to appoint an arbitrator, then Tenant may request the AAA to appoint an arbitrator on Landlord's behalf. Such two arbitrators shall have 30 days to appoint a third arbitrator who shall be impartial. If such arbitrators fail to do so, then either Landlord or Tenant may request the AAA to appoint an arbitrator who shall be impartial within 30 days after such request and both parties shall be bound by any appointment so made within such 30 day period. If no such third arbitrator shall have been appointed within such 30 day period, either Landlord or Tenant may apply to the Supreme Court, New York County to make such appointment. The third arbitrator only shall subscribe and swear to an oath fairly and impartially to determine such dispute.

(ii) Within 7 days after the appointment of the third arbitrator, the three arbitrators will meet (the "<u>Initial Meeting</u>") and set a hearing date for the arbitration. The hearing shall not exceed two days and shall be scheduled to be held within 60 days after the meeting of the three arbitrators. At the Initial Meeting, Landlord and Tenant may each submit a revised Fair Market Rent determination (each, a "<u>Final Determination</u>"); <u>provided</u>, that

Landlord's Final Determination may not be greater than Landlord's Initial Determination, and Tenant's Final Determination may not be lower than Tenant's Initial Determination. If either party shall fail so to submit a Final Determination, then Landlord's Initial Determination or Tenant's Initial Determination, as applicable, shall constitute such party's Final Determination.

(iii) There shall be no discovery in the arbitration. However, on reasonable notice to the other party, Tenant may inspect any portion of the Building relevant to its claims, and Landlord may inspect any portion of the space occupied by Tenant on the floors in issue. Thirty days prior to the scheduled hearing, the parties shall exchange opening written expert reports and opening written pre-hearing statements. Opening written pre-hearing statements shall not exceed 20 pages in length. Two weeks prior to the hearing, the parties may exchange rebuttal written expert reports and rebuttal written pre-hearing statements. Rebuttal written pre-hearing statements shall not exceed 10 pages in length. Ten days prior to the hearing, the parties shall exchange written witness lists, including a brief statement as to the subject matter to be covered in the witnesses' testimony. One week prior to the hearing, the parties shall exchange all documents which they intend to offer at the hearing. Other than rebuttal witnesses, only the witnesses listed on the witness lists shall be allowed to testify at the hearings. Closing arguments shall be heard immediately following conclusion of all testimony. The proceedings shall be recorded by stenographic means. Each party may present live witnesses and offer exhibits, and all witnesses shall be subject to cross-examination. The arbitrators shall conduct the two day hearing so as to provide each party with sufficient time to present its case, both on direct and on rebuttal, and permit each party appropriate time for cross examination; provided, that the arbitrators shall not extend the hearing beyond two days. Each party may, during its direct case, present evidence in support of its position and in opposition to the position of the opposing party.

(iv) The third arbitrator shall make a determination of the Fair Market Rent by selecting either the amount set forth in Landlord's Final Determination or the amount set forth in Tenant's Final Determination, whichever the third arbitrator determines is closest to Fair Market Rent for the Demised Premises. The third arbitrator may not select any other amount as the Fair Market Rent, provided that in no event shall the rent be less than the Annual Rent. The fees and expenses of any arbitration pursuant to this Section 42.02(d) shall be borne by the parties equally, but each party shall bear the expense of its own arbitrator, attorneys and experts and the additional expenses of presenting its own proof. The arbitrators shall not have the power to add to, modify or change any of the provisions of the Lease. Each arbitrator shall be a licensed real estate broker having at least 15 years of experience in leasing of first class office buildings in Manhattan. After a determination has been made of the Fair Market Rent, the parties shall execute and deliver an instrument setting forth the Fair Market Rent, but the failure to so execute and deliver any such instrument shall not effect the determination of Fair Market Rent.

(e) If Tenant disputes Landlord's Initial Determination and if the final determination of Fair Market Rent shall not be made on or before the first day of the Renewal Term, then, pending such final determination, Tenant shall pay, as fixed rent for the Renewal Term, an amount equal to Landlord's Final Determination. If, based upon the final determination of the Fair Market Rent, the fixed rent payments made by Tenant for such portion of the Renewal Term were greater than Fair Market Rent payable for the Renewal Term, Landlord shall credit the amount of such excess against future installments of fixed rent and/or additional rent payable by Tenant.

8. <u>Offer Space Option</u>. Article 43-Offer Space Option of the Lease is hereby deleted in its entirety and the following inserted in place thereof:

ARTICLE 43

OFFER SPACE OPTION

43.01 As used herein:

"Available" means, as to any space, that such space is vacant and free of any present or future possessory right now or hereafter existing in favor of any third party; provided, that any space that is vacant on the date of this Lease shall not be deemed Available unless and until such space is first leased to another tenant and then again becomes Available. Anything to the contrary contained herein notwithstanding, Tenant's rights of first offer pursuant to this Article 43 and/or Article 45 are subordinate to (x) any right of offer, right of first refusal, expansion right or similar right or option in favor of any third party existing as of the date of this Lease and (y) Landlord's right to renew or extend the term of any lease to another tenant, whether or not pursuant to an option or right set forth in such other tenant's lease.

"Offer Period" means the period commencing on the Extension Commencement Date to and including the date that is 5 years prior to the Expiration Date.

"Offer Space" means the space on the entire 35th floor of the Building and/or the portion of the 36th floor of the Building substantially as shown hatched on the floor plan annexed as Exhibit C attached hereto.

43.02 Provided (i) this Lease shall not have been terminated, (ii) Tenant shall not be in default under this Lease, and (iii) Tenant shall occupy at least 75% of the Demised Premises, if at any time during the Offer Period, Offer Space either becomes, or Landlord reasonably anticipates that within the next 12 months (but not later than the last day of the Offer Period) such Offer Space will become, Available, Landlord shall give to Tenant notice (an "Offer Notice") thereof, specifying (A) Landlord's determination of the Fair Offer Rent for such Offer Space, (B) the date or estimated date that such Offer Space has or shall become Available and (C) such other matters as Landlord may deem appropriate for such Offer Notice. "Fair Offer Rent" means the fixed annual rent that a willing lessee would pay and a willing lessor would accept for such Offer Space, each party acting prudently and under no compulsion to lease, and taking into account all relevant factors.

43.03 Provided that on the date that Tenant exercises the Offer Space Option and on the Offer Space Inclusion Date (i) this Lease shall not have been terminated, (ii) Tenant shall not be in default under this Lease, and (iii) Tenant shall occupy at least 75% of the Demised Premises, Tenant shall have the option (the "Offer Space Option"), exercisable by notice (an "Acceptance Notice") given to Landlord on or before the date that is 15 days after the giving of the Offer Notice (time being of the essence) to include such Offer Space in the Demised Premises. Tenant shall notify Landlord in the Acceptance Notice whether Tenant accepts or disputes Landlord's determination of the Fair Offer Rent, and if Tenant disputes Landlord's determination of the Fair Offer Rent, the Acceptance Notice shall set forth Tenant's determination thereof. If Tenant fails timely to object to Landlord's determination in the Acceptance Notice and to set forth Tenant's determination, then Tenant shall be deemed to have accepted Landlord's determination.

43.04 If Tenant timely delivers the Acceptance Notice, then, on the date on which Landlord delivers vacant possession of the applicable Offer Space to Tenant (the "Offer Space Inclusion Date"), such Offer Space shall become part of the Demised Premises, upon all of the terms and conditions set forth in this Lease, except (i) fixed rent shall be increased by the Fair Offer Rent, (ii) Tenant's Share of Taxes and Tenant's Share of Operating Expenses shall be increased proportionately, (iii) Landlord shall not be required to perform any work, to pay any tenant improvement allowance or any other amount, or to render any services to make the Building or such Offer Space ready for Tenant's use or occupancy or to provide any abatement of fixed rent or additional rent, and Tenant shall accept such Offer Space in its "as is" condition on the Offer Space Inclusion Date and (iv) as may be otherwise set forth in the Offer Notice.

43.05 If in the Acceptance Notice Tenant disputes Landlord's determination of Fair Offer Rent, and Landlord and Tenant fail to agree as to the amount thereof within 20 days after the giving of the Acceptance Notice, then the dispute shall be resolved by arbitration in the same manner regarding Fair Market Rent pursuant to Section 42.02(d); provided, that all references in said Section 42.02(d) to "Fair Market Rent" shall be deemed to refer to "Fair Offer Rent." If the dispute shall not have been resolved on or before the Offer Space Inclusion Date, then pending such resolution, Tenant shall pay as annual fixed rent for the Offer Space the Fair Offer Rent as determined by Landlord. Within 20 days after the final determination of Fair Offer Rent, an adjustment, if any, required to correct the amounts previously paid on account thereof shall be made by the appropriate party.

43.06 If Landlord is unable to deliver possession of the applicable Offer Space to Tenant for any reason on or before the date on which Landlord anticipates that such Offer Space shall be Available as set forth in the Offer Notice, the Offer Space Inclusion Date with respect to such Offer Space shall be the date on which Landlord is able to so deliver possession and Landlord shall have no liability to Tenant therefor and this Lease shall not in any way be impaired. This Section 43.06 constitutes "an express provision to the contrary" within the meaning of Section 223(a) of the New York Real Property Law and any other law of like import now or hereafter in effect.

- 43.07 If Tenant fails timely to give an Acceptance Notice, then (i) Landlord may enter into one or more leases of the applicable Offer Space with third parties on such terms and conditions as Landlord shall determine, the Offer Space Option shall be null and void with respect to such Offer Space and of no further force and effect and Landlord shall have no further obligation to offer such Offer Space to Tenant, and (ii) Tenant shall, upon demand by Landlord, execute an instrument confirming Tenant's waiver of, and extinguishing, the Offer Space Option with respect to such Offer Space, but the failure by Tenant to execute any such instrument shall not affect the provisions of clause (i) above,
- 43.08 Promptly after the occurrence of the Offer Space Inclusion Date, Landlord and Tenant shall confirm the occurrence thereof and the inclusion of the applicable Offer Space in the Demised Premises by executing an instrument reasonably satisfactory to Landlord and Tenant; <u>provided</u>, that failure by Landlord or Tenant to execute such instrument shall not affect the inclusion of such Offer Space in the Demised Premises in accordance with this <u>Section 43.08</u>.
- 43.09 Anything in this Lease to the contrary notwithstanding, the provisions of this Article 43 granting to Tenant the Offer Space Option shall be null and void and of no force or effect if (i) the Named Tenant is no longer the Tenant under this Lease, (ii) the Named Tenant at any time fails to occupy at least 75% of the Demised Premises or (iii) the Named Tenant shall at any time be in default under this Lease beyond any applicable period of grace. The "Named Tenant" means Silvercrest Asset Management Group LLC or an Affiliate; provided, at the time the Lease is assigned to such Affiliate in accordance with the terms of the Lease such Affiliate's net worth is at least equal to Silvercrest Asset Management Group LLC.
 - 9. Skyline Signage Option. The following is hereby inserted as Article 45 of the Lease:

ARTICLE 45

SKYLINE SIGNAGE OPTION

45.01 As used herein:

"Signage Offer Period" means the period commencing on the execution of this Amendment to and including the date that is 5 years prior to the Expiration Date.

"Signage Offer Space" means the entire skyline signage area substantially as shown on Exhibit A attached hereto.

45.02 Provided (i) this Lease shall not have been terminated, (ii) Tenant shall not be in default under this Lease, and (iii) Tenant shall occupy (and shall continue to occupy) at least 25% of the Demised Premises, if at any time during the Signage Offer Period, Signage Offer Space either becomes, or Landlord reasonably anticipates that within the next 12 months (but not later than the last day of the Signage Offer Period) the Signage Offer Space will become Available, Landlord shall give to Tenant notice (a "Signage Offer Notice") thereof, specifying (A) Landlord's determination of the Signage Fair Offer Rent for such Signage Offer Space, (B) the date or estimated date that the Signage Offer Space has or shall become Available and (C)

such other matters as Landlord may deem appropriate for such Signage Offer Notice. "Signage Fair Offer Rent" means the fixed annual rent that a willing lessee would pay and a willing lessor would accept for such Signage Offer Space, each party acting prudently and under no compulsion to lease, and taking into account all relevant factors; provided, however, the fixed rent payable by Tenant under the Lease (as amended by this Amendment) for the Demised Premises shall not be a relevant factor in any determination of Signage Fair Offer Rent.

45.03 Provided that on the date that Tenant exercises the Signage Offer Space Option and on the Signage Offer Space Inclusion Date (i) this Lease shall not have been terminated, (ii) Tenant shall not be in default under this Lease, and (iii) Tenant shall occupy at least 25% of the Demised Premises, Tenant shall have the option (the "Signage Offer Space Option"), exercisable by notice (an "Signage Acceptance Notice") given to Landlord on or before the date that is 15 days after the giving of the Signage Offer Notice (time being of the essence) to include the entire Signage Offer Space in the Demised Premises. Tenant shall notify Landlord in the Signage Acceptance Notice whether Tenant accepts or disputes Landlord's determination of the Signage Fair Offer Rent, and if Tenant disputes Landlord's determination of the Signage Fair Offer Rent, the Signage Acceptance Notice shall set forth Tenant's determination thereof. If Tenant fails timely to object to Landlord's determination in the Signage Acceptance Notice and to set forth Tenant's determination, then Tenant shall be deemed to have accepted Landlord's determination.

45.04 If Tenant timely delivers the Signage Acceptance Notice, then, on the date on which Landlord delivers vacant possession of the Signage Offer Space to Tenant (the "Signage Offer Space Inclusion Date"), the entire Signage Offer Space shall become part of the Demised Premises, upon all of the terms and conditions set forth in this Lease, except (i) fixed rent shall be increased by the Signage Fair Offer Rent, (ii) Tenant shall have no obligation to pay Tenant's Share of Taxes and Tenant's Share of Operating Expenses with respect to the Signage Offer Space, (iii) Landlord shall not be required to perform any work, to pay any tenant improvement allowance or any other amount, or to render any services to make the Building or the Signage Offer Space ready for Tenant's use or occupancy or to provide any abatement of fixed rent or additional rent, and Tenant shall accept the Signage Offer Space in its "as is" condition on the Signage Offer Space Inclusion Date and (iv) as may be otherwise set forth in the Signage Offer Notice.

45.05 If in the Signage Acceptance Notice Tenant disputes Landlord's determination of Signage Fair Offer Rent, and Landlord and Tenant fail to agree as to the amount thereof within 20 days after the giving of the Signage Acceptance Notice, then the dispute shall be resolved by arbitration in the same manner regarding Fair Market Rent pursuant to Section 42.02(d); provided, that all references in said Section 42.02(d) to "Fair Market Rent" shall be deemed to refer to "Signage Fair Offer Rent." If the dispute shall not have been resolved on or before the Signage Offer Space Inclusion Date, then pending such resolution, Tenant shall pay as annual fixed rent for the Signage Offer Space the Signage Fair Offer Rent as determined by Landlord. Within 20 days after the final determination of Signage Fair Offer Rent, an adjustment, if any, required to correct the amounts previously paid on account thereof shall be made by the appropriate party.

45.06 If Landlord is unable to deliver possession of the Signage Offer Space to Tenant for any reason on or before the date on which Landlord anticipates that the Signage Offer Space shall be Available as set forth in the Signage Offer Notice, the Signage Offer Space Inclusion Date with respect to the Signage Offer Space shall be the date on which Landlord is able to so deliver possession and Landlord shall have no liability to Tenant therefor and this Lease shall not in any way be impaired. This <u>Section 45.06</u> constitutes "an express provision to the contrary" within the meaning of Section 223(a) of the New York Real Property Law and any other law of like import now or hereafter in effect.

45.07 If Tenant fails timely to give a Signage Acceptance Notice, then (i) Landlord may enter into one or more leases of the Signage Offer Space with third parties on such terms and conditions as Landlord shall determine, the Signage Offer Space Option shall be null and void and of no further force and effect and Landlord shall have no further obligation to offer the Signage Offer Space to Tenant, and (ii) Tenant shall, upon demand by Landlord, execute an instrument confirming Tenant's waiver of, and extinguishing, the Signage Offer Space Option, but the failure by Tenant to execute any such instrument shall not affect the provisions of clause (i) above.

45.08 Promptly after the occurrence of the Signage Offer Space Inclusion Date, Landlord and Tenant shall confirm the occurrence thereof and the inclusion of the entire Signage Offer Space in the Demised Premises by executing an instrument reasonably satisfactory to Landlord and Tenant; <u>provided</u>, that failure by Landlord or Tenant to execute such instrument shall not affect the inclusion of the entire Signage Offer Space in the Demised Premises in accordance with this Section 45.08.

45.09 Anything in this Lease to the contrary notwithstanding, if (i) the Named Tenant is no longer the Tenant under this Lease, (ii) the Named Tenant at any time fails to occupy at least 25% of the Demised Premises or (iii) the Named Tenant shall at any time be in default under this Lease beyond any applicable period of grace, then (A) the provisions of this Article 45 granting to Tenant the Signage Offer Space Option shall be null and void and of no force or effect, (B) if Tenant has exercised the Signage Offer Space Option, Tenant's right to continue to lease the Signage Offer Space shall automatically terminate and (C) Tenant shall pay to Landlord a sum which, at the time of such termination, represents the then value of the excess, if any, of (1) the aggregate of the rental which, had the lease of the Signage Offer Space not been terminated, would have been payable hereunder by Tenant for the period commencing on the day following the date of such termination to and including the expiration date of Tenant's lease of the Signage Offer Space over (2) the aggregate fair rental value of the Signage Offer Space for the same period.

45.10 If, in Landlord's reasonable determination, the inclusion of Tenant's name or any other identifying mark of Tenant upon the Signage Offer Space is harmful to the reputation of the first-class character of the Building by reason of any action by Tenant or any occurrence associated with Tenant, Landlord shall have the right, exercised in Landlord's sole discretion, to terminate Tenant's rights to the Signage Offer Space and remove, at Landlord's cost and expense, any signage theretofore erected in the Signage Offer Space.

- 45.11 Tenant's installation of any signage or other improvements in the Signage Offer Space shall be performed in accordance with the provisions of Article 12 of the Lease. All Tenant signage located in the Signage Offer Space shall be installed by Tenant, at Tenant's expense, and shall be maintained by Tenant, at Tenant's expense, in good condition and repair. Tenant shall obtain and pay for all required permits and licenses relating to the installation of any signage or other improvements in the Signage Offer Space. Copies of all such permits and licenses shall be delivered to Landlord prior to installation of the sign to which such permits and licenses relate. All signage or other improvements in the Signage Offer Space shall be first-class, in compliance with all applicable Laws and in good taste so as not to detract from the general appearance of the Building. If Landlord shall deem it necessary to temporarily remove any signage or other improvements in the Signage Offer Space in order to make repairs, alterations or improvements in or upon the Premises, Landlord shall have the right to do so. On the expiration or sooner termination of the Lease, Tenant shall (i) promptly remove all signage or other improvements in the Signage Offer Space installed or displayed by Tenant, and (ii) promptly repair in a good and workmanlike manner in conformity with all Laws and all applicable provisions of this Lease, all damage to the Building caused by such removal.
- 10. <u>Signage</u>. (a) Tenant shall have the right, from and after the date on which this Amendment is fully executed and delivered (but subject to applicable Laws and the provisions of <u>Section 10(b)</u> below), to place one sign identifying one name of Tenant (i.e., Silvercrest Asset Management Group LLC) in the location shown on <u>Exhibit B</u> annexed hereto (the "<u>Elevator Sign</u>"). The Elevator Sign shall be subject to Landlord's approval (including, without limitation, as to size, color and materials), which approval Landlord shall not unreasonably withhold. Tenant, at Tenant's expense, shall be responsible for supplying, repairing and replacing the Elevator Sign. Subject to Landlord's reasonable approval of full plans and specifications for the Elevator Sign, the Elevator Sign shown on <u>Exhibit B</u> is hereby approved by Landlord with respect to the location, approximate size and general aesthetic appearance of the Elevator Sign. Landlord, at Tenant's expense, shall install and maintain the Elevator Sign. "<u>Laws</u>" means all laws, ordinances, rules, orders and regulations (present, future, ordinary, extraordinary, foreseen or unforeseen) of any governmental, public or quasi-public authority and of the New York Board of Fire Underwriters and any other entity performing similar functions at any time duly in force.
- (b) Anything contained herein to the contrary notwithstanding, Tenant's right to the Elevator Sign shall be null and void and of no further force or effect and Landlord shall have the right at any time to remove the Elevator Sign, at Tenant's expense, if (i) Tenant is in default under this Lease beyond applicable notice and grace periods, (ii) the Named Tenant is no longer the Tenant under this Lease, (iii) the Premises shall consist of less than 41,600 rentable square feet, (iv) the Named Tenant at any time fails to occupy at least 85% of the Demised Premises or (v) the Lease term shall expire or terminate.
- (c) If Landlord shall deem it necessary (in the exercise of reasonable and prudent business judgment) to remove the Elevator Sign in order to paint or to make repairs, alterations or improvements, Landlord shall have the right to do so at Landlord's expense, and shall reinstall such sign when the work performed by Landlord is completed; <u>provided</u>, that Landlord shall use reasonable efforts to minimize the amount of time that the Elevator Sign is not in place and shall repair any damage to the Elevator Sign resulting from such removal and reinstallation; <u>provided</u>, <u>further</u>, if Landlord reasonably estimates that the Elevator Sign will be

removed for more than 30 days or for more than 30 days in the aggregate during any consecutive 90 day period, Landlord shall provide a substitute sign of like size and of equal or greater prominence during the period that the Elevator Sign is removed. On the expiration or sooner termination of the Lease term, Tenant shall (i) promptly remove the Elevator Sign and (ii) promptly repair in a good and workmanlike manner in conformity with Laws and all applicable provisions of the Lease, all damage to the Building caused by such removal.

- (d) If, in Landlord's reasonable determination, the existence of the Elevator Sign bearing Tenant's name or any other identifying mark of Tenant is harmful to the reputation of the first-class character of the Building by reason of any action by Tenant or any occurrence associated with Tenant, Landlord shall have the right, exercised in Landlord's sole discretion, to terminate Tenant's rights to the Elevator Sign and remove the Elevator Sign at Landlord's cost and expense.
- 11. <u>Brokers</u>. Each party represents to the other that such party has dealt with no broker in connection with this Amendment or the Building (other than Cushman & Wakefield, Inc. (representing Tenant) and RXR Property Management LLC (representing Landlord) (together, the "<u>Broker</u>")), and each party shall indemnify and hold the other harmless from and against all loss, cost, liability and expense (including, without limitation, reasonable attorneys' fees and disbursements) arising out of any claim for a commission or other compensation by any broker (other than the Broker) who alleges that it has dealt with the indemnifying party in connection with this Amendment or the Building. Landlord shall pay any brokerage commission or other compensation that may be due to the Broker pursuant to a separate agreement.
- 12. <u>Letter of Credit</u>. Not later than 30 days after this Amendment is fully executed and delivered, Tenant shall deliver to Landlord a new Letter of Credit in the Letter of Credit Amount with a revised expiration date of November 30, 2028 and otherwise satisfying the requirements set forth in Article 36 of the Lease.
- 13. <u>REIT</u>. (a) Neither Tenant nor any direct or indirect subtenant of Tenant shall enter into any lease, sublease, license, concession or other agreement for use, occupancy or utilization of space in the Demised Premises which provides for a rental or payment for such use, occupancy or utilization based in whole or in part on the net income or profits derived by any person from the property leased, occupied or utilized, or which would require the payment of any consideration which would not fall within the definitions of "rents from real property" as that term is defined in Section 856(d) of the Internal Revenue Code of 1986, as amended (the "<u>Code</u>").
- (b) Tenant acknowledges that Landlord and/or certain beneficial owners of Landlord may from time to time qualify as real estate investment trusts pursuant to Sections 856 et seq. of the Code or as entities described in Section 511(a)(2) of the Code, and that avoiding (i) the loss of such status, (ii) the receipt of any income derived under any provision of the Lease that does not constitute "rents from real property" (in the case of real estate investment trusts) or that constitutes "unrelated business taxable income" (in the case of entities described in Section 511(a)(2) of the Code), and (iii) the imposition of penalty or similar taxes (each, an "Adverse Event") is of material concern to Landlord and such beneficial owners and Tenant's agreement herein contained regarding the avoidance of an Adverse Event is a material inducement to

Landlord entering into the Lease. If the Lease or any provision thereof could, in the opinion of counsel to Landlord, result in or cause an Adverse Event, Tenant shall cooperate with Landlord in amending or modifying the Lease and shall at the request of Landlord execute and deliver such documents reasonably required to effect such amendment or modification. Any amendment or modification pursuant to this Section shall be structured so that the economic results to Landlord and Tenant shall be substantially similar to those set forth in the Lease without regard to such amendment or modification. Without limiting any of Landlord's other rights under the Lease, Landlord may waive the receipt of any amount payable to Landlord under the Lease, and such waiver shall constitute an amendment or modification of the Lease with respect to such payment.

14. <u>Condominium</u>. This Amendment, the Lease and all rights of Tenant hereunder are and shall be subject and subordinate in all respects to any condominium declaration and any other documents (collectively, the "<u>Declaration</u>") which are or shall be recorded in order to convert the Building to a condominium form of ownership in accordance with the provisions of Article 9-B of the Real Property Law, or any successor thereto, provided the Declaration does not include other terms which increase Tenant's obligations (in any material respect) or decrease Tenant's rights (in any material respect). If any such Declaration is to be recorded, Tenant, upon the request of Landlord, shall enter into an amendment of the Lease confirming such subordination and modifying the Lease in such respects as shall be necessary to conform to such condominiumization, including, without limitation, appropriate adjustments to Tenant's Share of Taxes and Tenant's Share of Operating Expenses and appropriate reductions in the Operating Expense Base and the Real Estate Tax Base; <u>provided</u>, that, such amendment shall not reduce Tenant's rights or increase Tenant's obligations under the Lease (in either case in any material respect) or increase Tenant's monetary obligations under the Lease.

15. Embargoed Person. Tenant represents that as of the date of this Amendment, and Tenant covenants that throughout the term of the Lease: (a) Tenant is not, and shall not be, an Embargoed Person, (b) none of the funds or other assets of Tenant are or shall constitute property of, or are or shall be beneficially owned, directly or indirectly, by any Embargoed Person; (c) no Embargoed Person shall have any interest of any nature whatsoever in Tenant, with the result that the investment in Tenant (whether directly or indirectly) is or would be blocked or prohibited by law or that the Lease and performance of the obligations hereunder are or would be blocked or in violation of law and (d) none of the funds of Tenant are, or shall be derived from, any activity with the result that the investment in Tenant (whether directly or indirectly) is or would be blocked or in violation of law or that the Lease and performance of the obligations hereunder are or would be in violation of law. "Embargoed Person" means a person, entity or government (i) identified on the Specially Designated Nationals and Blocked Persons List maintained by the United States Treasury Department Office of Foreign Assets Control and/or any similar list maintained pursuant to any authorizing statute, executive order or regulation and/or (ii) subject to trade restrictions under United States law, including, without limitation, the International Emergency Economic Powers Act, 50 U.S.C. § 1701 et seq., The Trading with the Enemy Act, 50 U.S.C. App. 1 et seq., and any Executive Orders or regulations promulgated under any such laws, with the result that the investment in Tenant (whether directly or indirectly), is or would be prohibited by law or the Lease is or would be in violation of law and/or (iii) subject to blocking, sanction or reporting under the USA Patriot Act, as amended; Executive Order 13224, as amended; Title 31, Parts 595, 596 and 597 of the U.S. Code of

Federal Regulations, as they exist from time to time; and any other law or Executive Order or regulation through which the U.S. Department of the Treasury has or may come to have sanction authority. If any representation made by Tenant pursuant to this Section shall become untrue Tenant shall within 10 days give written notice thereof to Landlord, which notice shall set forth in reasonable detail the reason(s) why such representation has become untrue and shall be accompanied by any relevant notices from, or correspondence with, the applicable governmental agency or agencies.

- 16. <u>Leaks</u>. To the extent Landlord has an obligation to perform a repair or to cause a repair to be performed in connection any leaks in the ceiling, windows or exterior walls of the Demised Premises, Landlord shall use commercially reasonable efforts to perform such repair or cause such repair to be performed within 24 hours after Tenant delivers notice of such leaks to Landlord. Tenant acknowledges that certain repairs may take longer due to scope, material availability and force majeure events.
- 17. <u>Fire Alarm Testing</u>. Landlord shall not test the Building fire alarms during Business Hours unless reasonably agreed to in advance by Tenant or as required by law, ordinance, municipal authority or any other governmental authority.
- 18. <u>Air Conditioning</u>. The provisions of Section 16.01 of the Lease relating to hours of HVAC operation are incorporated in this Amendment as if fully set forth herein. Sections 16.02(i)(ii) and (iii) of the Lease are hereby deleted and the provisions set forth on Exhibit D are inserted in place thereof.
- 19. No Other Changes. Except as expressly set forth in this Amendment, the Lease shall remain unmodified and in full force and effect, and the Lease as modified herein is ratified and confirmed. All references in the Lease to "this Lease" shall hereafter be deemed to refer to the Lease as amended by this Amendment.
- 20. <u>Miscellaneous</u>. This Amendment contains the entire agreement of the parties with respect to the subject matter hereof and all prior negotiations, understandings or agreements between the parties with respect to the subject matter hereof are merged herein. This Amendment may be executed in counterparts each of which shall be an original and all of which counterparts taken together shall constitute one and the same agreement.

[NO FURTHER TEXT ON THIS PAGE]

IN WITNESS WHEREOF, Landlord and Tenant have duly executed this Amendment as of the day and year first above written.

LANDLORD:

RXR 1330 OWNER LLC, a Delaware limited liability company

By: /s/ Richard J. Conniff

Name: Richard J. Conniff Title: Authorized Person

TENANT:

SILVERCREST ASSET MANAGEMENT GROUP LLC, a Delaware limited liability company

By: /s/ Richard R. Hough III

Name: Richard R. Hough III Title: President and CEO

Subsidiaries of Silvercrest Asset Management Group Inc.

Subsidiary	Organization and Jurisdiction
Silvercrest L.P.	Delaware Limited Partnership
Silvercrest Investors LLC	Delaware Limited Liability Company
Silvercrest Investors II LLC	Delaware Limited Liability Company
Silvercrest Investors III LLC	Delaware Limited Liability Company
Silvercrest Asset Management Group LLC	Delaware Limited Liability Company
Silvercrest Financial Services Inc.	New York Corporation
MW Commodity Advisors, LLC	Delaware Limited Liability Company

CONSENT OF DELOITTE & TOUCHE LLP

We consent to the incorporation by reference in Registration Statement No. 333-190342 on Form S-8 and Registration Statement No. 333-197047 on Form S-3 of our report dated March 10, 2016, relating to the consolidated financial statements of Silvercrest Asset Management Group Inc. and subsidiaries (the "Company"), which report expresses an unqualified opinion and includes an explanatory paragraph referring to the completion of the Company's initial public offering and reorganization, appearing in this Annual Report on Form 10-K of Silvercrest Asset Management Group Inc. and subsidiaries for the year ended December 31, 2015.

/s/ DELOITTE & TOUCHE LLP

New York, New York March 10, 2016

CERTIFICATION

I, Richard R. Hough III, certify that:

- 1. I have reviewed this report on Form 10-K of Silvercrest Asset Management Group Inc.;
- 2. Based on my knowledge, this report does not contain any untrue statement of a material fact or omit to state a material fact necessary to make the statements made, in light of the circumstances under which such statements were made, not misleading with respect to the period covered by this report;
- 3. Based on my knowledge, the consolidated financial statements, and other financial information included in this report, fairly present in all material respects the consolidated financial condition, results of operations and cash flows of the registrant as of, and for, the periods presented in this report;
- 4. The registrant's other certifying officer(s) and I are responsible for establishing and maintaining disclosure controls and procedures (as defined in Exchange Act Rule 13a-15(e) and 15d-15(e)) and internal control over financial reporting (as defined in Exchange Act Rule 13a-15(f) and 15d-15(f)) for the registrant and have:
 - (a) Designed such disclosure controls and procedures, or caused such disclosure controls and procedures to be designed under our supervision, to ensure that material information relating to the registrant, including its consolidated subsidiaries, is made known to us by others within those entities, particularly during the period in which this report is being prepared;
 - (b) Designed such internal control over financial reporting, or caused such internal control over financial reporting to be designed under our supervision, to provide reasonable assurance regarding the reliability of financial reporting and preparation of financial statements for external purposes in accordance with generally accepted accounting principles;
 - (c) Evaluated the effectiveness of the registrant's disclosure controls and procedures and presented in this report our conclusions about the effectiveness of the disclosure controls and procedures, as of the end of the period covered by this report based on such evaluation; and
 - (d) Disclosed in this report any change in the registrant's internal control over financial reporting that occurred during the registrant's most recent fiscal quarter (the registrant's fourth fiscal quarter in the case of an annual report) that has materially affected, or is reasonably likely to materially affect, the registrant's internal control over financial reporting; and
- 5. The registrant's other certifying officer(s) and I have disclosed, based on our most recent evaluation of internal control over financial reporting, to the registrant's auditors and the audit committee of the registrant's board of directors (or persons performing the equivalent functions):
 - (a) All significant deficiencies and material weaknesses in the design or operation of internal control over financial reporting which are reasonably likely to adversely affect the registrant's ability to record, process, summarize and report financial information; and
 - (b) Any fraud, whether or not material, that involves management or other employees who have a significant role in the registrant's internal control over financial reporting.

/s/ Richard R. Hough III

Richard R. Hough III

Chairman, Chief Executive Officer, President and Director (Principal Executive Officer)

CERTIFICATION

I, Scott A. Gerard, certify that:

- 1. I have reviewed this report on Form 10-K of Silvercrest Asset Management Group Inc.;
- 2. Based on my knowledge, this report does not contain any untrue statement of a material fact or omit to state a material fact necessary to make the statements made, in light of the circumstances under which such statements were made, not misleading with respect to the period covered by this report;
- 3. Based on my knowledge, the consolidated financial statements, and other financial information included in this report, fairly present in all material respects the consolidated financial condition, results of operations and cash flows of the registrant as of, and for, the periods presented in this report;
- 4. The registrant's other certifying officer(s) and I are responsible for establishing and maintaining disclosure controls and procedures (as defined in Exchange Act Rule 13a-15(e) and 15d-15(e)) and internal control over financial reporting (as defined in Exchange Act Rule 13a-15(f) and 15d-15(f)) for the registrant and have:
 - (a) Designed such disclosure controls and procedures, or caused such disclosure controls and procedures to be designed under our supervision, to ensure that material information relating to the registrant, including its consolidated subsidiaries, is made known to us by others within those entities, particularly during the period in which this report is being prepared;
 - (b) Designed such internal control over financial reporting, or caused such internal control over financial reporting to be designed under our supervision, to provide reasonable assurance regarding the reliability of financial reporting and preparation of financial statements for external purposes in accordance with generally accepted accounting principles;
 - (c) Evaluated the effectiveness of the registrant's disclosure controls and procedures and presented in this report our conclusions about the effectiveness of the disclosure controls and procedures, as of the end of the period covered by this report based on such evaluation; and
 - (d) Disclosed in this report any change in the registrant's internal control over financial reporting that occurred during the registrant's most recent fiscal quarter (the registrant's fourth fiscal quarter in the case of an annual report) that has materially affected, or is reasonably likely to materially affect, the registrant's internal control over financial reporting; and
- 5. The registrant's other certifying officer(s) and I have disclosed, based on our most recent evaluation of internal control over financial reporting, to the registrant's auditors and the audit committee of the registrant's board of directors (or persons performing the equivalent functions):
 - (a) All significant deficiencies and material weaknesses in the design or operation of internal control over financial reporting which are reasonably likely to adversely affect the registrant's ability to record, process, summarize and report financial information; and
 - (b) Any fraud, whether or not material, that involves management or other employees who have a significant role in the registrant's internal control over financial reporting.

/s/ Scott A. Gerard

Scott A. Gerard Chief Financial Officer (Principal Financial and Accounting Officer)

CERTIFICATION PURSUANT TO 18 U.S.C. SECTION 1350, AS ADOPTED PURSUANT TO SECTION 906 OF THE SARBANES-OXLEY ACT OF 2002

I, Richard R. Hough III, the Chairman, Chief Executive Officer, President and Director of Silvercrest Asset Management Group Inc. (the "Company"), hereby certify, pursuant to 18 U.S.C. Section 1350, as adopted pursuant to Section 906 of the Sarbanes-Oxley Act of 2002, that:

- · The Annual Report on Form 10-K of the Company for the period ended December 31, 2015 as filed with the Securities and Exchange Commission on the date hereof (the "Form 10-K"), fully complies with the requirements of Section 13(a) or 15(d) of the Securities Exchange Act of 1934, as amended; and
- The information contained in the Form 10-K fairly presents, in all material respects, the financial condition and results of operations of the Company.

/s/ Richard R. Hough III

Richard R. Hough III
Chairman, Chief Executive Officer, President and Director
(Principal Executive Officer)

CERTIFICATION PURSUANT TO 18 U.S.C. SECTION 1350, AS ADOPTED PURSUANT TO SECTION 906 OF THE SARBANES-OXLEY ACT OF 2002

I, Scott A. Gerard, the Chief Financial Officer of Silvercrest Asset Management Group Inc. (the "Company"), hereby certify, pursuant to 18 U.S.C. Section 1350, as adopted pursuant to Section 906 of the Sarbanes-Oxley Act of 2002, that:

- The Annual Report on Form 10-K of the Company for the period ended December 31, 2015 as filed with the Securities and Exchange Commission on the date hereof (the "Form 10-K"), fully complies with the requirements of Section 13(a) or 15(d) of the Securities Exchange Act of 1934, as amended; and
- The information contained in the Form 10-K fairly presents, in all material respects, the financial condition and results of operations of the Company.

/s/ Scott A. Gerard

Scott A. Gerard Chief Financial Officer (Principal Financial and Accounting Officer)